ISSN: 1043-3546


200W Merle Hay Centre • 6200 Aurora Avenue Des Moines • Iowa • U.S.A. • 50322 UNIVERSITY MICROFILMS INTERNATIONAL 300 NORTH ZEEB ROAD ANN ARBOR MI 93.12 MES

July • 1993

3 • No. 7 • Pages 377-440

48106 -

DAIRY, FOOD AND ENVIRONMENTAL



A Publication of the International Association of Milk, Food and Environmental Sanitarians, Inc.



"Good, clean milk is good for everybody."

PENZYME[®] is the sure, easy, fast and economical way to make sure there's no "maybes" in your milk before it goes in a holding tank. Or on the market.

PENZYME[®] offers an inexpensive screening alternative to the more complicated and time consuming requirements of other tests. And consistently detects residue levels of most commonly used mastitis antibiotics.

Phone us at 1-800-366-5288. We'll answer any questions you have and send you additional information. Answers that put leftover antibiotic residue concerns to rest.

PENZYME[®]

Antibiotic residue screening test for milk. Get a "yes" or "no" answer in 20 minutes.



812 Springdale Drive, Exton, PA 19341

Please circle No. 218 on your Reader Service Card See us at the 1993 IAMFES Annual Meeting, Booth #41



Are You Pouring Out Profit?

You're pouring out profit when you dump antibiotic contaminated milk into your bulk tank. And you're sacrificing profit when you keep a treated cow out of the milking herd one minute longer than necessary. So, put your milk to the test. With Delvotest P and SP, you can detect virtually

all antibiotic residues in milk before it ever hits the bulk tank. Delvotest is simple to use, and the best part is Delvotest can be conducted right there on your farm at your convenience. With an inexpensive Delvotest farm block heater and a few minutes of your time, the test will yield easily



interpreted and conclusive readings. And with the use of the automatic Delvotest timer, you can read the test results at your convenience, up to 12 hours from the start of the incubation period.

Delvotest saves you time and money, and assures you that the milk going into the bulk tank is anti-

biotic free.

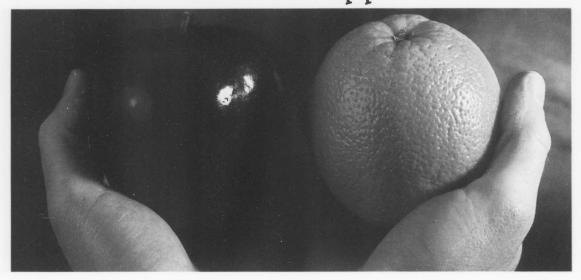
Ask about Delvotest P and SP, and stop letting antibiotics milk your profits.

For complete information, write to: Gist-brocades Food Ingredients, Inc. 2200 Renaissance Blvd. King of Prussia, PA 19406 1-800-662-4478

Please circle No. 105 on your Reader Service Card IAMFES Sustaining Member See us at the 1993 IAMFES Annual Meeting, Booth #25

See us at the 1993 IAMFES Annual Meeting, Booth #33

Keep This In Mind When Comparing Klenzade To Other Sanitation Suppliers.



There's just no comparison.

Klenzade has the products, technology and service to meet your dairy plant sanitation needs like no other supplier.

Product Technology

As part of the Ecolab family, Klenzade's resources include the most innovative research and development center in the industry. Over 200 scientists, chemists and technicians in product development and tech service have developed more than 250 patented products and systems...created with bottom-line customer benefits and designed to work more effectively while helping provide a safer environment.

Klenzade gives you what no one else in the industry can . . . the full in-house design, fabrication, installation and maintenance of your CIP system . . .single source solutions for CIP, cleaning and sanitizing.

Service Network

Klenzade provides the most extensive service network in the industry. From national and local account managers, dedicated account coordinators and quality management consultants to 24-hour customer service, order entry, technical hotline, Klenzade has the dedication and the resources to meet your needs.

Industry Innovations

Klenzade has pioneered many advances in the industry including the original CIP system technology. Recent innovations include the first sanitizing conveyor lubricant, the first peroxyacetic acid sanitizer, the first nationwide drum recycle service, the first solid drain sanitizer and the first solid detergent system.

With all these industry firsts, shouldn't Klenzade be your first choice?

For more information, call Klenzade at 1-800-328-3663, or write: Klenzade, Ecolab, Inc., Ecolab Center, St. Paul, MN 55102.

In Canada call 1-800-268-0465.

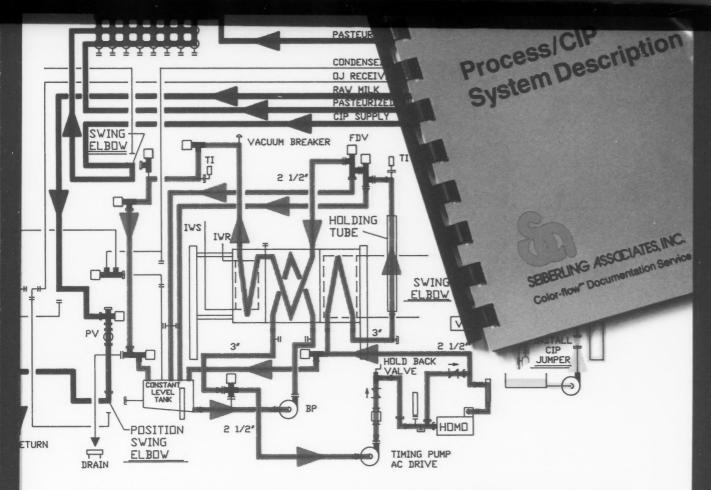
Klenzade. There Is No Comparison.



© Ecolab 1993

378 DAIRY, FOOD AND ENVIRONMENTAL SANITATION/JULY 1993

IAMFES Sustaining Member



Are you in compliance?

Now your plant can be in compliance with the 3-A drawing and documentation requirements by using Seiberling's easy-to-follow **Colorflow**^m Documentation Service.

The 3-A Accepted Practices For Permanently Installed Product and Solution Pipelines and Cleaning Systems states under **Layout and Engineering Requirements** that "prior to installation a drawing or equivalent plan shall be made available to the Regulatory Agency by the processor for each installation or subsequent addition or modification, showing each permanent circuit to be cleaned..." Are you in compliance?

In addition to the above requirement, an increasing number of states are requiring color coded drawings to insure complete understanding of process and CIP piping. The Colorflow program was designed to help processors comply with these regulations.

In an effort to assist processors with a variety of needs, Seiberling's Colorflow program comprises a range of documentation services:

• **Color coded drawings** will be produced from your existing drawings and documents. When future changes are needed, your drawings are on file and can be updated quickly and economically.

• On-site survey will be conducted when your documentation is inadequate, so that the Color-flow drawings will be as accurate as possible. Seiberling's engineers are knowledgeable professionals with hands-on experience that few can match in this industry. • Review piping for compliance and make recommendations for corrective action where needed. Various options may be presented taking into account specific needs.

If we can help your plant achieve compliance with our Color-flow Documentation Service, please call the office most convenient to you.

Seiberling Associates, Inc.

John Hyde 11415 Main Street Roscoe, IL 61073 (215) 622 7211

Dublin, OH

(614) 764-2817

43017

Western Office Frank Bazo 2105 Woodside Rd. Redwood City, CA 94062 (415) 363-0577 Roscoe, IL 61073 (815) 623-7311 **Eastern Office** John Miller 84 N. High St.

IAMFES Sustaining Member

IAMFES Sustaining Members

ABC Research, PO Box 1557, Gainesville, FL 32602; (904)372-0436

ABELL Pest Control, 246 Attwell Drive, Etobicoke, ON M9W 5B4; (416)675-6060

Accurate Metering Systems, Inc., 1651 Wilkening Court, Schaumburg, IL 60173; (708)882-0690

Alfa-Laval Agri, Inc., 11100 North Congress Avenue, Kansas City, MO 64153; (816)891-1565

AMPCO Pumps, Inc., 1745 S. 38th Street, Milwaukee, WI 53215; (414)645-3750

Analytical Luminescence Laboratory, Inc., 11760 E. Sorrento Valley Road, San Diego, CA 92121; (619)455-9283

Anderson Instrument Co., RD #1, Fultonville, NY 12072; (518)922-5315

Applied Microbiology Inc., 170 53rd Street, Brooklyn, NY 11232; (212)578-0851

APV Crepaco, 9525 W. Bryn Mawr Avenue, Rosemont, IL 60018; (708)678-4300

Babson Bros. Co., 1880 Country Farm Drive, Naperville, IL 60563; (708)369-8100

Becton Dickinson Microbiology Systems, PO Box 243, Cockeysville, MD 21030; (301)584-7188

Biolog, Inc., 3447 Investment Blvd., Suite 2, Hayward, CA 94545; (415)785-2585

bioMérieux Vitek, Inc., 595 Anglum Drive, Hazelwood, MO 63042-2395; (800)638-4835

Borden, Inc., 180 E. Broad Street, Columbus, OH 43215; (614)225-6139

Capitol Vials Corp., PO Box 446, Fultonville, NY 12072; (518)853-3377

Charm Sciences Inc., 36 Franklin Street, Malden, MA 02148; (617)322-1523

Chem-Bio Labs, 5723 W. Fullerton, Chicago, IL 60639; (813)923-8613

Cherry-Burrell Corp., 2400 6th Street, SW, Cedar Rapids, IA 52406; (319)399-3236

Commercial Testing Lab., Inc., PO Box 526, Colfax, WI 54730; (800)962-5227

Custom Control Products, Inc., 1300 N. Memorial Drive, Racine, WI 53404; (414)637-9225

Dairy Quality Control Inst., 5205 Quincy Street, St. Paul, MN 55112-1400; (612)785-0484

Dairymen, Inc., 10140 Linn Station Road, Louisville, KY 40223; (502)426-6455

Darlgold, Inc., 635 Elliott Avenue, W., Seattle, WA 98119; (206)284-6771

DBK, Incorporated, 517 S. Romona, #208, Corona, CA 91719; (714)279-5883

Dean Foods, 1126 Kilburn Avenue, Rockford, IL 61101; (815)962-0647

Difco Laboratories, PO Box 331058, Detroit, MI 48232; (313)462-8478

Diversey Corp., 12025 Tech Center Drive, Livonia, MI 48150-2122; (313)458-5000 EG &G Berthold, 472 Amherst Street, Nashua, NH 03063; (603)889-3309

Eastern Crown, Inc., PO Box 216, Vernon, NY 13476; (315)829-3505

Educational Testing Services, P. O. Box 6515, Princeton, NJ 08541-6515

F & H Food Equipment Co., PO Box 398595, Springfield, MO 65808; (417)881-6114

FRM Chem, Inc., PO Box 207, Washington, MO 63090; (314)583-4360

Alex C. Fergusson, Inc., Spring Mill Drive, Frazer, PA 19355; (215)647-3300

Foss Food Technology Corporation, 10355 W. 70th Street, Eden Prairie, MN 55344; (612)941-8870

H.B. Fuller Co., 3900 Jackson Street, NE, Minneapolis, MN 55421; (612)781-8071

Gardex Chemicals, Ltd, 246 Attwell Drive, Etobicoke, ON M9W 5B4; (416)675-6727

GENE-TRAK Systems, 31 New York Avenue, Framingham, MA 01701; (508)872-3113

General Mills Restaurants, Inc., P. O. Box 593330, Orlando, FL 32859; (407)850-5330

Gist-brocades Food Ingredients, Inc., 2200 Renaissance Boulevard, King of Prussia, PA 19406; (800)662-4478

IBA Inc., 27 Providence Road, Millbury, MA 01527; (508)865-6911

IDEXX Laboratories, Inc., One Idexx Drive, Westbrook, ME 04092; (207)856-0474

International Dairy Foods Association, 888 16th Street, NW, Washington, DC 20006; (202)296-4250

KENAG/KENVET, 7th & Orange Street, Ashland, OH 44805; (800)338-7953

Klenzade Division, Ecolab Inc., Ecolab Center North, St. Paul, MN 55102; (612)293-2233

Kraft, Inc., 2211 Sanders Road, Northbrook, IL 60062; (708)498-8081

Land O'Lakes Inc., PO Box 116, Minneapolis, MN 55440-0116; (612)481-2870

Maryland & Virginia Milk Prod. Assn., Inc., 1985 Isaac Newton Square, Reston, VA 22090; (703)742-6800

Meritech, Inc., 8250 S. Akron Street, Englewood, CO 80112; (303)790-4670

Metz Sales, Inc., 522 W. First Street, Williamsburg, PA 16693; (814)832-2907

Michelson Labs Inc., 6280 Chalet Drive, Commerce, CA 90040; (213)928-0553

Micro Diagnostics, Inc., 421 Irmen, Addison, IL 60101; (800)634-7656

Mid America Dairymen, Inc., 3253 E. Chestnut Expressway, Springfield, MO 65802-2584; (417)865-7100

Minnesota Valley Testing Laboratories, PO Box 249, New Ulm, MN 56073-0249; (507)354-8317

Nasco International, 901 Janesville Avenue, Fort Atkinson, WI 53538; (414)563-2446 National Mastitis Council, 1840 Wilson Boulevard, Suite 400, Arlington, VA 22201; (703)243-8268

Nelson-Jameson, Inc., 2400 E. Fifth Street, PO Box 647, Marshfield, WI 54449-0647; (715)387-1151

NESTLE USA Inc., 800 N. Brand Blvd., Glendale, CA 91203; (818)549-6159

Northland Food Lab., 2415 Western Avenue, PO Box 160, Manitowoc, WI 54221-0160; (414)682-7998

Norton Company Transflow Tubing, PO Box 3660, Akron, OH 44309-3660; (216)798-9240

Organon Teknika, 100 Akzo Avenue, Durham, NC 27704; (919)620-2000

Pall Ultrafine Corp., 2200 Northern Boulevard, East Hills, NY 11548; (516)484-5400

Penn State Creamery, 12 Borland Laboratory, University Creamery, University Park, PA 16802; (814)865-7535

Rio Linda Chemical Co., Inc., 410 N. 10th Street, Sacramento, CA 95814; (916)443-4939

Ross Laboratories, 625 Cleveland Avenue, Columbus, OH 43216; (614)227-3333

Seiberling Associates, Inc., 11415 Main Street, Roscoe, IL 61073; (815)623-7311

Silliker Laboratories Group, Inc., 900 Maple Drive, Homewood, IL 60430; (708)957-7878

SmlthKline Beecham Animal Health, 812 Springdale Drive, Exton, PA 19341; (800)877-6250, ext. 3756

Sparta Brush Co. Inc., PO Box 317, Sparta, WI 54656; (608)269-2151

The Stearns Tech Textile Co., 100 Williams Street, Cincinnati, OH 45215; (513)948-5292

Tekmar Co., PO Box 371856, Cincinnati, OH 45222-1856; (513)761-0633

3M/Medical-Surgical Div., 3M Center, St. Paul, MN 55144-1000; (612)736-9593

Troy Biologicals, Inc., 1238 Rankin, Troy, MI 48083; (313)585-9720

Unipath Co., Oxoid Div., P.O. Box 691, Ogdensburg, NY 13669; (800)567-8378

Vlatran Corporation, 300 Industrial Drive, Grand Island, NY 14072; (716)773-1700

VICAM, 313 Pleasant Street, Watertown, MA 02172 (617)926-7045

Walker Stainless Equipment Co., 618 State Street, New Lisbon, WI 53950; (608)562-3151

Webb Technical Group, Inc., 4320 Delta Lake Drive, Raleigh, NC 27612; (919)787-9171

West Agro Inc., 11100 N. Congress Avenue, Kansas City, MO 64153; (816)891-1558

Westreco Inc., 140 Boardman Road, New Milford, CT 06776; (203)355-0911

World Dryer Corp., 5700 McDermott Dr., Berkeley, IL 60163; (708)449-6950

Mike Yurosek & Son, Inc., 6900 Mountain View Road, Lamont, CA 93241; (805)845-3764

380 DAIRY, FOOD AND ENVIRONMENTAL SANITATION/JULY 1993

No. 7

JULY 1993

Dairy, Food and Environmental Sanitation CONTENTS

Articles:

Health Inspections	Then	and	Now	
Rex T. Sherry				

The Use of Rapid Methods Richard F. Stier and Michael M. Blumenthal

Irradiation of Meat and Meat Products

Tomasz Radomyski, Elsa A. Murano and Dennis G. Olson

David E. Kaplan

IAMFES Secretary Winner: International Conference to Explore Mexican Frozen Food Market; New Book Investigates Capillary Gas Chromatography in Food Control and Research *** and much more***

- Updates412
- Federal Register 414

HAZCON-Based Total

Association News:

Sustaining Members
From the President
On My Mind
Affiliate News
Affiliate Officers
Synopsis of Papers for the
80th Annual Meeting
1993 IAMFES Annual Meeting Exhibitors 432
New IAMFES Members
Food and Environmental
Hazards to Health
Industry Products
Business Exchange 435
"Classifieds"
Coming Events 437
Coming Events 457
Advertising Index438
IAMFES Membership
Application439
Application439
IAMFES Booklet Form440
Ann FO DOOKIELI OLIII

ABOUT THE COVER ... Stone Mountain, Atlanta, Georgia. Photo courtesy of the Atlanta Convention and Visitors Bureau, Atlanta, Georgia.

The publishers do not warrant, either expressly or by implication, the factual accuracy of the articles or descriptions herein nor do they so warrant any views or opinions offered by the authors of said articles and descriptions.

Dairy, Food and Environmental Sanita-tion (ISSN-1043-3546) is published monthly beginning with the January number by the Intarnational Association of Milk, Food and Environmental Sanitarians, Inc. executive offices at 200W Merle Hay Centre, 6200 Aurora Avenue, Des Moines, IA 50322-2838 USA. Each volume comprises 12 numbers. Printed by Heuss Printing, Inc. 911 N. Second Street, Ames, IA 50010 USA. Second Class Postage paid at Des Moines, IA 50318 and edditional entry offices.

Postmaster: Send address changes to Dairy, Food and Environmental Sanita-tion, 200W Maria Hay Cantra, 6200 Aurore Avenue, Des Moines, la 5022-2838 USA. Manuscripta: Correspondence regarding manuscripts and other reading materials should be addressed to Margarat Marble, 200W Maria Hay Centre, 6200 Aurora Ave., Des Moines, IA 50322. 515-276-3344. "Instructions to Contributors" can be ob-

tained from tha editor Tained from the eolitor. Orders for Reprints: All orders should be sentto DAIRY, FOOD AND ENVIRONMEN-TAL SANITATION, IAMFES, Inc., 200W Merts Hay Centre, 6200 Aurora Ave., Des

Moines, IA 50322. Note: Single copies of reprints ara not available from this address; eddress reprint requests to principal euthor. Buelness Matters: Correspondence re-garding bueiness matters should be ad-dressed to Stavan K. Halstaed, IAMFES, 0008/Mede May Conter, S200 Auron Ars. 200W Merle Hay Centra, 6200 Aurora Ave.,

200W Mene hay centra, 6200 Aurora Ave., Des Moines IA 50322. Subscription Rates: \$100.00 per year. Single copies \$10.00 each. No cancella-tions eccepted. U.S. FUNDS ONLY. tions accepted. U.S. FUNDS ONLY. Sustaining Membership: A sustaining membership in IAMFES is available to com-panies at a rata of \$450 per year, which includes \$100 credit toward an ad in the "annual meeting issue" of the Journal, the

July issue. For more information, contact

July issue. For more information, contact IAMFES, 200W Merle Hay Centre, 8200 Aurora Ava., Des Moines, IA 50322, 515-276-3344. Membership Dues: Mambership in the Association is available to individuals only. Direct dues are \$50 per year end include s subscription to Dairy, Food and Environ-mental Sanitation. Direct dues and the Journal of Food Protection are \$80.00. Affiliate and International Kembership in-clude both journals for \$80, plus affiliate dues. Student membership is \$25.00 per

year, with verification of student status, and includes Dairy, Food and Environmental Sanitation or Journal of Food Protection. No cancellations accepted. Claima: Notice of leilure to rece ve copies

must be reported within 30 days domestic, 90 days foreign. All correspondence regarding changes of eddress and dues must be sent to IAMFES, Inc., 200W Marle Hay Centre, 6200 Aurora Ave., Des Moines, IA 50322, 515-276-3344.

30322, 515-276-3344. Postage: Canada and foraign add \$15 PER journal subscription. U.S. FUNDS ONLY-ON U.S. BANK. Single copies add \$7.00.

IAMFES EXECUTIVE BDARD

President, Michael P. Doyle, Dept. of Food Science, GA Exper. Station, University of Georgia, Griffin, GA 30223; 404-228-7284. dent-Elect, Harold Bengsch, Spring-Pres field/Greena Co. Haalth Dapt., 921 W Turnar, Springfield, MO 65803, 417-864-1657.

Vice-President, C. Dee Clingman, Genera Mills Restaurants, 5313 Foxshire Court, Or Iando, FL 32819; (407)850-5330.

Secretary, F. Ann Draughon, University of Tannessee, PO Box 1071, Knoxville, TN Tannessee, PO Box 10/7, Knoxville, TN 37901-1071, 615-974-7147. Past President, Damien A. Gabis, Silliker Laboratories Group, Inc., 900 Maple Drive, Homewood, IL 60430, 708-957-7878. Homewood, IL 2043, 703-957 7878. Affiliste Council Chairperson, Ruth G. Fuqua, Flav-o-rich, Inc., 1055 Shadow Lane, Mt. Juliet, TN 37122, 502-426-8455. Executive Mgr., Steven K. Halstead, CAE, 200W Merie Hay Centre, 6200 Aurora Ave., Des Moines, IA 50322, 515-276-3344.

EDITORS STEVEN K. HALSTEAD, Managing Editor, 200W Merle Hay Centre, 6200 Aurora Ave., Des Moines, IA 50322, 515-276-3344. MARGARET THORNTON MARBLE, Associata Editor, 200W Merle Hay Centre, 6200 Aurora Ave., Des Moines, IA 50322, 515-

276-3344 HENRY ATHERTON, Technical Editor, 8 E. Terrace, S. Burlington, VT 05403

EDITORIAL BOARD

K. ANDERSON Ames, IA H.V. ATHERTON Burlington, VT

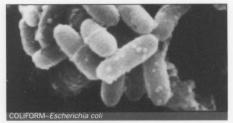
S. BARNARD Ur	iversity Park PA
H. BENGSH	
F. BODYFELT	
J. BRUHN	
J. BURKETT	
W. CLARK	
W.W. COLEMAN	St. Paul, MN
O.D. COOK	
N. COX	Athens, GA
F. FELDSTEIN	Laurel, MD
R. FUQUA	Mt. Juliet, TN
T. GILMORE	Rockville, MD
P. HARTMAN	Ames, IA
C. HINZ	Le Roy, WI
D. JOLLEY	Bradenton, FL
W. LAGRANGE	Ames, IA
J. LITTLEFIELD	
P. MARTIN	Warrenville, IL
J. MIRANDA	Cerritos, CA
D. NEWSLOW	Plymouth, FL
D. PEPER	Sioux City, IA
M. PULLEN Whit	te Bear Lake, MN
J. REEDER	Reston, VA
R. SANDERS	Washington, DC
P.C. VASAVADA	River Falls, WI
E.O. WRIGHT	Bella Vista, AR

DAIRY, FOOD AND ENVIRONMENTAL SANITATION/JULY 1993 381

QMI helps you identify the source of product contamination









AND helps you avoid it!

With its patented QMI Aseptic Sampling System and Aseptic Transfer System, QMI is a fast, sure and easy solution for the threat of contamination. More importantly, QMI goes a long way to help avoid an even bigger threat—the threat of product recall due to spoiled or unsafe products.

 Using the QMI Aseptic Sampling System, you can effectively document micro-





biological process control, which is critical to an effective HACCP system.

• Using the QMI Aseptic Transfer System, you can avoid contamination during inoculation.

Don't take chances. Take action against contamination. Get all the facts on our aseptic sampling and transfer systems now.

FOOD AND DAIRY QUALITY MANAGEMENT, INC.

245 E. Sixth Street • St. Paul, MN 55101 Phone: (612) 228-0474 • FAX (612) 291-9179

Photographs of bacteria supplied by Dr. Edmund Zottola of the University of Minnesota, St. Paul, MN.

Thoughts From the President ...



By Michael P. Doyle IAMFES President

Food Safety in the 21st Century

Food safety has in the 1990's come to the forefront among consumer concerns. Although today's food supply in the United States is among the safest in the world, recent outbreaks of *Escherichia coli* O157:H7 and a continuing increase in cases of salmonellosis indicate that problems exist. Pathogens have long been recognized as being associated with foods of animal origin, and thorough cooking combined with short holding times were used for many years to avoid illness. However, many of today's consumers have increased expectations about the safety of such foods. They do not know that foods derived from animals frequently are contaminated with pathogens or they incorrectly believe that the federal inspection program assures the safety of these foods. With this misunderstanding, consumers and foodhandlers abuse foods by undercooking, cross contaminating raw and cooked foods, and holding foods at inappropriate temperatures for extended periods of time. Some consumers even eat raw meat, poultry, and seafood, and drink raw or slightly heated milk.

A growing segment of the population that is highly susceptible to foodborne pathogens and that develop more severe illnesses than normal populations further complicates the challenge of providing safe food. Estimates indicate that by the year 2020 about 25% of the U.S. population will be 65 years of age or older. Increasing numbers of AIDS and transplant patients, individuals surviving longer with chronic illnesses such as cancer or cirrhosis, and the use of drugs and steroids result in immunocompromised populations that are predisposed to severe infections caused by foodborne pathogens. In addition, immunosuppressed populations are also susceptible to microorganisms in foods that are not usually harmful to normal, healthy individuals. These nuances further complicate the challenges of the food industry in providing products considered to be safe by consumers.

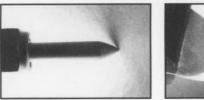
The food industry will enter the 21st century facing challenges that it has never faced before. It is confronted with an increasing population of consumers highly susceptible to foodborne pathogens as well as consumers wanting to eat raw or undercooked foods of animal origin, or who carelessly abuse such foods before consumption. There is clearly a need for innovative approaches to consumer education, to developing novel means of killing microbes in foods, and to reducing the carriage and prevalence of pathogens in and on animals used for food.

You can look to IAMFES in the 21st century to provide the forum to address these difficult issues.

IAMFES Sustaining Member

Piease circle No. 108 on your Reader Service Card

THE MORE YOU TRY TO



POKE IT



RIP IT



STRETCH

THE MORE YOU APPRECIATE IT

D-577 The Ultimate

The Ultimate Pipeline Filter.

100 Socks - 21/4" x 24

Break Proof® Milk Filters

There's one product that has an unbroken record of success in the dairy industry–KenAg Break Proof Milk Filters. They've earned a reputation for consistently delivering better milk quality in less time. More producers count on KenAg than any other brand, and here's why....

Milking Technology for all its Worth.

Special nonwoven materials produce a filter that combines high strength and optimal permeability. A patented resin-bonded fabric provides unsurpassed sock burst strength that can withstand the toughest use, yet it still provides maximum sediment retention, high flow rates and quick wet out...all the features you need to keep your milking system operating at its highest efficiency.

Earning our Stripes

Every seam on KenAg Milk Filters has an orange quality control stripe. A continuous, unbroken stripe that tells you the seam is bonded properly, your reassurance that you have a quality filter that can take the punishment. And all filters and their components meet or exceed FDA regulations and codes...right down to the thread.

If you haven't already, give yourself a break...with Break Proof Milk Filters from KenAg. Ask your dealer about them today.



A Focus on the Fundamentals 7th & Orange Streets, Ashland, OH 44805

IAMFES Members

INVITE A COLLEAGUE TO JOIN THE ASSOCIATION

You, as a member of IAMFES, can contribute to the success of the Association and the professional advancement of your colleagues by inviting them to become a part of IAMFES. On your behalf, we would be happy to send a colleague a membership kit, including complimentary copies of *Dairy, Food and Environmental Sanitation* and the *Journal of Food Protection* and an Invitation to join IAMFES. It's easy, just fill in the following information and return this card to IAMFES. (Please Print)

 Name:
 Company:

 Address:
 City:

 State/Prov.:
 Zip:

Your Name:

Your Phone:

Procedures to Implement the HAZARD ANALYSIS at CRITICAL CONTROL POINT System (HACCP) Manual

This manual, the latest in a series of procedural manuals developed by the **IAMFES Committee** on Communicable Diseases Affecting Man, provides vital information, including, how to:

• Implement the HACCP System • Analyze Hazards and Assess Risks • Determine Critical Control Points • Monitor Critical Control Points • Collect Samples • Test Samples for Pathogens • Evaluate Processing Systems for Hazards • Diagram Processing Systems **TO ORDER:** Complete this card, place in envelope, and return it, with Check or Money Order, to IAMFES. MANUAL PRICES:

IAMPES Member: \$5.00	(US) each	Non-Member: \$7.50 (US)) each
SHIPPING CHARGES:	BE SURE TO ENCLOSE \$1.50 FOR FURST MANU	AL AND \$0.75 FOR EACH ADDITIONAL	MANUAL

Please send ______ HACCP Manuals To:

Amount Enclosed \$_____

STREET ADDRESS

SIGNATURE

NAME		

CARD#

CITYSTATE/ZIP OR Charge To: VISA MASTERCARD AMERICAN EXPRESS (PLEASE CIRCLE ONE)

EXP. DATE

COMPANY

NOW AVAILABLE Procedures to Implement the Hazard Analysis at Critical Control Point System (HACCP) Manual

To Expedite Your Order, Use a Credit Card, Complete this form, and FAX to IAMFES at: 515-276-8655 ORDER NOW!!!

MINIMUM CREDIT CARD CHARGE: \$ 25.00

Place Stamp Here

IAMFES

200W Merle Hay Centre 6200 Aurora Ave. Des Moines, Iowa 50322

DFES 7/93

DFES

7/93

WHEN ORDERING, PLEASE PLACE THIS CARD IN AN ENVELOPE, WITH YOUR PAYMENT. RETURN TO: IAMFES, INC. 200W MERLE HAY CENTRE 6200 AURORA AVE. DES MOINES, IA 50322 USA OR FAX TO 515-276-8655

For More Information, Call 800-369-6337 (U.S.) or 800-284-6336 (Canada)

On My Mind . . .

By Steven K. Halstead, CAE IAMFES Executive Manager



... is our volunteer officers

As I have said many times in the past, volunteers are the life blood of any professional association. It is impossible to thank these individuals enough for the time, talents and just plain hard work that they contribute on our behalf.

I konestly don't know what would happen if no one wanted to be an IAMFES officer. In the four years I have been your Executive Manager, that hasn't been a problem. Each year we have been blessed with two outstanding candidates. The sad thing is that one of them has to lose.

IAMFES is now in the stage of its professional development where it is asking its officers to begin giving even before they take office. These pre-inauguration sacrifices come in the form of an expectation that the new officer will attend the meetings of the Executive Board (as a non-voting observer) in the time between being elected and actually taking office.

Over the past two years, we have been conducting a very intense "New Officer Orientation" shortly after the elections. Charlie Price, incoming Affiliate Council Chairperson and Michael Brodsky, incoming Secretary will be giving up a Friday and Saturday at the end of June to come to Des Moines for this program.

The goal of this orientation is to help the new officers become effective Board members in the shortest time possible. They will start the session by meeting the staff and will have the opportunity to spend some time with each staff person to learn what they do for IAMFES. Additionally, David Tharp, CPA, our Financial Manager, will spend time with them explaining our financial statements and our financial situation.

David Brown, Esq., our legal council, will also spend time with the new officers explaining the legal obligations involved in being a Board member of a not-for-profit organization. Mr. Brown will also cover corporate law as it pertains to associations and their Boards of Directors.

Most of Saturday will be spent in "skull sessions" in which we will review everything from the Policy and Procedures manual to Minutes of past Board Meetings; from the Constitution and Bylaws to the workings of our Committees, Task Forces and Professional Development Groups; from budget building to membership services; from annual meeting site selection to affiliate relations.

A very important part of this orientation is to establish the mindset of the roles of the volunteer versus that of the paid staff. It sounds easy enough to say "that the volunteers set the policy and the paid staff carry them out," but that mind set is not easy. Neither the Board member nor the association profits if either party loses sight of this distinction.


For our part, we are here to help the officer succeed. We want them to know that and to hold us accountable for that kind of behavior

We expect a great deal of our officers. The line officers are making a five year commitment. A commitment of time, talent and work. Lots of it. We couldn't exist without that commitment.

Thank you to all our officers; past, present and future.

IAMFES Sustaining Member

Please circle No. 119 on your Reader Service Card



386 DAIRY, FOOD AND ENVIRONMENTAL SANITATION/JULY 1993

Dairy, Food and Environmental Sanitation, Vol. 13, No. 7, Pages 387-388 (July 1993) Copyright©, IAMFES, 200W Merle Hay Centre, 6200 Aurora Ave., Des Moines, IA 50322

Health Inspections Then and Now

Rex T. Sherry, Chief, Training Branch, Division of Food and Drugs, Texas Department of Health, 1100 W. 49th Street, Austin, TX 78756

In the year 1836, when Texas was still a Republic, a law was enacted that stated in part, "food - the selling of flesh of animals not slaughtered, or slaughtered when diseased; or any broker, brewer, or distiller selling unwholesome food or drink shall be fined such sum adjudged by the court, and for the second offense, shall be fined and given 29 lashes on the bare back."

In the ensuing years, Texas mellowed somewhat and in 1883, the Texas Legislature enacted a statute that prohibited the manufacture and sale of adulterated foods and drugs. The State Health Officer was charged with enforcement of the Act and provided a budget of \$2000.00. Government frugality interceded and the next appropriation was not until 1907. At that time, the Legislature enacted a Pure Food and Drug Act, patterned after the 1906 Federal Food and Drug Act, and a new agency was thus created to enforce the pure food laws. It was called the Dairy and Food Commission, with offices at the College of Industrial Arts in Denton, Texas.

In these early years, health fraud and medical quackery, such as "snake oil peddlers," consumed an enormous amount of time and resources. It seemed that every pitch man and con artist was out to sell the consumer a potion that would cure ailments such as cancer, impotence, fatigue, absent mindedness, dropsy, scurvy, obesity and baldness. To add to this dilemma, a continuous flow of sales pitches were made over the airwaves from powerful radio stations located along the Texas/Mexico border. Their 100,000 watt signals would reach into the northern hemisphere where homebound "shut-ins" were waiting by their radios for miracle cures. These radio listeners would respond by mail ordering all sorts of elixirs and tonics which guaranteed to cure all ills and restore health and happiness. During this tonic and hoodwinking era, a Dr. Brinkley from Del Rio, Texas was noted for his aphrodisiac potion made from goat glands.

In these early days, the processed food industry had its share of shenanigans perpetrated upon the consumer. As late as the 1940's, horse meat was substituted for ground beef, corn syrup blended with honey, oleomargarine passed off as butter, and blended syrup was sold as the pure thing. There were many other "short-cuts" to turn a quick profit. Granted, these scurrilous escapades did not make anyone sick . . . just lighter in the pocketbook.

A notable milestone was reached in 1961, when the Texas Legislature enacted the uniform Texas Food, Drug, and Cosmetic Act. This statute was conceived, drafted and promulgated by a cadre of State and Federal regulatory officials performing within the tenets of a professional organization known as the Association of Food and Drug Officials (of the United States). This organization, known today as AFDO, was founded in 1906 by Dr. Harvey W. Wiley, a food chemist with the U.S. Food and Drug Administration. To honor his distinguished career, the Harvey W. Wiley award is granted each year to a deserving food and drug official in the nation at their annual meeting. The 1993 annual conference is to be held in San Antonio during June 19-23.

To keep pace with an evolving technology in food and drug safety and efficacy, extensive amendments were made to the Texas Food, Drug, and Cosmetic Act by the Texas Legislature in 1985. These amendments were designed to promote conformance with the Federal Act and the Code of Federal Regulations. The most recent revision to the Texas Act was enacted by the 71st Legislature in 1989, when it was recodified to become Chapter 431 in the Health and Safety Code.

During the early 1960s to the late 1980s, the Division of Food and Drugs, Texas Department of Health (TDH), was staffed with only 15 field personnel. This small staff managed to inspect firms such as bakeries, beverage plants, candy plants, salvage operations, drug warehouses, drug manufacturers, methadone clinics, and retail food stores. After regular working hours, the staff would often times respond to emergencies such as truck wrecks, train wrecks, hurricanes, tornados and food-borne illness investigations.

Formal retail food inspection programs actually had origins with the promulgation of the June 1940 edition of the Ordinance and Code Regulating Eating and Drinking Establishments enacted by the U.S. Public Health Service. This code was adopted by many cities in Texas and used as a reference by the State Health Department. It had a nonweighted inspection form consisting of 17 items.

The 1940 Code endured until 1962, when the U.S. Department of Health, Education and Welfare (DHEW), Public Health Service produced a second Food Service Sanitation Manual. The accompanying inspection report had 118 weighted items totaling 298 points. On the exit interview, a demerit score was issued to the establishment. A demerit score of 20 or less meant the restaurant was substantially in compliance while a demerit score of 40 or over meant permit revocation.

Needless to say, this "numerical nightmare" was not well accepted by TDH and local jurisdictions. They felt if they couldn't understand it, how in the world could the industry understand it? The most widely accepted food code produced by DHEW, U.S. Public Health Service, Food and Drug Administration, was the 1976 Food Service Sanitation Manual. It has an accompanying inspection report consisting of 44 weighted items totaling 100 points. A positive grade is issued to the establishment. A grade of 70 to 100 is generally acceptable, providing imminent health hazards are absent. A grade of below 60 means serious trouble and immediate attention by all parties.

As of this writing, a fourth retail food code is being drafted by a select group of FDA food specialists in Washington D.C. Reportedly, it is to be completed by March 1993 and ready for publication in the Federal Register shortly thereafter. From all indicators, the inspection report will not be weighted and holding/cooking temperatures will be revised. The new code will also be accompanied by a "state of the art" software program.

To address all aspects of the State's Food and Drug regulatory responsibilities, today's work force has more than tripled in size since 1960. Additional regulatory activities have been included such as tanning salons, medical devices, health foods, drug diversion and health fraud.

In the post WW II era, when a "health inspector" was hired, the job requirements were that they be warm and walking with an ability to count. The counting part was necessary since rodents leave calling cards and thermometers have numbers. A routine field assignment consisted of traveling by Greyhound bus for six weeks in West Texas inspecting greasy spoon restaurants in non descript dusty towns. In those days, health inspectors were as tough as pig snouts, by necessity!

Nowadays, when food and drug investigators travel, it is by airline or rental car. They have an arsenal of equipment including notebook computers, ink jet printers, data logger thermometers, pH meters, and camcorders. Their skills include proficiency in software programs such as Quattro Pro, Harvard Graphics, Wordperfect, and Fox Pro. Many have masters degrees in the Environmental Sciences.

The Division of Food and Drugs presently consists of seven Branches with a total staff of 120. The organizational Branches are Foods, Drugs, Compliance, Devices, Training, Accreditation, and Licensure.

It was realized early on by TDH administrative staff that training of field personnel was vital to a successful regulatory program. One primary objective for thorough training is to strive for uniformity within the inspectional ranks. With uniformity comes an appreciation and respect from the regulated industry that the agency is at least trying to establish a "level playing field."

To further promote uniformity of training standards, TDH has developed statistically valid examinations designed to measure the knowledge and skills of food service managers. Classroom training for food service managers is sponsored by community colleges, local health departments, and private industry groups. These programs are accredited by TDH in accordance with State statutes.

Most everyone is familiar with the old adage, "necessity is the mother of invention." That being a given, necessity for accuracy and cost containment factors contributed to the development of a restandardization examination to measure the knowledge and skills of a journeyman food service training officer. This examination tracks the 44 item food service inspection report and consists of 145 multiple choice questions relating to the FDA Food Service Sanitation Manual and the State Rules on Food Service Sanitation. This statistically valid examination utilizes a 70% passing score and pinpoints the strengths and weaknesses of a training officer in the six basic areas of the food codes. These six testing subscales relate to (1) food care; (2) personnel; (3) equipment and utensils; (4) cleaning, sanitization, and storage of equipment and utensils; (5) sanitary facilities and controls; and (6) construction and maintenance of physical facilities. This examination was developed in conjunction with the Southwest Region of the Food and Drug Administration. A video training tape was previously produced by TDH and FDA to compliment this examination.

The most current food safety trend that is sweeping the country is the implementation of the Hazardous Analysis and Critical Control Point (HACCP) concept into retail food protection. This concept was developed by the Pillsbury Company over 20 years ago under a contract with the National Aeronautics and Space Administration during the early space program. It was introduced to the regulatory community in Denver, Colorado, in 1971 at the very first Conference on Food Protection.

A Critical Control Point is an operation or step in an operation where a preventive or control measure can be exercised that will eliminate, prevent, or minimize a hazard that has occurred prior to this point. A hazard consists of physical, chemical or microbiological contamination of a food item within the preparatory chain.

On a national scale, the Food and Drug Administration (FDA) collaborated with the National Marine Fisheries Service (NMFS) and the Food Marketing Institute (FMI) to implement a seafood HACCP program in 14 national food chains. Training for the industry and regulatory representatives was hosted by TDH in the Dallas/Fort Worth area in September/October 1991.

In January 1993, FDA and NMFS collaborated with the National Restaurant Association (NRA) to incorporate a seafood HACCP program into several national restaurant chains. Again, Texas was the host State with training in the DFW area.

While HACCP is an excellent approach to food safety, it is by no means a panacea to public health. For example, the seafood industry is plagued with many naturally occurring toxic contaminants in fish that HACCP cannot touch. In other words, unavoidable things happen to the product before it reaches the retailer. A classic example is the Jack in the Box problem with *E. coli* in hamburger meat that made some 300 people sick in Washington State.

The TDH position on the HACCP concept in food safety is to apply it as an integral part of the everyday inspection process. To incorporate a successful HACCP program, there must be a joint effort. Essentially, HACCP must be "regulatory introduced" and "industry driven."

IAMFES Sustaining Member See us at the 1993 IAMFES Annual Meeting, Booth #55

If you need accurate metering, call 708-882-0690

We can talk about...

(

0

:1441

DIESSEL

0

IZM

...Our full family of flowmeters that measure liquids with unbeaten accuracy.

...Our batching or continuous in-line blending systems which eliminates the need for storage tanks and can be designed to measure products volumetrically or by weight.

...Our nationwide distributor service people who are AMS factory trained to respond knowledgeably to your needs.

...Our inside sales personnel who have over 30 years combined experience in metering.

...Our on-the-shelf meters that can be shipped the same day.

...Our commitment to being your single source supplier.



accurate metering systems,inc.

1651 Wilkening Road, Schaumburg, IL 60173 708-882-0690 Fax: 708-882-2695

Please circle No. 130 on your Reader Service Card

Please circle No. 230 on your Reader Service Card

Applied Research Institute


- Rutgers Pasteurization Test-Kits
- Scharer Phosphatase Test-Kits
- Compari Light Viewing-Kits
- Slide Drying-Kits
- Milk Smear Slides
- Milk Smear Stains
- 0.01 ml Syringes
- Phos-Phax Tablets
- Indo-Phax Tablets
- Buf-Fax Tablets

141 Lewis Street Perth Amboy, New Jersey 08861-4635

Phone (908)442-1888 Fax (908)442-1688

INDUSTRIAL ECONOMY - through Research

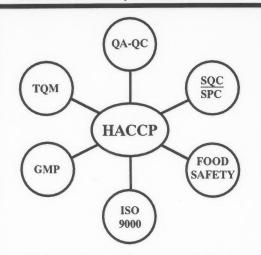
Piease circie No. 200 on your Reader Service Card



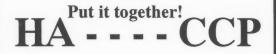
- Allows removal of sample substance from inside of the chambers during experiment.
- Superior sensitivity 0.2µl/h Important for low level biological activity.
- Measuring chambers can be user's own, 50ml to 10 L.
- □ Real time graphics, fully computerized.
- Measures both liquids or solids.
- Programmable air refresh, 24 hour operation.

COLUMBUS INSTRUMENTS INTERNATIONAL P.O. Box 44049 COLUMBUS, OHIO 43204 USA PH: (614) 276-0861 FX:(614)276-0529 TLX: 246514

Please circle No. 147 on your Reader Service Card



Relationship - (ri•lā'shən•ship') - a connection, association or alliance.



A comprehensive, intensive, and practical training program in food safety management presented by:

Robert H. Deibel, Ph.D. President, Deibel Labs. and William H. Sperber, Ph.D. Guest Lecturer; Director, Microbiology and Food Safety; The Pillsbury Company (Affiliation for Identification Only)

A two day training program offered on the following dates in Madison, Wisconsin.

September 28-29, 1993 November 16-17, 1993

Registration of \$595.00 required two weeks in advance. **Contact Dave Sullivan at** 608-241-1177 or FAX 608-241-2252

DEIBEL LABORATORIES, INC.

Dairy, Food and Environmental Sanitation, Vol. 13, No. 7, Pages 391-394 (July 1993) Copyright©, IAMFES, 200W Merle Hay Centre, 6200 Aurora Ave., Des Moines, IA 50322

The Use of Rapid Methods for On-Line Monitoring

Richard F. Stier and Michael M. Blumenthal, Ph.D., Libra Laboratories, Inc., 16 Pearl Street, Metuchen, NJ 08840-1816

The title for this piece should, in truth, be expanded to read "The Use of Rapid Methods for On-Line and At-Line Monitoring *and Control.*" On-line monitoring, strictly speaking, is mechanically linked to the process flow. At-line monitoring can be performed *ad lib* and is not mechanically linked. But the final two added words emphasize the reason for *all* monitoring.

Without control, monitoring operations are a waste of time. Without control, quality control operations revert to the old belief, which is fortunately dying away, that quality can be inspected into a product. If an operation is out of control, or a material out of specification, no amount of inspection or data gathering is going to bring the process or product back into line. Steps must be taken to dynamically adjust the process.

The true object of quality, safety or attribute monitoring is to collect and analyze enough samples quickly so that the process can be corrected in "real-time." As soon as substandard materials are produced, the producer loses money. Those substandard products must be destroyed, reworked or sold at a loss. If the producer fails to efficiently discover these substandard articles, his losses are magnified by the market. Now he is looking at recalls, buyer complaints, performance failures for which he might be liable, bad publicity and potential loss of market, and even illness or injury. The bottom line is: monitoring and control can save money.

PROGRAM KEYS. How does an organization go about developing the capabilities for on-line monitoring? The first requirement is a management infrastructure that nourishes such programs. Effective programs start with a "top-down" policy statement.

1. **Management Support**. Management must support company or corporate quality programs. These programs should be under the Quality Assurance group. Note that the term is quality *assurance* not quality *control*. There is a vast difference between the two. Quality assurance is defined as:

"All encompassing programs, including but not limited to such aspects as quality control programs, setting of standards, evaluation of incoming materials, development of tracking and coding systems, and adherence to Good Manu-

Reprinted from June 1992, Baking & Snack

facturing Practices (GMPs), designed to ensure to an established degree of confidence that products are produced, packaged, distributed and ultimately reach the consumer in a given condition." (1,2)

The key words are *all encompassing* and *degree of confidence*. These statements imply an organized and systematic (statistical) approach toward achieving the organizational goal. Also, observe that the quality control programs are only a part of the overall quality assurance effort. Quality control is really the inspection arm of the quality assurance effort and may be defined as:

"The scientific evaluation of production and production practices, consisting of on-line evaluation of raw materials, finished product and packaging materials to determine adherence to accepted standards."(1,2)

The importance of management support for these groups and programs must be reemphasized. Without such support, programs die, staff become disillusioned, and the company suffers. Quality staff must work to educate management that their operations should be considered cost-savings centers, not the cost-generating activities they are all too often considered to be, especially by the new generation of business-school-trained managers.

2. The Plan. Of course, management usually will not give the quality group *carte blanche* to go out and spend money to develop product protection and/or product quality systems. There has to be a plan of some sort. This is where TQM (Total Quality Management), SPC (Statistical Process Control) or a HACCP (Hazard Analysis at Critical Control Point) approach can be useful.

These programs are used as examples because by their very nature, they adhere to the two main components of the definition of quality assurance, *all encompassing* and *control*. Granted, the focus of HACCP is food safety, but its systematic approach—understanding the process, determining critical control points and developing the means to monitor, control and react to deviations—is basic to understanding and controlling any operation. (3) A quick review of the seven HACCP principles (4) will serve to emphasize the systematic approach inherent in this program.

 Assess hazards associated with growing, harvesting, raw materials and ingredients, processing, manufacturing, distribution, marketing and consumption of the food.

DAIRY, FOOD AND ENVIRONMENTAL SANITATION/JULY 1993 391

- Determine critical control points (CCPs) required to control identified hazards.
- Establish critical limits that must be met at each critical control point.
- 4. Establish procedures to monitor critical control points.
- Establish corrective action to be taken when there is a deviation identified by monitoring a critical control point.
- Establish an effective record-keeping system to document the HACCP plan.
- Establish procedures to verify that the system is working.

Looking these over, they can also be used as a model for building a quality program. If that is the tack your company decides to take, however, you should strive to segregate the food safety issues addressed by HACCP and the quality issues.

So the keys to the on-line monitoring program are twofold: management support and a plan. Which comes first may be debated, but each is needed before implementation.

GETTING GOING. Implementing the plan is the next step. The elements required for implementation were described, in part, in the seven HACCP principles. They can, in fact, be used as a guideline for implementation with one addition. That addition is development of product specifications. This may seem rather basic, but without well defined specifications, all quality efforts are in vain.

The development of a product and its specifications is usually a joint effort involving the marketing, research and development, engineering, quality assurance and the production groups. They must conceive and develop the product and make it run in a "real-world" environment.

Once the specifications have been finalized, the responsibility for maintaining them falls in the hands of production and quality assurance. Marketing's responsibility is only to sell the product.

The authors have not mentioned food safety specifications simply because the federal law requires packers to produce safe food, and liability protection demands safety. It is, therefore, a given.

- Assess the System. A complete understanding of each product and all raw materials is essential. Know the product quality and safety requirements. Find where in the system product quality or safety could be compromised. Construct flow charts to better understand what is going on.
- 2. Establish Monitoring Points. Those points to assure safety may differ from those for quality. In making this assessment, ask questions such as: "If the system gets out-of-control at this point, what will happen to the product?" or "What are the chances of losing control of the process at this point?" It is obviously not possible to sample and monitor at all points on the line, so judicious selection of critical control points (CCPs) for safety or control points for quality is required.
- Establish Limits for Control. This is, perhaps, the most difficult of the tasks involved in implementation. What are the limits that will provide a processor with safety and/or quality? This is also important because

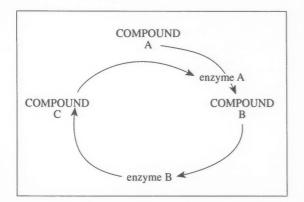
the monitoring point and limits affect what kind of testing or sampling will be done and if the system can use an automated unit. In baking cookies, for example, the percentage of moisture and the color of the cookie are considered important quality parameters. Control of these factors is affected by formulation and by the baking process, specifically oven temperatures. It is, therefore, essential to establish a range of moistures and cookie colors to work within. If the operator determines that the products are becoming too brown or too dry, he or she must make the proper adjustments. More on this later.

4-5. Means of Monitoring and Corrective Actions. These two principles are grouped because they should go hand-in-hand. The object of on-line monitoring is to get away from finished product sampling as a means of assuring quality or safety. It has already been stated, but it needs to be reiterated: You can't inspect quality into a product. By placing these two principles together, a processor takes the radical step of placing quality monitoring in the hands of the operators. Why not? They are the ones who know the system and how best to adjust it.

Provide operators with the simple tools to sample and evaluate and make decisions. It's not as difficult as many supervisors believe. Consider this all-too-common scenario: A member of the quality staff collects a sample and takes it back to the lab. By the time it is logged in, tested and the results examined, it may be an hour or more. What if the sample is out-of-spec? Production has now made an hour's worth of suspect product that must go on hold and still has to tell the operator to make adjustments. Let the operator do the whole thing. Mechanize the operator's station as much as possible to facilitate the monitoring and control steps.

- 6. **Record-keeping.** Good records are a necessity, and they need not be complicated. The use of "X-R" charts, well designed forms and simple tests allow easy recording of results. Automated systems almost always come equipped with recorder charts (temperature, time and pressure, for example), printouts or a means to get a detailed printout (computer controlled systems). With computers, it is possible to collect and act upon a huge amount of data.
- 7. Verification that the System is Working. This principle is basic common sense, but it is often ignored. This is where finished product sampling comes in. If random samples show something out-of-control, yet records say it is all in control, you know something is amiss. The divergence can be due to continuing to measure an already optimized variable when the problem has shifted into a different area that is not being monitored. Verification steps include, but are not limited to, record review, challenging on-line systems or staff with "spiked" or "known" samples, evaluating calibration records, walk-through inspections, instrument checks and upgrading the whole process as technologies improve or processes change.

RAPID METHODS. Use of the term "rapid" when discussing monitoring and control is almost repetitive. For a machine, system or test to be used on-line, it has to be rapid. The monitoring system or test must be such that an action is taken when a deviation occurs (principles 4 & 5). An example of such a system is one of the basics of all life, that is, the feedback action of enzymes in living systems as seen in Figure 1. Regulatory enzymes sense changes in concentrations of certain end products in the reaction and "signal" the reaction to slow or stop. They are, in essence, inhibited by the end product.



This same action should occur in a food plant. Let us examine how this can be done and some of the tools and instruments available to the baking and snack industry today.

There are four kinds of at-line and on-line monitoring. These are: rapid tests done by an operator, who must then take action; automatic monitoring devices requiring operator adjustment; automatic devices with control capabilities; and automatic devices with no control capabilities. In detail, these are:

Rapid Tests. There are a large number of rapid test methods on the market today. These range from simple selfcontained tests for measuring different parameters such as fat or oil quality, chlorine in water and sugar concentrations to state-of-the-art instrumentation, such as NIR (near-infrared) to simple color charts. With these systems, the operator needs to collect a sample or series of samples, run his test(s), compare the data to standards or "X-R" charts and make necessary adjustments. To use the cookie example presented earlier, an operator would make adjustments to oven temperature based on color and moisture.

The self-contained tests are most effective with fluid systems (oil or water, for example). Blumenthal and Stier(5) recently described the criteria for an ideal frying oil quick test. This set of conditions can be modified to describe the ideal rapid test for use on a production line:

- Correlate with official and/or recognized methods.
- Provide an objective index/marker.
- Be simple to use.
- Be inexpensive for value received.
- Be safe for use in a food preparation/production area.
- Correlate to food quality.
- Be field-rugged, i.e., able to be used in the hostile environs of a plant.
- Allow for remote reinspection of results.
 Many of these at-line quick tests can be retained by the

operator for collection by quality control. This serves as a check on the operator and the test itself.

The application of easy-to-use instruments in plants is expanding rapidly. Operators may be asked to monitor pH, percentage of salt, moisture, color, viscosity or percentage of fat. Instruments available include meters using probes or electrodes for pH, salt and other parameters, those employing microwaves for moisture and/or fat determination and a variety of instruments using NIR or near-infrared. The latter is, perhaps, the most sophisticated of the lot. NIR applications include moisture determination in baked goods and measurement of moisture or other contaminants in oils and other fluids. Instrumental tests may involve at-line or online approaches.

The final kind of on-line test performed by the operator is the simplest. Many companies simply use color standards or photographs that allow the operator to directly compare product with accepted standards. Using the cookie example, companies may prepare photographs of products that are too light, too dark and acceptable. Operators compare product with the photographs and make necessary adjustments or pull unacceptable products.

To employ these operator level tests, the company must offer the line operator the job education and support to make the appropriate decisions. It is the responsibility of the quality assurance group to provide that education and to set the appropriate guidelines for evaluation. It is also this group's responsibility to evaluate any changes made to the product or process and inform the operations staff about how the changes will affect the product or process.

Automatic Monitoring Devices Requiring Operator Adjustment. There are many systems available in today's market that measure a parameter and have limited control capabilities. The most common parameters are time and temperature. Most baking or frying operations have systems that control the temperatures of the ovens or fryers, the length of the cook or the belts speed within set parameters. Unfortunately, variations in product quality require operators to "tweak" the controls on occasion. There are also systems without controllers, which require operators to monitor temperature gauges, recorder charts or digital readouts and make the appropriate adjustments. These are becoming increasingly rare. The final type of monitoring device in this class are units with alarms. The alarms prompt the operator to make the appropriate adjustments. On-line systems using NIR often offer this feature. If a system with alarms is installed, be sure that they get the operator's attention. Buzzers and flashing red lights work quite well; and be sure the alarm system is engaged.

Automatic Devices with Control Capabilities. These systems are the "wave of the future." With computer systems and chip technology improving almost daily, there is really no limit to the development of this kind of system. There are, in fact, some operations that are today fully automated. In these plants, the only persons visible on the production floor are mechanics or electricians, who monitor the equipment and controllers.

These kinds of automated systems are not new, however. There are many mechanical systems that have been and continue to be used. The most common is a feedback system

DAIRY, FOOD AND ENVIRONMENTAL SANITATION/JULY 1993 393

that shuts down a line if a stoppage occurs. This prevents product buildup, product damage and can significantly reduce waste. Another mechanical system is one that connects check weighers to filling machines. These systems are fitted with servo motors that adjust fill as weights are determined to be high or low. These systems can create more variability than is desirable, however.

These smart systems can be used in the manufacture of finished products or ingredients. Applications include monitoring salt, brix and/or viscosity of fluids, measuring different parameters such as free fatty acids in oils and weight control. In each of these applications, a sensor reads the product or ingredient flow and signals a unit operation upstream to make an adjustment. For example, if a corn syrup of a given brix is required for a formulation, the sensor will signal the on-line blending system to increase or decrease the flow of water.

Automatic Devices with No Control Capabilities. This final category is also becoming more in vogue. These systems have numerous applications for both quality assurance and food safety. The systems are designed to insure that the finished product meets a given specification, be it fill weight, appearance of the product or package, or a safety issue. The units that perform this function either assure that the particular specification is met or eliminate units that do not. Examples are automatic scales, metal detectors, foreign object scanners, electronic sorters, programmable cameras and checkweighers. They may be designed for feedback control of upstream operations but in most practices are not.

Of these systems, the automatic "statistical" scales used for packaging are the one that present the greatest savings potential to the baker or snack food producer. These units have a set number of scales, which are continuously "read" by the computer. When the combined weight of three or four of these scales or pans is determined to be at or near the target, the contents of those pans are dropped into the waiting pouch, bag or container. Unlike volumetric fillers, which packers tend to adjust a bit high to assure that a target fill is met, these systems can significantly reduce the amount of product the packer ends up "giving away." As an example, before switching to such systems, a nut processor was overfilling 1/2-oz (14-g) packages by two grams to assure a proper fill. The scale system reduced the overfill by 1 1/2 g, which gave the producer an extra package for every ten filled. The units also provide the packer with a much more consistent fill.

Systems like metal detectors, checkweighers or foreign object scanners can be set to scan the product, the filled package or a packed case. If the unit is defective, that is, a low weight or foreign material is detected, that unit is removed from the line. This is usually done with air, a plunger or by diverting the suspect unit. Products rejected from these systems are usually not tested to determine why they were rejected, unless the number of rejections is high. This signals a potential problem. As an example, if a metal detector begins kicking out every package, it says that there is either a serious problem or the detecting unit has gone "haywire." Electronic sorting is the last "no control" topic for discussion. The limits to this technology are boundless, especially with continuing improvements in both computers and programmable cameras. Sorters can be set up to remove foreign materials, damaged or scratched units, off-color pieces, tree nuts with adhering skin, deformed units and more. An example of the potential for such systems may be found in the pizza industry. Scanners are set to count the number and arrangement of different toppings on individual pizzas and reject those that have, for example, only six pieces of pepperoni instead of seven.

Perhaps a fifth category could be added: the line operator. Each and every line person should be watching the line. They should report deviations, remove suspect or damaged product and act as a first line of defense in product safety and quality.

Rapid at-line and on-line monitoring and control is here to stay. The potential for quality and safety enhancement of foods and ingredients are enormous. For example, automatic statistically controlled scales usually pay for themselves within a year. Moving control testing from the lab to the line— where it really belongs—is something all processors will probably move to, if they haven't already. It is not something gone simply "jumps into," however. The costs and benefits need to be examined. One doesn't test or monitor simply for the sake of testing and monitoring. If your records show that metal contamination has never been an issue, it is essential to ask the question, "Is it really necessary to install metal detectors on-line?"

Management support, a plan for controlling the operation and well defined specifications are necessities. Companies need to be willing to provide the necessary education to their staff who will be involved with doing the testing and/ or maintaining the equipment. As monitoring and control operations become more sophisticated, so must the operators. Management must realize that maintenance and monitoring of the equipment take on an added dimension. One issue the quality or maintenance staff must be aware of with any monitoring device, be it a state-of-the-art sorter or a simple pH or salt meter, is that people tend to take such units for granted and neglect to standardize or check their operation. Routine checks and standardization steps need to be developed, and records of such actions maintained. So no matter how sophisticated a program or instrument, it all boils down to the individual worker or workers. They need the tools, education and support of management to effectively monitor-and control-product quality.

REFERENCES

- Stier, R.F. (1988), "What is Quality?" Presentation at the Joint Meeting of the Northern and Southern California Sections of the American Association of Cereal Chemists, St. Helena, CA.
- Stier, R.F. (1991), "Quality Assurance," *Encyclopedia of Food Science and Technology*, p. 2211-2216, John Wiley and Son.
- Stier, R.F., and M. M. Blumenthal (1991), "Insurance Policy for Food Safety," Baking & Snack, 13(2), p. 18-21, 35.
- U. S. Department of Agriculture, Food Safety and Inspection Service (1989), HACCP Principles for Food Production (Adopted November 1989), U. S. Government Printing Office, Washington, DC.
- Stier, R. F. and M. M. Blumenthal (1991), "Regulate Fats and Oils?" Baking & Snack, 13(11), p. 11-18.



SUCCESS IS A "SNAP" WITH A CAPITOL SPOUT! Easy to open and close, pouring spouts for gable paper cartons:

<u>BREAKTHROUGH</u> <u>TECHNOLOGY!</u>

Computer controlled, air-tight, leak-proof...even *after* vigorous shaking.

EFFICIENT!

Seals in freshness...no need for foil insert.

<u>OUICKLY</u> INSTALLED!

Applicator is installed quickly during normal downtime.

MARKETABLE!

Pouring Spouts rated higher by consumers than standard packaging.

<u>HASSLE-FREE!</u>

One-piece, no-drip pouring spout maintains open position until closed.

PREFERRED!

Hinged Piece cannot be misplaced or lost... tamper-evident tab.



For More Information

Call

800-772-8871

Capitol Spouts, Inc.

Union Street Extension, Fultonville, NY 12072

Please circle No. 188 on your Reader Service Card

DAIRY, FOOD AND ENVIRONMENTAL SANITATION/JULY 1993 395

SERVSAFE... IT'S ALL ABOUT PEOPLE.



THE NATIONAL FOOD SAFETY CERTIFICATION PROGRAM

The Educational Foundation of the National Restaurant Association believes that we, as an industry, have an obligation to provide complete food safety for consumers dining away from home. The best way to meet this obligation is through a comprehensive employee training program, covering a broad spectrum of foodservice sanitation practices. Our goal is to ensure, through the SERVSAFE program, that every foodservice establishment in America makes an ongoing commitment to effective food safety practices.

Find out more today! For ordering information, call 1-800-765-2122.

National Restaurant Association THE EDUCATIONAL FOUNDATION

250 S. Wacker Dr., Suite 1400, Chicago, IL 60606-5834 312-715-1010

See us at the 1993 IAMFES Annual Meeting, Booth #45

Piease circle No. 133 on your Reader Service Card



See us at the 1993 IAMFES Annual Meeting, Booth #32

Microbiological Culture Media with Distinction

Eliminate the accepted "problems" of powdered culture media preparation by switching to GENE-TRAK's granulated culture media*. It has the distinct consistency of freeze dried coffee which results in:

- quicker and easier dissolution
- less dust
- easier weighing
- less clumping
- convenience

GENE-TRAK Systems Corporation is dedicated to meeting your testing needs and offers this complete line of culture media. Discover the distinct qualities of the GENE-TRAK granulated culture media by calling GENE-TRAK Systems Corporation.

Also available are the Colorimetric Assays for the detection of food pathogens such as Salmonella, Listeria, L. monocytogenes, E. coli, Staph. aureus, Campylobacter and Yersinia enterocolitica.

*Manufactured by E. Merck, Darmstadt, Germany for distribution by GENE-TRAK Systems Corporation

To place an order: 800-338-8725 508-872-3113 Fax: 508-879-6462 ©1993 GENE-TRAK Systems Corporation

GENE-TRAK SYSTEMS 31 New York Avenue Framingham, MA 01701 oration

WIND GENE-IRAK Systems Corporation

IAMFES Sustaining Member Please circle No. 191 on your Reader Service Card Please circle No. 208 on your Reader Service Card

(check all that apply:)

Microbial Identification & Analysis:

- $\mathbf{G}^+/\mathbf{G}^-$ aerobes, anaerobes, yeasts, molds
- comparative analysis/tracking organisms
- state-of-the-art fatty acid analysis

Professional Service & Staff:

- specializing in microbial ID since 1988
- gersonal, confidential attention
- d customer satisfaction

Reliable Test Results:

- accurate, precise & rapid
- 48 hour turnaround
- d clearly documented



Dairy, Food and Environmental Sanitation, Vol. 13, No. 7, "ages 398-403 (July 1993) Copyright©, IAMFES, 200W Merle Hay Centre, 6200 Aurora Ave., Des Moines, IA 50322

Irradiation of Meat and Meat Products to Ensure Hygienic Quality*

Tomasz Radomyski,¹ Elsa A. Murano,² Dennis G. Olson³ ¹Iowa State University, 215A Meat Laboratory, Ames, Iowa 50011, Fulbright Visiting Scientist from Agricultural University of Poznan, Poland ²Iowa State University, Department of Microbiology, Immunology and Preventive Medicine ³Iowa State University, Department of Animal Science

ABSTRACT

Refrigerated foods of animal origin, particularly poultry and pork are often contaminated with certain pathogenic microorganisms, such as *Salmonella*, *Campylobacter*, *Listeria*, *Yersinia*, *Aeromonas*, and with parasites like *Toxoplasma* and *Trichinella*. Since irradiation has been confirmed as a very efficient method for the production of healthy, wholesome and microbiologically safe food, this paper does not review all aspects of hygienic quality of irradiated meat and meat products, but rather discusses the results of experiments from recently published papers on irradiation of meat and meat products and considers the future of irradiation technology.

INTRODUCTION

The FAO/WHO (9) defines food hygiene as "precautions and measures that should be taken during the manufacture, handling, storage, and distribution of foods if a satisfactory, healthy and wholesome product is to be the result." These aims can only be achieved by means of many hygienic measures, and food irradiation is one of the newest and a very promising one. Of course, the process itself can not remove responsibility from the other segments of the food chain for maintaining a high degree of safety.

In May 1992, WHO (1) reported conclusions of the international panel reaffirming that the process of food irradiation, when carried out under good manufacturing practices (GMP), would not introduce any food composition changes that can produce, from a toxicological point of view, an adverse effect on human health. The panel based its toxicological evaluation on a review of more than 200 studies on irradiation of food. Regarding nutritional adequacy, it concluded that food irradiation carried out under applicable GMPs will not introduce nutrient losses that would impose an adverse effect on the nutritional status of individuals or populations. However, the panel felt that changes in the content of vitamins known to be sensitive to irradiation should be monitored. The panel further concluded

*Journal Paper No. J-15258 of the Iowa Agriculture and Home Economics Experiment Station, Ames, Iowa Project No. 0179. that under GMPs, the process would not introduce changes in the microflora of food which might increase microbiological risk to consumers. Dr. Fritz Kaferstein, Chief of WHO's Food Safety Unit, called the campaign for public acceptance of food irradiation a "carbon copy" of the story of pasteurization, whose introduction at the turn of the century was slowed by misinformed opponents. He said that the technology of food irradiation is "badly needed" in a world where food-borne diseases are on the increase.

It is generally accepted that it is impossible today to guarantee the production of refrigerated foods of animal origin, particularly poultry and pork, without the presence of certain pathogenic microorganisms, such as *Salmonella*, *Campylobacter*, *Listeria*, *Yersinia*, *Aeromonas* and, when meat is raw, parasites like *Toxoplasma* and *Trichinella*.

Consumers demand today, and more will demand in the next century, natural, nutritious and good tasting food that is fresh or fresh-like, with extended shelf life and preferably nonfrozen. Because irradiation of refrigerated vacuum-packaged pork loins at a dose of 3 kGy and stored at 2 to 4°C can extend shelf life of the product up to 91 days without microbial spoilage (20), irradiation should be considered as a key technology to meet the demands of present and future meat and poultry markets.

Since irradiation has been confirmed to be a very efficient method for the production of healthy, wholesome and microbiologically safe food, this paper is not intended to review all aspects of hygienic quality of irradiated meat and meat products, but rather to discuss the results of experiments from recently published papers on irradiation of meat and meat products and to consider some prospects for this technology.

INACTIVATION OF MEAT-BORNE PARASITES OF MAN

Several meat-borne parasites of man that are transmitted in raw or improperly cooked meat can be controlled by irradiation. *Toxoplasma gondii*, *Trichinella spiralis*, *Cysticercus bovis*, and *Cysticercus cellulosae* may be efficiently controlled by irradiation.

³⁹⁸ DAIRY, FOOD AND ENVIRONMENTAL SANITATION/JULY 1993

The bovine and porcine tapeworms, *Cysticercus bovis* and *Cysticercus cellulosae*, respectively, can be rendered incapable of development and presumably incapable of infecting man by doses of irradiation in the range of 0.40 to 0.60 kGy (15).

When *Trichinella spiralis* encysted larvae are eaten with raw meat or improperly cooked meat products from pork or many other wild mammals, cyst walls are digested, and the free larvae mature in 2 to 4 days producing a second generation of 1,000 or more larvae filtering throughout the body. Many cases of the disease can lead to death. Brake et al. (4) found that 0.30 kGy of radiation blocked maturation of *T. spiralis* from infected pork when ingested. These data were the basis for the U.S. FDA regulation allowing control of *T. spiralis* in pork carcasses or fresh, nonheat-processed cuts of pork carcasses by the use of ionizing radiation at doses of 0.3 to 1.0 kGy (35,36,37).

Toxoplasma gondi is an intracellular protozoan parasite than can be transmitted to man in raw or improperly cooked beef, mutton or pork. Work of Dubey et al. (6) has provided evidence that radiation doses of 0.25 kGy or greater will inactivate *T. gondi* in pork tissues.

ELIMINATION OF BACTERIAL PATHOGENS FROM FRESH MEAT AND POULTRY

The microbiological safety of irradiated meat and poultry is affected by most of the factors that interact with any other food processing technology. Thayer et al. (30) presented a list of factors having influence on safety of irradiated meats; these are: the types and numbers of potentially pathogenic microorganisms; the relative resistance to ionizing radiation of the pathogens as compared with normal microbial flora; the ability of these pathogens to compete with the normal microbial flora after irradiation treatment; the irradiation dose, temperature, and atmosphere; the presence of food additives; the food pH, water-activity, surface area, and composition; packaging of the irradiated product; and possible interaction of the irradiation treatment with any other processing treatment.

The papers reporting elimination of bacterial pathogens from fresh meats and poultry can be roughly divided into two groups. In the first group, the pathogens of concern in meats or poultry are artificially inoculated, with the number of cells several times higher than normally occurring in meats, and their radiation sensitivity being tested under various conditions. In the second group of papers, the normally contaminated meat or poultry, delivered from processing plants or grocery stores, is tested for presence of the pathogens before and after irradiation.

From the experiments with artificially inoculated samples, the D_{10} values (the dose required to eradicate 90% of the population) for some pathogens irradiated in meat or poultry can be summarized as follows:

Sal	monella	0.20-1.29	kGy	(most	0.4-0.7kGy)
-----	---------	-----------	-----	-------	------------	---

- Campylobacter 0.14-0.32 kGy
- Listeria 0.20-1.03 kGy (usually: 0.4-0.6kGy)
- Yersinia 0.04-0.21 kGy
- Aeromonas 0.14-0.19 kGy

The large differences in the D_{10} values are due to many reasons. One reason not related to the technology of irradia-

tion is the different radiosensitivity of different strains (22), but some parameters of irradiation can influence D_{10} values as well. Addition of sauce to ground beef in filet americain (26) or change in irradiation temperature (31,32) can influence the effects of irradiation quite significantly. The amount of delivered radiation also can influence the D_{10} values (14). Because bacteria in meat can be in various stages of maturity, a small irradiation dose can result in a relatively large reduction in bacteria numbers due to higher radiation sensitivity of the microorganisms in the log phase of growth. With an increased dose, the amount of eradicated bacteria per unit of delivered energy can be smaller (Table 1).

ſa		

D ₁₀ values of irradiation destruction of Lister	ia monocytogenes in
BNT [*] medium and in chicken meat [after H	uhtanen et al. (14)].

	E	NT medi	um	Ch	icken me	at
		D ₁₀ valu	es for diffe	rent dose in	tervals (k	Gy)
Strain	0-0.5	1.0-2.0	0-2.0	0-0.5	1.0-2.0	0-2.0
V7	0.26	0.40	0.34	0.29	0.62	0.53
RmI	0.22	0.34	0.29	0.28	0.61	0.44
RmII	0.24	0.31	0.28	0.37	0.80	0.53
Murray B	0.26	0.38	0.34	0.20	0.80	0.41
Scott A	0.32	0.34	0.33	0.20	0.59	0.42
V97	0.32	0.42	0.39	0.28	0.93	0.49
ATCC	0.30	0.49	0.34	0.25	1.03	0.43
Mean	0.27	0.35	0.33	0.27	0.77	0.46
Std dev	0.04	0.09	0.04	0.06	0.17	0.05

 \ast BNT - mixture of 0.4% of nutrient broth (Difco) and 1.5% trypticase soy broth with glucose (BBL).

From many of the experiments, suggestions concerning radiation efficiency in eradication of pathogens are presented. Some of them give the basis for the development of predictive equations for eradication of some pathogens. These predictive equations may be used by regulatory agencies and the poultry industry (31, 32, 33). In some experiments, after irradiation with doses theoretically large enough to destroy all inoculated bacteria, some bacteria are still present in irradiated samples (12), or grow after several days of refrigerated storage (39). These results, however should not support the suggestion of Varabioff et al. (39) that irradiation may not be effective in destroying Listeria (Table 2), and yet it may remove the incentive to practice appropriate husbandry and hygiene. Refrigeration, modified-atmosphere packaging, or heat pasteurization do not remove the responsibility from food processors and distributors to follow the rules of good manufacturing practice. Similarly, resistance of the spores of sporogenous bacteria to low-dose irradiation (3,11,23,26) should not stop the introduction of irradiation technology to food manufacturing inasmuch as

Table 2

Log₁₀ of Listeria monocytogenes (cfu/g) in inoculated chicken with and without irradiation at 2.5 kGy [after Varabioff et al. (39)].

Davis	Un	irradiated	Irradiated		
Days at 4°C	Air	Vacuum	Air	Vacuum	
0	7.3	7.3	ND	ND	
4	8.3	8.3	ND	ND	
7	8.2	8.0	ND	3.5	
ii	9.8	8.9	ND	3.8	
15	9.4	8.7	ND	3.6	

ND = not detected

Day 0 = third day after inoculation and second day after irradiation of the chicken

heat pasteurization has been accepted. The data from Table 2 support the decisions of the U.S. Food and Drug Administration (38) to allow irradiation of chicken packaged under air and not in vacuum, so not only *Clostridium* but also *Listeria* growth can be prevented.

Aerobic conditions in any commercial package can easily change, even when meat or poultry has been only wrapped in foil. Lambert et al. (16,17,18) tested the combined effect of modified atmosphere packaging and irradiation at 0.5 and 1 kGy on toxin production by Clostridium botulinum in fresh pork inoculated with C. botulinum spores and stored at 5, 15, and 25°C. At 15°C, irradiated and nonirradiated products packaged with 10 or 20% headspace oxygen were toxic after 14 days. For products packaged with 0% oxygen and an oxygen absorbent, toxin was detected after 21 days in nonirradiated samples and after 43 days for products treated with an irradiation dose of 1 kGy. Initial packaging of products with O₂ seemed to enhance toxin production by C. botulinum, probably as a result of increased CO, enhancing spore germination. No toxin was detected in any product stored at 5°C. In the other experiments, 20% O, or five levels of CO, atmospheres and the same irradiation doses were tested. In all of the samples during storage at 15°C, low-dose irradiation delayed toxin production.

Competitive growth of chicken skin microflora and Clostridium botulinum type E after irradiation with a dose of 3 kGy was studied by Firstenberg-Eden et al. (10). This dose of irradiation reduced the natural flora from 10⁴ to 10⁶ to 10 to 500 cells/7cm², whereas C. botulinum type E (Beluga) spores were reduced only by one log₁₀. At 10°C, the irradiation survivors of the natural flora were able to multiply and produce off-odors within 8 days, under both aerobic and anaerobic conditions, whereas the C. botulinum survivors could produce toxin within 14 days. At an abuse temperature of 30°C, the natural microflora survivors grew faster than C. botulinum spores and produced off-odor before the sample was toxic. Results obtained in this study indicate that it is highly unlikely that irradiating chicken carcasses with dose of 3 kGy would result in hazard from C. botulinum type E.

Effects of heat and ionizing radiation on Salmonella typhimurium in inoculated (109 cells/g) mechanically deboned chicken meat were examined by Thayer et al. (33). Heating the inoculated meat before irradiation did not sensitize the bacteria so much to the effect of radiation, as radiation made the Salmonella sensitive to the effect of heat. The effect of irradiation temperature was not significant in samples heated after irradiation. The increased gamma-radiation, dose-dependent sensitivity of irradiated Salmonella in mechanically deboned meat to heat did not change even when irradiated meat was stored for periods of up to 6 weeks at 5°C before heating. The doses of 1.5 kGy at 0°C followed by heating at 60°C for 2 min inactivated all CFU even when heating was applied after 2, 4, or 6 weeks. The authors concluded that irradiated poultry will be much safer for the consumer than expected because the irradiation treatment made any surviving cells of Salmonella more sensitive to heat.

From the experiments where normally contaminated meat or poultry, delivered from processing plants or grocery shops, was tested for the presence of pathogens before and after irradiation, slightly different results of meat or poultry irradiation were obtained as compared with experiments described above, where meat and poultry were artificially inoculated with pathogens. On the basis of the statement of Urbain (34) that the threshold dose for identifiable irradiation flavor is 2.5 kGy and after the regulatory decision of U.S. Food and Drug Administration permitting application of 1 kGy irradiation for pork and 3 kGy for poultry (35 - 38), most of the experiments were conducted by applying doses of 1 to 3 kGy.

Three experiments describe the effect of 1 kGy dose of irradiation on microflora of pork loins (21), or ground pork (7,8). Microflora in pork loins irradiated at 1 kGy were reduced with the greatest effect on mesophiles and psychrotrophic spoilage organisms. Clostridia and staphylococci were also reduced in irradiated pork when compared with nonirradiated samples. These differences were even greater at day 21 of storage (Figures 1 and 2). In the vacuum packaged ground pork, numbers of naturally occurring mesophiles, psychrotrophs and anaerobes or facultative anerobes were reduced by irradiation, whereas lactic acid bacteria were least affected. Added sodium acid pyrophos-

Figure 1. Comparison of growth of ciostridia on pork loins treated with 1 kGy and pork ioins with no irradiation treatment [after Mattison et ai. (21)].

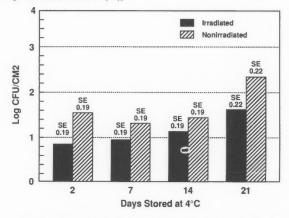
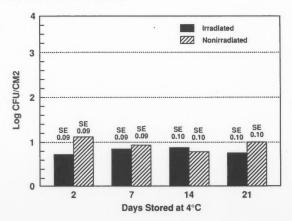


Figure 2. Comparison of growth of staphylococci on pork loins treated with 1 kGy and pork loins with no irradiation treatment [after Mattison et al. (21)].



phate (0.4%) contributed two additional days to inoculated, irradiated pork shelf-life but had no effect on naturally occurring microflora. Characteristics of the bacterial cultures (720 isolates) isolated from irradiated and nonirradiated vacuum-packaged ground pork held at 5°C over a 12-day storage period showed a shift from Gram-negative (96% of initial microflora) to Gram-positive microorganisms for both meats. Only 24% isolates of nonirradiated meat were characterized Gram-positive at the onset of spoilage (9 days at 5°C), whereas the irradiated meat microflora had 66% characterized as Gram-positive shortly after irradiation and increased to 97% after 9 days at 5°C. Results of these experiments suggest that 1 kGy irradiation of pork meat, especially when comminuted, had no positive effect on the hygienic quality of the meat.

On the other hand, data of Tarkowski et al. (28,29) and Heath et al. (13) illustrated how the risks of salmonellosis from raw beef or chicken can be reduced with a dose of 1 kGy (Table 3). Dickerson et al. (5) demonstrated that irradiation of 2-3 kGy effectively destroyed all *Salmonella* on chicken. Lamuka et al. (19) also reported complete elimination of *Salmonellae* from freshly processed chicken carcasses with dose of 2.5 kGy. In the same experiment, *Campylobacter* and *Yersinia* were reduced to nondetectable levels after irradiation. During postirradiation storage at 4°C, the cells recovered from injury and multiplied as evidenced by continued growth. In unirradiated samples the bacteria multiplied about 2 times faster than in the irradiated product.

Table 3 Effect of irradiation of chicken meat on number of samples presumptive positive for *Salmonella* after storage for 2, 4, and 8 days at 40C [after Heath et al. (13)]

Storage (days)	Irradiation (kGy)					
	0	1	2	3		
Thighs ¹						
0	33/33					
2	26/33	0/33	0/33	`0/33		
4	23/33	0/33	0/33	0/33		
8	23/33	0/33	1/33	0/33		
Breast pieces ¹						
0	23/33					
2	20/33	0/33	0/33	0/33		
4	13/33	0/33	0/33	0/33		
8	30/33	0/33	0/33	0/33		

¹Number positive for Salmonella out of the total number of samples.

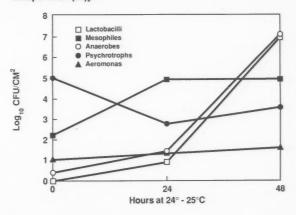
Changes in microflora of vacuum-packaged pork loins, gamma-irradiated at 3 kGy, were analyzed by Lebepe et al. (20). This dose of irradiation extended the microbiological shelf life of vacuum-packaged pork loins stored at 2-4°C to more than 90 days compared with 41 days for nonirradiated loins. Enterobacteriaceae were affected most by radiation. Among the pathogenic bacteria surviving 3 kGy irradiation, Salmonella and Campylobacter were absent even after 48 hours of temperature-abuse (24-25°C). No Enterobacteriaceae were detected in pork chops prepared from the irradiated pork loins and held under refrigeration display (5-7°C) for 10 days. However some samples throughout the experimental period at 2-4°C, tested positive for Yersinia spp. by enrichment, which indicated that this bacterial genus survived 3-kGy irradiation in very low numbers (<2 cells/ cm²) but did not grow in meat thereafter. Possible detrimental effects from the medium selected for enumeration of *Enterobacteriaceae* cannot be discounted. Two irradiated samples throughout the experimental period at 2-4°C, tested positive for *L. monocytogenes. A. hydrophila* cells were also reduced by the irradiation relative to unirradiated samples (Table 4), but the reduction was not as great as would be expected from the data presented by Palumbo et al. (24). During simulated temperature abuse (24-25°C and 24 or 48 hours exposure), after 63 days of refrigerated storage of irradiated pork loins, *Aeromonas* spp. were found in all temperature-abused samples. The growth of *Aeromonas hydrophila* and other bacteria as the result of simulated temperature-abuse of vacuum-packaged, irradiated pork loins are shown on Figure 3.

Table 4

Aeromonas hudrophila detection after enrichment from irradiated and nonirradiated vacuum-packaged pork loins stored at 2-4°C [after Lebepe et al. (20)]

Days of	irradiated loins	nonirradiated loins
refrigerated storage		10 cfu/cm ²
0	0.97	0.97
3	< 0.30	1.23
7	< 0.30	1.23
14	1.74	2.11
21	0.66	1.19
28	0.57	2.17
35	<0.30	2.12
42	< 0.30	2.51
49	<0.30	
56	2.39	
63	1.06	
70	1.51	
77	0.90	
84	1.69	
91	1.73	
98	0.71	

Figure 3. Mesophilic, psychrotrophic and anaerobic or facultative anaerobic bacteria and lactobacilli in vacuum-packaged, irradiated loins during simulated mishandling at 24° - 25°C [after Lebepe et al. (20)].



ELIMINATION OF BACTERIAL PATHOGENS FROM PROCESSED MEAT AND POULTRY

Thayer et al. (30) reviewed studies on irradiation of processed meats to ensure microbiological safety. Bacon, ham, frankfurters, corned beef, pork sausage, and enzyme-inactivated beef, chicken, and other poultry had been irradiated with doses of 5 to 45 kGy to study whether irradiation

DAIRY, FOOD AND ENVIRONMENTAL SANITATION/JULY 1993 401

can provide an alternative to thermal processes for the preservation of meat and meat products. Appropriate 12D values for C. botulinum in cured meats were 32 kGy for ham and 43 kGy for enzyme-inactivated shelf-stable meats such as chicken. No data are available on pathogens eliminated with low-dose irradiation of processed meats. Recently, Will et al. (40) tested low-dose radiation preservation of vacuumpackaged sliced corned beef, but no information about pathogen elimination was presented. Barbut et al. (2) examined sensory properties of irradiated turkey frankfurters without any test of microflora elimination. Stekelenburg (27) carried out irradiation experiments with pre-packaged, sliced, cooked meat products with low and normal sodium content and concluded that Enterobacteriaceae could be effectively inactivated in refrigerated or frozen products by irradiation at a dose of 1 or 2 kGy, respectively, provided the number of these bacteria was below 10³ to 10⁴ per g.

CONCLUSIONS

From this review it can be concluded that irradiation of meat and poultry should be introduced as an industrial practice to benefit both consumers and producers. However, sharing the opinion of Dr. Fritz Kaferstein (1), Chief of WHO's Food Safety Unit, that food irradiation introduction to the market is a "carbon copy" of the story of pasteurization, one should remember how pasteurization technology has been developed from its beginnings to the present. The most important information about meat and poultry irradiation is now available to start industrial application of this technology. The time has come to master the process for each particular group of products in combination with many other technological treatments. Advances in the technical parameters of electron-beam linear accelerators give the possibility of installing the facilities in the processing lines of meat or poultry industry, creating many new technological options. The high dose rate of electron beam linear accelerators makes it possible to use simultaneous heat and irradiation treatment of some fresh or processed meat and poultry, as it was done with eggs in a gamma irradiator by Schaffner et al. (25). By using some shielding, a high-power microwave heater could be installed in front of the irradiation area to raise the temperature of the product in very few seconds to a lethal temperature for most of the bacteria contaminating meat. For fresh meats the temperature shouldn't exceed 50°C to avoid denaturation of the main fractions of meat proteins. Then one-sided irradiation of products with thickness of about 3 cm could be performed in an additional few seconds, and the product could enter the chilling area. If the results of such combined treatments would be similar to those obtained by Schaffner et al. (25) for eggs, the doses of 1 kGy or less and a mild heat treatment can bring to the food market a new generation of meat and poultry products. Such products should have extended shelf-life, fresh appearance, and what is most important, should have higher degree of safety.


REFERENCES

 Anonymous. 1992. International panel reaffirms safety of irradiated foods. IAEA Newsbriefs. 7(3):6.

- Barbut, S., A. J. Maurer, and D. W. Thayer. 1988. Irradiation dose and temperature effects on the sensory properties of turkey frankfurters. Poult. Sci. 57:1797-1800.
- Botha, S. J., and W. H. Holzapfel. 1988. Resistance of vegetative cells and endospores of *Sporolactobacillus* to gamma irradiation. Int. J. Food Microbiol. 7:169-172.
- Brake, R. J., K D. Murrel, E. E. Ray, J. D. Thomas, B. A. Muggenburg, and J. S. Sivinski. 1985. Destruction of *Trichinella spiralis* by low-dose irradiation of infected pork. J. Food Safety 7:127-143.
- Dickerson, C. Y., D. R. Rao, and D. W. Thayer. 1991. Dose response of survival of *Salmonella typhimurium* in chicken wings to gamma irradiation. Paper presented at the 1991 annual meeting of the IFT, Dallas, TX.
- Dubey, J. P., R. L. Brake, K. D. Murrel, and R. Fayer. 1986. Effect of irradiation on viability of toxoplasma gondii cysts in tissues of mice and pigs. Am. J. Vet. Res. 47:518-522.
- Ehioba, R. M., A. A. Kraft, R. A. Molins, H. W. Walker, D. G. Olson, G. Subbaraman, and R. P. Skowronski. 1987. Effect of low-dose (100 krad) gamma radiation on the microflora of vacuum-packaged ground pork with and without added sodium phosphates. J. Food Sci. 52:1477-1480.
- Ehioba, R. M., A. Kraft, R. A. Molins, H. W. Walker, D. G. Olson, G. Subbaraman, and R. P. Skowronski. 1988. Identification of microbial isolates from vacuum-packaged ground pork irradiated at 1 kGy. J. Food Sci. 53:278-279.
- FAO/WHO. 1979. Recommended international code of practice. General principles of food hygiene. Codex Alimentarius Commission. CAC/Vol. A Ed. 1. First Revision.
- Firstenberg-Eden, R., D. B. Rowley, and G. E. Shattuck. 1983. Competitive growth of chicken skin microflora and *Clostridium botulinum* type E after an irradiation dose of 0.3 Mrad. J. Food Prot. 46:12-15.
- Fisher, D. A., and I. J. Pflug. 1977. Effect of combined heat and radiation on microbial destruction. Appl. Environ. Microbiol. 33:1170-1176.
- Hanis, T., P. Jelen, J. Klir, B. Mnukova, and M. Pesek. 1989. Poultry meat irradiation - effect of temperature on chemical changes and inactivation of microorganisms. J. Food Prot. 52:26-29
- Heath, J. L., S. L. Owens, S. Tesch, and K. W. Hannah. 1990. Effects of high-energy electron irradiation of chicken meat on *Salmonella* and aerobic plate count. Poult. Sci. 69:150-156.
- Huhtanen, C. N., R. K. Jenkins, and D. W. Thayer. 1989. Gamma radiation sensitivity of *Listeria monocytogenes*. J. Food Prot. 52:610-613.
- King, B. L., and E. S. Josephson. 1983. Action of radiation on protozoa and helminths. p.245-267. *In* Josephson and M.S. Peterson (eds), Preservation of Food by Ionizing Radiation, Vol. 2, E.S. CRC Press, Boca Raton, Florida.
- Lambert, A. D., J. P. Smith, and K. L. Dodds. 1991a. Combined effect of modified atmosphere packaging and low-dose irradiation on toxin production by *Clostridium botulinum* in fresh pork. J. Food Prot. 54:94-101.
- Lambert, A. D., J. P. Smith, and K. L. Dodds. 1991b. Effect of headspace CO₂ concentration on toxin production by *Clostridium botulinum* in MAP, irradiated fresh pork. J. Food Prot. 54:588-592.
- Lambert, A. D., J. P. Smith, and K. L. Dodds. 1991c. Effect of initial O₂ and CO₂ and low-dose irradiation on toxin production by *Clostridium botulinum* in MAP fresh pork. J. Food Prot. 54:939-944.
- Lamuka, P. O., G. R. Sunki, D. R. Chawan, D. R. Rao, and L. A. Shackelford. 1992. Bacteriological quality of freshly processed broiler chickens as affected by carcass pretreatment and gamma irradiation. J. Food Sci. 57:330-332.
- Lebepe, S., R. A. Molins, S. P. Charoen, H. Farrar IV., and R. P. Skowronski. 1990. Changes in microflora and other characteristics of vacuum-packaged pork loins irradiated at 3.0 kGy. J. Food Sci. 55:918-924.
- Mattison, M. L., A. A. Kraft, D. G. Olson, H. W. Walker, R. E. Rust, and D. B. James. 1986. Effect of low dose irradiation of pork loins on the microflora, sensory, characteristics and fat stability. J. Food Sci. 51:284-287.
- Mulder, R. W. A. W. 1984. Ionizing energy treatment of poultry. Food Technol. Aust. 36(9):418-420.
- Pallas III, J. E., and M. K. Hamdy. 1976. Effects of thermoradiation on bacteria. Appl. Environ. Microbiol. 32:250 256.

- Palumbo, S. A., R. K. Jenkins, R. L. Buchanan, and D. W. Thayer. 1986. Determination of irradiation D-values for *Aeromonas hydrophila*. J. Food Prot. 49:189-191.
- Schaffner, D. F., M. K. Hamdy, R. T. Toledo, and M. L. Tift. 1989. Salmonella inactivation in liquid whole egg by thermoradiation. J. Food Sci. 54:902-905.
- Shamsuzzaman K. 1988. Effects of combined heat and radiation on the survival of *Clostridium sporogenes*. Radiat. Phys. Chem. 31:187-193.
- Stekelenburg, F. K. 1990. Irradiation of pre-packaged sliced cooked meat products with low and normal sodium content. Int. J. Food Microbiol. 10: 23-32.
- Tarkowski, J. A., S. C. C. Stoffer, R. R. Beumer, and E. H. Kampelmacher. 1984a. Low dose gamma irradiation of raw meat. I. Bacteriological and sensory quality effects in artificially contaminated samples. Int. J. Food Microbiol. 1:13-23.
- Tarkowski, J. A., S. C. C. Stoffer, R. R. Beumer, and E. H. Kampelmacher. 1984b. Low dose gamma irradiation of raw meat. II. Bacteriological effects on samples from butcheries. Int. J. Food Microbiol. 1:25-31.
- Thayer, D. W., V. Lachica, C. N. Huhtanen, and E. Wierbicki. 1986. Use of irradiation to ensure the microbiological safety of processed meats. Food Technol. 40(4):159-162.
- Thayer, D. W., and G. Boyd. 1991a. Effect of ionizing radiation dose, temperature, and atmosphere on the survival of *Salmonella typhimurium* in sterile, mechanically deboned chicken meat. Poultry Sci.70:381-388.
- Thayer, D. W., and G. Boyd. 1991b. Survival of Salmonella typhimurium ATCC 14028 on the surface of chicken legs or in mechanically deboned chicken meat gamma irradiated in air or vacuum at temperatures of -20 to +20°C. Poult. Sci. 70:1026-1033.
- Thayer, D. W., S. Songprasertchai, and G. Boyd. 1991. Effects of heat and ionizing radiation on *Salmonella typhimurium* in mechanically deboned chicken meat. J. Food Prot. 54:718-724.
- Urbain, W. M. 1983. Radurization and radicidation of meat and poultry. Ch. 1. In Josephson and M.S. Peterson (eds), Preservation of Food by Ionizing Radiation, Vol. 2, E. S. CRC Press Inc. Boca Raton, Florida.
- USDA 1985. Irradiation in the production, processing and handling of food. Federal Register 50:29658.
- USDA 1986. Irradiation in the production, processing and handling of food. Federal Register 51:13376.
- 37 . USDA 1987. Irradiation in the production, processing and handling of food. Federal Register 52:5450.
- USDA 1990. Irradiated food production, processing, and handling lonizing radiation control of food-borne pathogens in poultry. Federal Register 55:18538, 19701.
- Varabioff, Y., Mitchell G.E., and Nottingham, S.M. 1992. Effects of irradiation on bacterial load and *Listeria monocytogenes* in raw chicken. J. Food Prot. 55:389-391.
- Wills, P.A., Macfarlane, J.J., Shay, B.J., and Egan, A.F. 1987. Radiation preservation of vacuum-packaged sliced corned beef. Int. J. Food Microbiol. 4:313-322.

Please circle No. 197 on your Reader Service Card See us at the 1993 IAMFES Annual Meeting, Booth #53



It replaces fixed length capillary sensing with two fully electronic sensors and flexible interconnecting cables. It offers built in temperature compensation to 300°F for stable output signals and minimum deviation, as well as interchangeable sensors for even greater flexibility and reduced sensor inventory. This unit offers a wide variety of fittings and adapters for easy retrofitting, easy field calibration, 4-20mA outputs, and its full range capability eliminates all range options. For more information and complete specifications tear out this ad, check the box below and fax it to us.

Name

Company

Address

City - State - Zip Code

Your Fax Number



Fax me



Make Your Residue Screening a SNAP[™]



Introducing the new SNAP[™] Beta-Lactam screening test from IDEXX Laboratories. With three basic steps and results in less than 10 minutes, SNAP[™] Beta-Lactam is *the* simplest, most convenient, and easiest-to-use answer to antibiotic residue screening.

> Put the latest technology in Beta-Lactam residue screening at your fingertips in a SNAP[™].



IDEXX Laboratories, Inc. One IDEXX Drive, Westbrook, ME 04092 800-548-6733

404 DAIRY, FOOD AND ENVIRONMENTAL SANITATION/JULY 1993

061.05.E-F

Dairy, Food and Environmental Sanitation, Vol. 13, No. 7, Pages 405-407 (July 1993) Copyright©, IAMFES, 200W Merle Hay Centre, 6200 Aurora Ave., Des Moines, IA 50322

Custard's Last Stand

Dr. David E. Kaplan, C.H.O., R.S., P. O. Box 674, Avon, MA 02322

Here we go again.....trying to educate those in the retail food business about proper handling and storage practices of that delectable, savory, scrumptious, and seemingly innocuous organoleptical wonder.....the classic custard pie. You know, the one that was fresh baked from frozen today, or yesterday, or several days ago, and left out on display at room temperature for consumers to purchase. There are also others that are equally luscious....the ones already baked and shipped to the supermarkets in non-refrigerated trucks.

We all know the ever-present potential for problems associated with custard pies and their cousins. These indeed have had an excellent track record for nurturing the growth of organisms responsible for foodborne illness. Chief among these culprits are staphylococcus and salmonella. Food products frequently involved in staph intoxications include custards and pastry fillings. Lightly cooked foods containing eggs and egg products are implicated in outbreaks of salmonellosis. (1)

WHAT EXACTLY IS CUSTARD?

Webster defines custard as a sweetened mixture of milk and eggs that is baked, boiled, or frozen. Custard has been around for many years and has been recognized as a product requiring proper serving and storage temperatures. Almost 30 years ago, Ehlers (2) indicated that custard and custardlike products are frequently involved in disease outbreaks and should be cooled to 40°F within one hour after preparation. They should not be taken from refrigeration exceeding one hour for display. Furthermore, all such products should be destroyed if they are over one day old. Exceptions are for hot custard which must be kept at a serving temperature above 150°F. According to Salvato (3), custard-filled pies, puffs, eclairs, and similar pastries, to be considered safe, should be cooled to 45°F within one hour after heating and maintained below 45°F. Today, outbreaks are probably less frequent due to a combination of better handling and packaging, as well as luck. However, the prospect of illness still remains.

SURVIVAL OF THE FITTEST

Basic microbiology teaches us that spores may survive extreme conditions of heat and freezing. Vegetative cells are capable of reproducing, unlike spores. Vegetative bacteria may be destroyed by high temperatures, but are also more resistant to low temperatures. Some may even survive freezing as well. (4) When heat is applied to custard in the pie-baking process, it does not matter whether or not the product was frozen. One can readily see the problem in basic sanitation which includes handling.

POTENTIALLY HAZARDOUS FOODS

According to CMR 105 590.001 of the Massachusetts State Sanitary Code (5), custard products are considered to be PHF's because they are 1) capable of supporting microbial growth and 2) have been heat treated during the cooking process. In a recent conversation with FDA, this was further clarified by indicating that although vegetative cells may be destroyed, spore-formers are not. Additionally, there is no laboratory data or evidence from manufacturers to prove that custard pies are not PHF's. Manufacturers have not submitted any valid evidence that have clearly demonstrated that these products have pH's < 4.6 or < $0.85a_{w}$.

Several years ago, one local health department challenged a well-known pie company by asking them to submit evidence that their products had the above pH and water activity parameters and were therefore not PHF's. Unable to do so, the products were banned from sales in that town. Another baker of pastry style products also failed to demonstrate this and subsequently had to keep its products either hot or cold.

WHY ALL THE FUSS?

During a routine inspection of a supermarket, I observed 23 custard pies stacked three deep on a display counter in front of the bakery. The manager seemed to feel that the health risk was none-existent because the pies were made with what he termed "non-fresh" eggs. Furthermore, the practice of non-refrigerated storage and display had been an on-going practice for as long as he could remember. One might get the feeling that a special "grandfathering arrangement" had been instituted here, since the practice was well established.

At another location of the same supermarket chain, bakery personnel were not sure how long the custard pies had been on display at room temperature. After persistent questioning, it was determined that about one hour had elapsed from cooling to display. Needless to say, I ordered the products in both stores refrigerated. My curiosity about storage and display in stores beyond my jurisdiction led me to observe similar results in other supermarkets, as well as several smaller independent grocery stores.

It is quite obvious that this practice is widespread. In larger stores, pies are shipped frozen and then baked on the premises. An interesting observation was made when the store-baked frozen pies were not refrigerated, but the delivered commercially baked products were. In three other stores, the exact opposite occurred. Adding insult to injury, I found that those commercially baked products which are shipped in non-refrigerated trucks, travel several days in varying ambient temperatures. After unloading, the pies sit for additional amounts of time and are never placed under refrigeration.

Managers, bakery department personnel, and buyers, need to be educated. Responses for justifying non-refrigeration included package labels listing preservatives, "strong cartons", plastic wrap, and expiration date labels. One store had a label on a pie box indicating a two-day shelf life and stamped "refrigerate after opening". Obviously this carton was not hermetically sealed to achieve and maintain commercial sterility under non-refrigerated storage and distribution. Thus the consumer may be purchasing a product which has been on the shelf for a maximum of two days thinking that bacterial growth will be stopped by placing the pie in the refrigerator after opening the carton. Well, we all know the answer to that one.

Other store managers seem to have great faith in preservatives and feel that this justifies leaving custard pies at room temperatures. While it is not the intent of this article to discuss the chemistry and vast numbers of food additives, it is beneficial to mention the ones most commonly appearing on pie labels. Some manufacturers list additives without indicating whether these are in the crust or the filling. The bottom line is whether or not these additives effectively inhibit the growth of staphylococcus and salmonella organisms in a non-refrigerated PHF ... the very egg custard filling itself. And if they do, for how long and under what conditions? Table 1 (6) shows four common additives, their types, and specified uses and restrictions. These additives can also be found in food products other then those listed. Table 2 (7) also shows three common types and their uses. Similar descriptions can be found in 21 CFR CH.1 (4-1-91) Edition (8), U.S. Food and Drug Administration, HHS.

Table 1. Selected Food Additives, Types, and Specified Uses or Restrictions

ADDITIVE	TYPE	SPECIFIED USES /RESTRICTIONS
Potassium Sorbate	Preservative	Cheese
Sodium Benzoate	Preservative	Fruit Preserves Oleomargarine Artificially Sweetened Fruit, Jelly & Preserves
Sodium Proprionate	Preservative	Bakery Products Fruit Jelly Cheeses
Sodium Tripolyphosphate	Miscellaneous	Food Starch Modifier

406 DAIRY, FOOD AND ENVIRONMENTAL SANITATION/JULY 1993

Table 2. Three Common Additives and Their Respective Types and Uses

Potassium Sorbate	Antimicrobial	Flavoring Agent pH Control Agent for Baked Goods, Fillings, Puddings, Syrups
Sodium Benzoate	Antimicrobial	Flavoring Agent
Sodium Proprionate	Antimicrobial	Used in Flour Flavoring Agent in Baked Goods

REGULATORY COMPLIANCE

105 CMR 590.003 (A) 2 (9) states that "the temperature of a PHF shall be 45°F or below", and section 590.006 (A) (10) states that "PHF's shall be held at an internal temperature of 45° F or below." No observations anywhere indicated full compliance.

Massachusetts considers custard pies as PHF's and refrigeration is required. Responsibility for enforcement is left to local boards of health. Maine and New York allow up to two days of no refrigeration. However, New York regulations are vague. California also has unclear requirements. In New Hampshire and Rhode Island refrigeration is the rule. In other states, where ambiguity and vagueness occur, the state sets the policy, and whether or not enforcement takes place locally is not clear.

CONSERVATIVE APPROACH FOR SAFETY

In light of the unsubstantiated and unsupported documentation that custard pies are not PHF's, it is suggested that a conservative and preventive approach be undertaken. Don't accept excuses for non-refrigeration such as "we don't have room""no one ever got sick as far as I know"....."the pies have preservatives in them".....and "we've always done it this way." Insist upon refrigeration, and if necessary ask the management to obtain valid data from the manufacturer that has been submitted to FDA. That should be sufficient.

THE SOLUTION

There is hope, and light is at the end of the tunnel. One large supermarket chain has taken the initiative to minimize a health risk. A clearly visible black and white large print sign in their bakery departments now reads "CUSTARD PIES ARE NOW LOCATED IN THE SELF-SERVICE REFRIGERATOR SECTION". Such a simple solution!

REFERENCES

- Applied Foodservice Sanitation, Educational Foundation of the National Restaurant Association, 1985
- Victor M. Ehlers and Ernest W. Steel, Municipal and Rural Sanitation, 6th Ed., McGraw Hill, 1965
- Joseph A. Salvato Jr., Environmental Engineering and Sanitation, 4th Ed., John Wiley & Sons, 1992
- 4. Applied Foodservice Sanitation
- 5. 105 CMR 590.001, Massachusetts State Sanitary Code for Food Establishments, Article X


- Food Additives Status List, U.S. FDA, Inspections Operations Manual,1-31-92, Publication (TN-92-2)
- Food Chemical News, Inc., 1101 Pennsylvania Avenue, SE Washington, DC. 20003, January 6,1992; January 22, 1990; May 11, 1987
- 8. 21 CFR CH.1.(4-1-91 Edition) FDA, HHS
- 9. 105 CMR 590.003 (A) 2
- 10. 105 CMR 590.006 (A)

Dr. David E. Kaplan is a practicing Commonwealth of Massachusetts Board-Certified Public Health Officer and Registered Sanitarian. He was the former HSA V Regional Coordinator of Health Promotion Sciences for the Massachusetts Department of Public Health and served as consultant to the Department's Division of Environmental Epidemiology and Toxicology.

Please circle No. 202 on your Reader Service Card See us at the 1993 IAMFES Annual Meeting, Booth #40 IAMFES Sustaining Member




Please circle No. 134 on your Reader Service Card See us at the 1993 IAMFES Annual Meeting, Booth #31



Please circle No. 213 on your Reader Service Card

Please circle No. 233 on your Reader Service Card



News



Michael Brodsky

IAMFES Secretary Winner

Michael Brodsky, through the vote of the IAMFES membership, will begin his term on the IAMFES Executive Board in August, 1993.

Michael graduated from the University of Toronto in 1967 with a B.Sc. He continued his studies at the School of Hygiene in Toronto and obtained a Diploma in Bacteriology in 1968 and his Masters Degree in Microbiology in 1971. Michael was certified as a Specialist in Public Health and Medical Laboratory Microbiology by the American Academy of Microbiology in 1975 and as a Registered Microbiologist in Food, Dairy and Sanitary Bacteriology by the Canadian College of Microbiologists in 1980.

Following graduation, Michael was hired by the Laboratory Services Branch of the Ontario Ministry of Health and was appointed as a Research Scientist in Environmental Bacteriology in 1972. In 1979, Michael became Head of the Antigen-Antisera Production Unit in the Central Public Health Laboratory in Toronto until his venture into private business in 1980.

In 1982, the Government of Ontario made Michael an offer he could not refuse. He accepted the position of Chief, Environmental Bacteriology for the Ministry of Health. He recently also assumed responsibility for Microbiological Support Services and Animal Unit.

In addition to his position with the Laboratory Services Branch, Michael has developed a short course "Quality Assurance for Microbiology Laboratories" which he teaches under the auspices of AOAC International. Michael continues to take an active role in a number of professional associations and has recently served as President of the Ontario Food Protection Association; Local Arrangements Chair for IAMFES '92; and Chairperson of the Official Methods Board of AOAC International. He is also involved with and chairs many other internal and external scientific advisory committees. Michael has published more than 30 scientific papers, has developed and chaired many scientific seminars and symposia and has given numerous presentations to both the international scientific community and the community-at large.

New Forms Help Dairy Producers with Mastitis Treatment Records

Many dairy producers can achieve better mastitis control and improved milk quality by using new drug treatment record forms that are now available. The forms are designed to make it easier to keep drug treatment records, says Jeff Reneau, dairy scientist with the University of Minnesota's Extension Service.

The forms are contained in a booklet called the "Clinical Mastitis Evaluation and Treatment Record." The booklet is available free to veterinarians, county extension agents and dairy field plant representatives. The mastitis committee of the American Association of Bovine Practitioners developed the booklet, and The Upjohn Company is funding its printing and distribution.

The booklet is designed so the forms it contains can be copied. Producers can keep copies at the farm in either a three-ring notebook or in plastic spiral binders.

"The current federal Pasteurized Milk Ordinance (PMO) requires producers to keep records on all drug treatments," says Reneau. "However, such records also provide much needed insight into better control and prevention of clinical mastitis."

The new booklet contains four forms: Daily Treatment Record, Individual Cow Drug Treatment and Residue Test Record, Clinical Mastitis Evaluation, and Key: Individual Cow Treatment Record.

To obtain copies of the new forms, contact your veterinarian, county extension agent or dairy plant field representative.

For more information please call Jeff Reneau at (612)624-4995.

International Conference to Explore Mexican Frozen Food Market

The International Frozen Food Association (IFFA) will host "The Emerging Mexican Frozen Food Market — A Guide to Doing Business in Mexico," November 14-16, 1993 at the Stouffer Presidente Hotel in Mexico City, Mexico.

IFFA is the international organization dedicated to advancing the interests of the frozen food industry worldwide. Its members include frozen food processing companies, associations, individuals and suppliers who work together to maintain open communications on trade, technology, legislation and regulation. The Mexican market is one aspect of IFFA's mission to promote the worldwide use of frozen foods.

"The conference will bring together industry leaders from around the world for the first and most comprehensive overview of the marketing opportunities in North America's rapidly emerging and newest market for frozen foods," said IFFA President Edward H. Coale. Coale also believes the conference is crucial because it will examine the market within the context of recent developments in the North American Free Trade Agreement (NAFTA).

The conference sessions will address Mexico's business environment, consumer attitudes and company case studies. Hands-on sessions will explore the critical issues that affect this market, including government/business partnerships, consumer trends, marketing and business climates, and NAFTA.

"The conference programs will serve as a catalyst for new opportunities — a forum for sharing vision and building partnerships," said Keith Klingenberg, president of The TLC Group, Inc. and conference participant.

Lily Noon, president of Noon International, Inc., also believes the conference will play a critical role in the development of this emerging market.

"Attending the upcoming conference will help to dispel many of the misconceptions about doing business in Mexico," she said.

Mexican government officials, experts in the field of marketing and economics, and individuals involved in processing, distributing and selling frozen foods at the retail and foodservice levels will be featured sources of information.

Many industry leaders already are planning to take advantage of this unique opportunity to explore the new Mexican market for frozens.

"We view Mexico as our number one near-term opportunity and plan to take advantage of programs such as the IFFA Mexican Conference to help us maximize that opportunity," said Victor J. Sossi, vice president international, ConAgra Frozen Foods.

"This IFFA Conference is a perfect opportunity in assisting frozen food executives to better understand the dynamics of Mexico's frozen market," agreed F. Stanley Sena, senior vice president, Americold Corporation.

The conference also includes a tour of the Perinorte project, a new development destined to become a major distribution center in Mexico City. The project includes a 900,000 square foot warehousing complex and a retail mall in which Mexico's largest supermarket — Gigante — is the anchor store. Toll roads are under construction that will connect the Perinorte project to other metropolitan areas of Guadalajara and Toluca.

Participants also will have the opportunity to explore some of Mexico City's retail food stores.

For more information on the 1993 IFFA Conference, call Kimberly Huston, IFFA's deputy director general, at (703)821-0770.

Somatic Cell Count Limit for Grade A Milk will Drop July 1

Data collected by the University of Minnesota suggest that most of the state's dairy herds are already meeting a tougher federal standard for somatic cell count (SCC) in Grade A milk that will take effect soon. The legal SCC limit for Grade A milk will drop from one million to 750,000 on July 1 of this year, says Jeff Reneau, dairy scientist with the University of Minnesota's Extension Service.

410 DAIRY, FOOD AND ENVIRONMENTAL SANITATIONIJULY 1993

High levels of somatic cells in milk result when white blood cells enter the cow's udder to combat infection. The number of somatic cells monitors the degree of subclinical mastitis in a herd.

"As of July 1, any Grade A herd with three of the last five somatic cell counts greater than 750,000 will be degraded to Grade B," says Reneau. "Grade B producers are exempt from the 750,000 standard for now. The legal bulk tank SCC for Grade B producers will remain at one million. Grade A herds that are degraded to Grade B status will have to re-apply and have a full inspection to be reinstated to Grade A status."

Only milk from Grade A herds can be processed for sale as fluid milk for drinking. Milk from Grade B herds is used to manufacture dairy products such as cheese and ice cream.

Jerry Hammond, University of Minnesota agricultural economist, checked the milk price differential between Grade A and Grade B herds for March of this year. During March, Minnesota dairy producers with Grade B herds received about \$1.03 per hundredweight less for their milk than producers with Grade A herds. That differential amounts to \$643.75 per month or \$7,725 per year for a 50cow herd averaging 15,000 pounds of milk per cow per year.

There is no way to determine the exact number of Minnesota dairy herds that will be affected by the new SCC standard. However, the University of Minnesota has been collecting SCC data on herds enrolled in the state's Dairy Herd Improvement Association (DHIA), and will continue to do so through the end of 1993. There are currently 6,252 Minnesota herds enrolled in DHIA, or about 45 percent of all the dairy herds in the state. Minnesota DHIA herds represent 337,176 cows, a little over half of all the dairy cows in the state.

"A total of 5,756 DHIA herd somatic cells counts were analyzed between March 23 and April 22 of this year," says Reneau. "During this one month period, 345 DHIA herds, or 6 percent, were above the 750,000 level on test day. The test day level is compiled from individual samples taken from all lactating cows in the herd. Thus, the test day level may be higher than the actual bulk tank SCC for 'shipped milk' on that corresponding day. That's because milk from certain high SCC cows may not be included in the bulk tank for shipping."

Reneau notes that for those herds consistently over 750,000 in SCC, there is still time to comply with the new standard before July 1.

For more information please call Jeff Reneau at (612)624-4995.

New Book Investigates Capillary Gas Chromatography in Food Control and Research

Capillary gas chromatography now offers food analysts and researchers many advantages in speed, accuracy and diversity of findings.

A new book, *Capillary Gas Chromatography in Food Control and Research*, provides a guide and reference to capillary gas chromatography analysis of food, food components, and trace and ultratrace contaminants.

Edited by Dr. Reiner Wittkowski, Max von Pettenkofer-Institute, Federal Health Office, Germany, and Dr. Reinhard Matissek, Institute of Food Chemistry, Federal Association of the Confectionery Industry, Germany, the book provides a comprehensive survey of capabilities, applications and new developments for all types of food and food-related analysis.

Each chapter in the book is written by a specialist on the topic discussed and contains many tables and figures, giving illustrative examples of quantitative output. While fundamentals and theoretical background are presented, the emphasis is on practical problem solving in a wide range of applications.

This new book will be a valuable aid to food scientists and chemists, food technologists, analytical chemists, and those in related fields such as toxicology and medicinal chemistry.

> Listertest Beads

Please circle No. 199 on your Reader Service Card

Accurate, Listeria ve results in **24 hours** LISTERIA

IAMFES Sustaining Member

Contents of the book include: I. CAPILLARY GAS

CHROMATOGRAPHY: 1. Fundamental Aspects of Capil-

lary Gas Chromatography, 2. Separation System Considerations; II. ANALYSIS OF FOOD INGREDIENTS: 1.

Components of Foods with a High Carbohydrate Content,

2. Fats and Compounds in Fat-Containing Foods, 3. Aroma

Compounds, 4. Stereodifferentiation of Chiral Flavor and

Aroma Compounds, 5. High Molecular Weight Compounds;

III. ANALYSIS OF RESIDUES AND CONTAMINANTS:

1. Pesticide Analysis, 2. Contaminant Analysis, 3. Headspace

Reiner Wittkowski and Dr. Reinhard Matissek. ISBN: 1-56676-006-2, 1993, 380

pages, 6x9, softcover, \$75.00. Available from Technomic Publishing Company, Inc., 851 New Holland Avenue, Box 3535, Lancaster, PA 17604, U.S.A. Telephone: 717-

291-5609, FAX: 717-295-4538. A detailed brochure describing this book is available

Capillary Gas Chromatography in Food Control and Research. Editors: Dr.

Gas Chromatography of Highly Volatile Compounds.

No Prior Enrichment Needed

from the publisher upon request.

Know your product is Listeria-free the day after you make it. Be confident that your production environment is clean with Listertest from VICAM – the only test which gives you accurate, confirmed quantitative results within 24 hours.

Listertest eliminates enrichment which is not only time consuming, but can produce false negatives if the Listeria are killed by harsh selective agents. And, Listertest won't produce false positives either eliminating the need and cost of confirmation. In our test, live Listeria are bound to antibodies on microscopic magnetic beads. These beads

are then isolated from the rest of the food / environmental sample, and live Listeria are confirmed immunologically and biochemically. All in 24 hours.

Best of all, because the test is simple, it can be run in house. No other Listeria test is this fast, simple, sensitive, or competitively priced.

LISTERIA BOUND TO BEADS BOUND IS THE BY ARE ISOLATED BY MAGNETS

MAGNET

So, for more information, give us a quick toll-free call at 800-338-4381 (in Massachusetts, call 617-926-7045) and we'll respond even faster than our test.

WATERTOWN, MA 02172

See us at the 1993 IAMFES Annual Meeting, Booth #29

DAIRY, FOOD AND ENVIRONMENTAL SANITATION/JULY 1993 411



Updates . .

THIRTEENTH FOOD MICROBIOLOGY SYMPOSIUM

Current Concepts in Foodborne Pathogens and Rapid and Automated Methods in Food Microbiology

October 27-29, 1993

University of Wisconsin-River Falls River Falls, WI 54022

Speakers:

- Pierre Colin, Centre Nationale D'Etudes Veterinaires et Alimentaires Ploufgran, France
- · Peter Slade, Campbell Soup Co., Cambden, NJ
- Reginal Bennett, Food and Drug Administration, Washington, DC
- Richard Whiting, USDA-ERRC, Phildadelphia, PA
- John Luchansky, Food Research Institute, University of Wisconsin-Madison, Madison, WI
- Anne Marie McNamara, USDA-FSIS, Washington, DC
- Daniel Y. C. Fung, Kansas State University, Manhattan, KS

Plus.....

A Workshop* on Rapid Methods for Detection and Characterization of Foodborne Pathogens and Toxins

Unipath-Oxoid, Gene-Trak, BioControl, Organon Teknika, International BioProducts (Tecra), Spiral Biotech, Radiometer-Malthus, bioMérieux-Vitek, Integrated Biosolutions (Lumac), Promega, Vicam, 3M/ Petrifilm, Perkin-Elmer

The registration fees are: \$275 Regular Registration; \$225 Government/Academia; \$50 Graduate Student and \$25 Banquet only.

For more information please contact Dr. Purnendu C. Vasavada, Department of Animal and Food Science, University of Wisconsin - River Falls, River Falls, WI 54022; Phone: (715)425-3150, FAX (715)425-3785.



Announces the Availability of the

Procedures to Implement the Hazard Analysis at Critical Control Point (HACCP) System Manual

This manual, the latest in a series of procedural manuals developed by the **IAMFES Committee on Communicable Diseases Affecting Man**, provides vital information, including, procedures to:

•Implement the HACCP System •Analyze Hazards and Assess Risks •Determine Critical Control Points •Monitor Critical Control Points •Collect Samples •Test Samples for Pathogens •Evaluate Processing Systems for Hazards •Diagram Processing Systems •Measure Time-Temperature Exposure of Foods •Conduct Experimental Studies •Measure pH •Measure Water Activity, etc.

For Order Information, Contact IAMFES at 800-369-6337 (U.S.), 800-284-6336 (Canada) or FAX 515-276-8655

^{*}Additional speakers and companies will be identified in the final program



Learn what's new from around the world at Food & Dairy EXPO '93.

From October 16-19, the Georgia World Congress Center in Atlanta, Georgia, will be the "marketplace to the world" with 500 exhibits featuring innovative ideas for the food, dairy, beverage and related sanitary process industries.

And with Technology Workshops on the exhibit floor, the hugely popular Food MegaTrends seminars and the new "Innovations in Ingredients" showcase, you'll find more reasons than ever to visit the show that has everyone talking. To make your reservations, or for more information, mail or fax the attached coupon.

NAME				
-				
TITLE				
	OMPANY			
IDY				
	DDRESS		CITY	
STAT	E ZIP	С	OUNTRY	

Federal Register

Department of Health and Human Services

Food and Drug Administration

Lead-Soldered Food Cans

Agency: Food and Drug Administration, HHS

Action: Proposed Rule

Summary: The Food and Drug Administration (FDA) is proposing to prohibit the use of lead solder in cans that contain food. This prohibition, if adopted, will apply to both domestic and imported foods. While the agency is also proposing to find that a prior sanction exists for the use of lead solder in food cans, FDA tentatively concludes that available toxicological and lead exposure data demonstrate that this use of lead solder may be injurious to health. Exposure to very low lead levels has been associated with adverse health effects in fetuses, infants, and children. Moreover, the current daily dietary lead intakes of infants and children approach or may exceed the provisional total tolerable intake level (PTTIL) that the agency has established for lead for these population groups. Therefore, because the use of lead solder in food cans has been found to add lead to food, FDA is proposing not to codify in its regulations the prior sanction for this use of this ingredient. FDA is also responding to a citizen petition requesting that the agency require that warning labels be placed on food cans that contain lead solder.

Elsewhere in this issue of the Federal Register, the agency is announcing the withdrawal of a proposal that would have set a tolerance for lead in evaporated milk and evaporated skim milk packaged in lead-soldered cans.

Dates: Written comments by August 20, 1993. Proposed compliance date for all affected products initially introduced or initially delivered for introduction into interstate commerce is 6 months after date of publication of the final regulation in the Federal Register.

Addresses: Submit written comments to the Dockets Management Branch (HFA-305), Food and Drug Administration, rm. 1-23, 12420 Parklawn Dr., Rockville, MD 20857.

For Further Information Contact: Sandra L. Varner, Center for Food Safety and Applied Nutrition (HFF-335), Food and Drug Administration, 200 C St. SW, Washington, DC 20204, 202-254-9511.

Federal Register/Vol. 58, No. 117/Monday, June 21, 1993/Proposed Rules

Department of Health and Human Services

Food and Drug Administration

Food Labeling: Nutrient Content Claims and Health Claims; Restaurant Foods

Agency: Food and Drug Administration, HHS

Action: Proposed Rule

Summary: The Food and Drug Administration (FDA) is proposing to amend its food labeling regulations by removing the provisions that exempt restaurant menus from the requirements for how nutrient content claims and health claims are to be made. The agency is also proposing to modify the provisions that delay the effective date of these regulations for small restaurant firms for 1 year. FDA is proposing these actions following a reconsideration of the provisions in question.

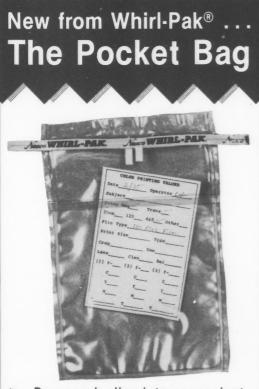
Dates: Written comments by August 16, 1993. The agency proposes that any final rule that may issue based on this proposal become effective 4 months after the date of publication of the final rule in the Federal Register except as may be otherwise specified in the text of §§ 101.10, 101.13(q)(5), and 101.14(d)(2)(vii)(B) and (d)(3).

Addresses: Submit written comments to the Dockets Management Branch (HFA-305), Food and Drug Administration, rm. 1-23, 12420 Parklawn Drive, Rockville, MD 20857.

For Further Information Contact: F. Edward Scarbrough, Center for Food Safety and Applied Nutrition (HFS-150, Food and Drug Administration, 200 C St. SW, Washington, DC 20204, 202-205-4561.

Federal Register/Vol. 58, No. 113/Tuesday, June 15, 1993/Proposed Rules

Please circle No. 139 on your Reader Service Card See us at the 1993 IAMFES Annual Meeting, Booth #69




- Paperwork slips into convenient outside pocket
- Keeps sample information close at hand
- No labels to bother with
- 24 oz. bag has wide range of uses
- Patented "PUNCTURE PROOF TABS"
- Sterility documentation for every box

To receive your FREE copy of NASCO's Sampling Products Catalog, write Dept. WL307, or call our toll free number.



Please circle No. 203 on your Reader Service Card



Well...maybe not that fast. But when traditional tests for the presence of *E. coli* often take a week or longer, Marcor's overnight MUG (4-Methylumbelliferyl- β -D-glucuronide) testing reagent seems awfully fast.

How does it work? Almost all strains of *E. coli* produce β -glucuronidase, an enzyme which hydrolyzes MUG. The result is 4-methylumbelliferone, a fluorogenic product which can be easily detected under long wave UV or 366-nm light. When MUG is incorporated into a modified MacConkey Agar or Lauryl Sulfate Broth, seeded with a single *E. coli* cell, fluorescence is usually detectable in 12 to 20 hours.

Plan now for future QC speed and economy. Perform both gas production and fluorescent tests simultaneously, and compare the results. For recommended test procedures and complete product specification, Marcor is just a phone call away.



108 JOHN STREET HACKENSACK, NJ 07601-4130 201-489-5700 TELEX: 710 980 5131 MARCORDEV HAK FAX: 201-489-7357

IAMFES Sustaining Member

DAIRY, FOOD AND ENVIRONMENTAL SANITATION/JULY 1993 415



IAMFES Sustaining Member

See us at the 1993 IAMFES Annual Meeting, Booth #66



Please circle No. 222 on your Reader Service Card

If you're treating your drains, you're only treating one of your problems.

An environmental sanitation breakthrough.

Environmental sanitation specialists now have a tool for managing continuous drain and condensate water problems. WestAgro's Clean Front[®] lodine Blocks slowly release complexed iodine, surfactants and additives to clean and deodorize plant drains. But these little tablets can also cure stubborn problems in warmers, coolers and other hard to treat areas – they're easy to use, effective and economical.

USDA authorized.

Clean Front lodine Blocks are authorized by the United States Department of Agriculture for use in federally inspected food and beverage plants. And while this advanced technology is unique, it is only a small part of WestAgro's complete environmental sanitation program. For a detailed analysis of your sanitation program or for a free sample of Clean Front lodine Blocks, call us at (816) 891-1600.



Chemical Sanitation Products Division 11100 N. Congress Avenue Kansas City MO 64153 (816) 891-1600 FAX: (816) 891-1606

HAZCON-Based Total Quality Management

Hazard and Quality-Assured Recipe Development for Chilled, Stored Foods (Part XV)

O. Peter Snyder, Jr., Ph.D. Hospitality Institute of Technology and Management, 830 Transfer Road, Suite 35, St. Paul, MN 55114

Introduction

There are two goals in recipe development. First, the process must meet minimum safety standards (not maximum standards, because maximum standards destroy food quality). Second, the food must meet specific customer needs and expectations better than competitive products.

The following considerations must be taken into account in developing a recipe process for a chilled food system.

- The recipe or formulation, as produced by specific equipment, must meet the expectations and requirements of the consumer better than competitive products.
- 2. The method of preparation must be feasible for adaptation to a chilled stored food system.
- Storage stability must be determined in terms of both sensory and microbiological quality as influenced by formulation, preparation method, packaging, storage temperature, and length of storage time.

Product Safety

Zero Risk

The primary concern of preparation and storage of products in a chilled food system is to "zero" the risk of pathogen growth and contamination and limit the rate of spoilage.

Hurdles

Scott (1989) discussed suitable combinations of growthlimiting factors at sub-inhibitory levels (hurdles) that can be devised to prevent the growth of certain microorganisms. Knowledge and use of a combination of hurdles or barriers for a variety of microorganisms is valuable in product development in allowing predictions of microbial stability and safety of food formulations. A combination of hurdles is particularly important with refrigerated foods, since storage temperature is frequently the primary hurdle, and temperature fluctuation and abuse is common. Other hurdles or barriers which are considered to be inhibitory are: modification of water activity with the addition of salt and sugar (sucrose); addition of chemical preservatives [i.e., butylated hydroxy anisole (BHA), tertiary butylhydroquinone (TBHQ), sodium nitrite]; addition of organic acids (e.g., lactic, citric, acetic and sorbic); addition of competitive bacteria and their metabolic by-products (i.e., lactic acid bacteria and production of lactic and acetic acid, and nisin); and modified atmosphere packaging (vacuum, CO2, N2).

Food Process Variables

Foods possess attributes that influence microbial growth These are: the chemical, physical, and biological characteristics such as nutrient composition of the food; natural antimicrobial factors in the food; and the pH, water activity (a_w) , and Eh (oxidation-reduction potential) of the food. Process factors also influence microbial survival and colonization. These factors include heating, irradiation, and even acquisition of microorganisms from contaminated equipment. Environmental factors such as storage temperature and/or atmosphere allow growth of particular microbial flora.

Recipe or Formulation Attributes

The recipe or formulation must produce a food product that provides consumer satisfaction for flavor, texture, aroma and appearance. It must provide a balanced nutrient profile whenever possible.

Cost

It must meet cost constraints. For example, in order to reduce the cost of many casseroles, soups, and stews, the protein ingredient such as meat, poultry, fish, or cheese can be reduced. A high quality product can still be achieved with the addition of lower priced ingredients such as vegetables, pastas, rice, legumes, and soy protein. When a major ingredient becomes too expensive, or if product quality decreases or is not acceptable, further recipe development must take place or another recipe should be substituted.

Employee Capability

Product preparation must be within the capabilities of the employees. Recipe flow diagrams can be used to optimize the safety and simplicity of preparation with the least number of ingredients and steps.

Chilled Food Recipe Development

Select a recipe or food formulation that has proven to be well liked for its sensory characteristics for a number of years, or use a new recipe or formulation that has been given an acceptable sensory evaluation by an employee-customer/ consumer panel.

Small Scale Testing

The recipe or formulation must be **carefully tested on** a small scale. All ingredients must be converted to weight

DAIRY, FOOD AND ENVIRONMENTAL SANITATION/JULY 1993 417

percent. Product temperatures must be carefully monitored and recorded. This includes temperatures of ingredients, time and temperature during heating process, time and temperature during chilling process, as well as time and temperature for storage. Aerobic plate counts (APC) should be taken at critical steps in the process. These counts can be used as microbiological control standards for safety improvement and quality stability of the process.

Information from small scale laboratory preparation must be applied and redefined for large scale production in kettle cookers and tank chillers. For example, cheese sauce produced in 1-gallon quantities in the laboratory within 20 minutes will have a different flavor and texture when compared to cheese sauce prepared in the kettle cooker requiring 45 minutes preparation time. The laboratory process must duplicate exactly the time-temperature process when the recipe is expanded.

Ingredient Specifications

Food ingredient specifications must be determined. For example, specifications should be written for percent solids in tomato sauce, grade of meat, type and size of potatoes to use in stew. Writing specifications for ingredients ensures uniform quality and sensory attributes from batch to batch. Once the specifications are set, ingredients with even slightly changed specifications cannot be used without testing.

Microbiological Specifications

Microbiological specifications must be written for ingredients so that the microbial quality of products can be controlled. **Microbial levels** of ingredients for the production of quality products should be as follows:

Raw meat, poultry and fish	< 10,000 APC/gram < 100 coliform/gram < 10 Escherichia coli/gram < 100 Staphylococcus aureus/gram
Vegetables, fresh	< 10,000 APC/gram
Dried ingredients	< 10,000 APC/gram (APC = aerobic plate count)

Preparing products from ingredients of specified microbial quality is one way of delaying spoilage and preventing foodborne illness hazards. The fewer the spoilage organisms in the food, the better is the quality. The fewer the pathogens, the less risk if there is a small deviation in cooking process or pasteurization.

Factors for Improved Quality Assurance and Shelf Life Extension

As covered by Scott (1989), chilled foods should have a combination of hurdles (barriers) to control pathogenic and spoilage microbial growth during storage. If products have received a *Salmonella* spp. 7D pasteurization, the vegetative cells of pathogens will have been adequately reduced in number. However, spores of both pathogenic and spoilage microorganisms will survive and will have the potential for outgrowth if environmental conditions (temperature, pH, a_w , Eh) and time permit growth during storage, distribution, and use.

GRAS

For years, food scientists and food processors have worked to find additives to extend the shelf life of chilled foods. There are a wide variety of Generally Recognized As Safe (GRAS) additives for this purpose. Those additives and their usage levels are listed in 21 Code of Federal Regulations, 1991, parts 170 through 174.

Temperature

The main means of controlling and inhibiting outgrowth of both spoilage and pathogenic bacteria in chilled foods beyond 5 days is storage at 28°F to 30°F (-2.2°C to -1.1°C). Food stored at these temperatures will eventually spoil or deteriorate in quality (i.e., develop off-flavors and odors) due to microbial growth and/or oxidative changes of food components that occur slowly over a long period of time. This time can range from days to years, depending on the food or food product. It also depends on the oxygen that leaks through a flexible package wall. The storage stability and safety of chilled foods is increased when low temperature refrigeration is used in combination with another preservative or barrier, such as brief storage time.

Acid Ingredients

Acid

The pH of a food product is dependent upon its constituent ingredients. The pH of meat, fish, poultry, and most vegetables is slightly acidic (pH 5.5 to 6.8), and most fruits are moderately acidic (pH 3.0 to 4.6). Some food ingredients are alkaline, such as egg whites, with pH above 7.0, and baking soda, with pH above 8.0.

Organic acids, whether naturally present in foods, accumulating as a result of fermentation, or intentionally added during formulation, have been used for years to control microbial spoilage (Beuchat and Golden, 1989) and to preserve foods for future use. The mode of action of organic acids is attributed to pH reduction of surrounding media, depression of intracellular pH by ionization of the undissociated acid molecules, and by disruption of cell membrane permeability. While pasteurized foods (with vegetative cells destroyed) are safe when the pH is below 4.6 because *Clostridium botulinum* is controlled, when the pH is even less than 5.4, there is still a significant increase in stability because 5.4 is well below optimal pH, 6.0 to 7.0, for growth. Remember, **even small multiple hurdles can lead to stable products**.

Citric acid is present in many fruits, especially citrus fruits (lemons, oranges, and grapefruit). Notermans et al., (1985) reported that when cooked potatoes were dipped in a solution containing 1 percent citric acid and 2 percent ascorbic acid, growth and toxin production of *Clostridium botulinum* was inhibited in vacuum-packed cooked potatoes. Fischer et al. (1985) determined that when hard-cooked eggs were stored in a solution containing 0.75 percent citric acid and 0.2 percent sodium benzoate, inoculated cultures of *Salmonella typhimurium*, *Yersinia enterocolitica*, *Escherichia coli*, and *Staphylococcus aureus* were reduced. Moustafa and Marth (1988) demonstrated that *Listeria monocytogenes* could be inactivated and growth could be inhibited by 0.3 percent potassium sorbate at a pH below 5.0.

Bacterial Cultures as Microbiological Antagonists

Bacterial Cultures

Lactic acid bacteria [Lactobacillus, Lactococcus (group N streptococci), Leuconostoc, and Pediococcus] have been used in the preservation of food for centuries. Cultures of these bacteria are used in the production of yogurt, cheese, salami, sauerkraut, and pickles. These bacteria produce both lactic and acetic acids which inhibit the growth of other microorganisms as the pH of the surrounding media decreases. These bacteria also produce hydrogen peroxide, which has an antagonistic effect on the growth of Staphylococcus aureus and Pseudomonas spp. Another antibacterial substance produced by lactic acid bacteria is diacetyl, which is inhibitory for yeasts and some bacteria (Daeschel, 1989). Streptococcus lactis subsp. lactis lowers the pH of foods in which it grows and produces the bacteriocin, nisin. Nisin inhibits spore outgrowth and controls growth of some pathogens.

In 1955, Saleh and Ordal demonstrated that if canned, frozen chicken a la king was temperature abused, it could develop botulinal toxin. They demonstrated that the addition of 10⁸ cells per gram of a nisin-producing Streptococcus lactis, a non-nisin-producing mixture of Streptococcus and Leuconostoc, or Lactobacillus bulgaricus to sterilized chicken a la king, an inoculum of 20 Clostridium botulinum spores per gram was prevented from germinating or producing toxin during 5 days of temperature abuse at 86°F (30°C). The product pH dropped from 6.2 to 4.3 during the abuse period. They also reported that the lactics had limited effectiveness in unsterilized products that had high populations of normally present organisms. However, these authors recommended that antagonistic microflora be added to frozen food to inhibit Clostridium botulinum growth and toxigenesis if the products could be temperature abused. Gobas (1989) reviewed the use of competitive inhibition of pathogens by lactic acid bacteria. Another bacteria that can produce inhibitory compounds is Bacillus subtilis, which produces the bacteriocin subtilin.

Water Activity

Water Activity

The growth and metabolism of microorganisms depends on the presence of water in an available form. The water activity (a_w) of a food provides a measure of the amount of water available for microbial growth. Generally, bacteria require a_w above 0.91 for growth. A notable exception is *Staphylococcus aureus*; its a_w for toxin production is above 0.86. The water activity for yeast and mold growth is above 0.60 to 0.65. As the available water in a system is decreased, growth of microorganisms becomes slower or is inhibited. In a chilled food system, decreasing the water activity of a food product can be accomplished by:

- 1. Addition of salt and sugar. However, both of these ingredients may have an adverse effect on the flavor of food if added in excessive amounts. Conversely, if they are omitted from a recipe formulation, the a_w of the food product can be expected to be higher.
- 2. Concentrating the product. If recipe formulations (i.e., soups, stews, and sauces) specify water or other liquid ingredients such as milk or juices as a part of their preparation, the liquid ingredient can be decreased and added to the product at the time of preparation and service. Water also can be vaporized from the food as it is being processed, thus increasing solute concentration as well as decreasing the amount of water in the system. The production of a concentrated product is a very good method of decreasing the a_w of chilled food products. It can also dramatically reduce the cost of packaging materials and required storage space.

Oxidation-Reduction Potential


Eh (oxidation-reduction potential) of the atmosphere surrounding food has an effect on the growth of microorganisms within the food. Modified or controlled atmosphere packaging usually refers to incorporation of specific gases (carbon dioxide or nitrogen) or evacuating air from the package (vacuum packaging). Modifying, controlling, or removing gases from within food packages may inhibit the growth of spoilage microorganisms such as *Pseudomonas*, but will allow the growth of *Clostridium botulinum* and *Listeria monocytogenes* (above an oxygen level of 4 percent) if high moisture chilled food products are stored at temperatures above 38°F (3.3°C).

References

- Beuchat, L. R., and Golden, D.A. 1989. Antimicrobials occurring naturally in foods. Food Technol. 43(1): 134-142.
- Daeschel, M.A. 1989. Antimicrobial substances from lactic acid bacteria for use as food preservatives. Food Technol. 43(1):164-167.
- Fischer, J. R., Fletcher, D.L., Cox, N.A., and Bailey, J.S. 1985. Microbiological properties of hard-cooked eggs in a citric acid based preservative solution. J. Food Protect. 48:252-256.
- Gobas, D.E. 1989. Biological competition as a preserving mechanism. J. of Food Safety 10:107-117.
- Morton Salt Div. Morton-Thiokol, Inc., Industrial Div. 110 North Wacker Drive. Chicago, IL 60606. (312) 621-3406.
- Moustafa, A.E., and Marth, E.H. 1988. Inhibition and inactivation of Listeria monocytogenes by sorbic acid. J. Food Protect. 51(11):842-847.
- Notermans, S., Dufrenne, J., and Keybets, M.J.H. 1985. Use of preservatives to delay toxin formation by *Clostridium botulinum* (type B, strain Okra) in vacuum packed, cooked potatoes. J. Food Protect. 48: 851-855.
- Saleh, M.A. and Ordal, Z.J. 1955. Studies on growth and toxin production of *Clostridium botulinum* in precooked frozen food. II. Inhibition by lactic acid bacteria. Food Res. 20, 340-350.
- Scott, V.N. 1989. Interaction of factors to control microbial spoilage in refrigerated foods. J. Food Protect. 52(6):431-435.

Part XV will be continued in the August issue of Dairy, Food and Environmental Sanitation.

Please circle No. 137 on your Reader Service Card



Please circle No. 150 on your Reader Service Card

CONTROL PARTICLE SIZE. IMPROVE PRODUCT STABIL

...with Gaulin and Rannie Homogenizers.

If you want to improve your products, Gaulin and Rannie homogenization equipment can help you achieve your goal.

Please circle No. 165 on your Reader Service Card

Our homogenizers can provide control of particle size and increased stability in your processed material. In fact, we have been helping manufacturers and processors improve their products for over 100 years.

Gaulin

Today we continue homogenizing products including ketchup, puddings, dairy products, salad dressings, peanut butter, infant formula, liposomes, citrus concentrate and flavor emulsions, just to name a few. We also provide cell disruption equipment for processing veast and bacteria cells.

APV Homogenizer Division has a complete research and testing facility ready to meet your challenge no matter how difficult. So give us a call today, and let us show you how our

products can improve your products.

PV

Rannie

APV Homogenizer Division 500 Research Drive, Wilmington, Massachusetts 01887 Tel: (508) 988-9300 Fax: (508) 988-9111

Food and Environmental Hazards to Health

Coccidioidomycosis — United States, 1991-1992

During 1991, reported cases of coccidioidomycosis (i.e., valley fever) in California increased more than three-fold over the annual number of cases reported since 1986; during 1992, the number of reported cases increased 10-fold. Coccidioidomycosis, a fungal disease caused by Coccidioides immitis, is endemic in certain parts of Arizona, California, Nevada, New Mexico, Texas, and Utah. Sporadic cases occur each year in parts of the United States in which the disease is not endemic and may present diagnostic difficulties and laboratory hazards because health-care workers may be unfamiliar with coccidioidomycosis. Recent increases in California and reports of isolated cases in areas without endemic disease suggest that physicians and laboratory personnel should be alert to the possible role of C. immitis. This report summarizes the occurrence of coccidioidomycosis in California during 1991 and 1992 and highlights three cases that occurred in areas in which the disease is not endemic.

Outbreak in California

In 1991, 1208 new cases of coccidioidomycosis were reported to the California Department of Health Services (CDHS), compared with an average of 450 cases per year during the previous 5 years. Of these cases, 959 (80%) were reported from Kern County, where coccidioidomycosis is known to be endemic and where the county health department serves as a referral laboratory for coccidioidomycosis serologic tests. Of all cases reported to CDHS in 1991, 765 (63%) were reported from October through December. In 1992, 4541 cases of coccidioidomycosis were reported to CDHS. Of these, 4198 (92%) were reported from the central valley and southern California, including 3027 (67%) from Kern County. Reports from the Coccidioidomycosis Serology Laboratory of the University of California at Davis, a reference laboratory that receives specimens from areas of California other than Kern County, also documented an increased incidence in 1991 and 1992.

Nonendemic Coccidioidomycosis

Although no national surveillance system exists for coccidioidomycosis, each year several cases are reported to CDC that occur outside of the southwestern United States, where the disease is endemic. Three such case-reports follow.

Case 1. In September 1992, a 24-year-old black man from Virginia developed pulmonary coccidioidomycosis 2 weeks after driving through California. He was admitted to a hospital after a chest radiograph indicated bilateral lower lobe infiltrates with extensive mediastinal and hilar lymphadenopathy. He was presumed to have bacterial pneumonia and was treated with antibiotics. Efforts to diagnose the pneumonia, which included bronchoalveolar lavage and transbronchial biopsy, were unsuccessful until an open-lung biopsy was performed. Culture of the biopsy specimen grew *C. immitis.* The patient was treated with an intravenous antifungal agent and was discharged after 12 days.

Case 2. In August 1992, a 13-year-old black male from Georgia developed symptoms that included hoarseness, noisy breathing, and difficult breathing 2 months after visiting south-

ern California, Nevada, and northern Mexico. During initial evaluation, a laryngeal mass was detected; a laryngeal papilloma was suspected. Treatment with steroids and bronchodilaters resulted in symptomatic improvement. In October 1992, a subsequent laryngoscopy detected diffuse granular tissue on the larynx. Histopathologic examination of the biopsy revealed spherules of *C. immitis* and culture of the biopsy specimen grew *C. immitis*. The patient was treated with an intravenous antifungal agent and, after 5 days, was discharged on an oral antifungal agent.

Case 3. In October 1992, a 30-year-old black woman, who had previously resided in Arizona, was hospitalized in Florida because of chronic disseminated coccidioidomycosis. A slant of *C. immitis* culture isolated from her blood was inadvertently broken in the hospital's microbiology laboratory. The fungus had not been handled in a biological cabinet. The spill was promptly cleaned and disinfected. No subsequent evidence of clinical infection was found in potentially exposed laboratory personnel.

Editorial Note: *C. immitis* resides in the soil in certain parts of the southwestern United States, northern Mexico, and a few other areas in the Western Hemisphere. Infection is caused by inhalation of airborne, infective arthroconidia, one stage in the organisms's life cycle. In the host, these conidia convert into

See us at the 1993 IAMFES Annual Meeting, Booth #44 Please circle No. 110 on your Reader Service Card IAMFES Sustaining Member



DAIRY, FOOD AND ENVIRONMENTAL SANITATION/JUNE 1993 421

endosporulating spherules, the organism's other morphologic form. The disease is not transmitted from person to person.

A substantial proportion of adults who are long-time residents of areas where the disease is endemic have evidence of prior infection with *C. immitis* by positive coccidioidin or spherulin skin tests. However, in addition to sporadic disease, these areas also experience outbreaks, demonstrated by the recent sharp increase in disease incidence in California. The current outbreak in California may be associated with weather conditions, especially a recent protracted drought followed by occasional heavy rains. The magnitude of the outbreak may be partially explained by recent migration of persons previously unexposed to *C. immitis* into areas of California where coccidioidomycosis is endemic. This outbreak illustrates how factors such as weather and demographic changes can affect the emergence of public health problems from infectious diseases.

Approximately 60% of persons infected with *C. immitis* remain asymptomatic. Symptomatic coccidioidomycosis has a wide clinical spectrum, ranging from mild influenza-like illness to serious pneumonia to widespread dissemination. Dissemination outside the lungs occurs in approximately 0.5% of infections. Coccidioidal meningitis is a particularly serious manifestation of disseminated coccidioidomycosis. Among persons who become infected, blacks, Filipinos and other Asians, Hispanics, and women who acquire the primary infection during the later stages of pregnancy are at increased risk for disseminated coccidioidomycosis. Extrapulmonary coccidioidomycosis is an acquired immunodeficiency syndrome-defining illness when it occurs in a person with evidence of infection with human immunodeficiency virus.

Infection with *C. immitis* in persons residing outside coccidioidomycosis-endemic areas may occur as a result of travel in these areas, laboratory exposure, or inhalation of contaminated fomites (e.g., soil, cotton, packing material, or museum artifacts) taken from areas with endemic coccidioidomycosis.

In laboratory cultures, *C. immitis* develops the highly infectious mycelial form and may pose a hazard to laboratory workers if arthroconidia from cultures are inadvertently aerosolized. When clinical laboratories handle *C. immitis*, laboratory activities should be performed at biosafety level 3. Subculturing or harvesting of arthroconidia and opening tubes containing cultures of *C. immitis* should be performed only in an appropriate biological cabinet. Agar slants or bottles should be used, instead of petri dishes, for the isolation of *C. immitis*. If a plate culture is prepared, the plate should be sealed with adhesive tape once growth is evident, and the culture plate should be destroyed after 10-14 days. Cultures sent through the mail should be packaged and labeled in accordance with regulations concerning the interstate shipment of etiologic agents.

Clinicians should consider the diagnosis of coccidioidomycosis in persons with undiagnosed respiratory illnesses or syndromes that could represent disseminated coccidioidomycosis for those who reside in, or have traveled to, areas where the disease is endemic, or who have had occupational exposure to *C. immitis.* Laboratory personnel should be reminded of necessary safety precautions when handling *C. immitis.*

Morbidity and Mortality Weekly Report, 1/22/93

Please circle No. 160 on your Reader Service Card

See us at the 1993 IAMFES Annual Meeting, Booth #27



Designed solely for pumping cleaning and/or sanitizing solutions.

Conformance with "Tentative 3-A Sanitary Standards for

Centrifugal and Positive Rotary Pumps for Pumping, Cleaning and Sanitizing



Solutions"—Number T-47-00 (Third Revision, Redrafted January, 1991). For additional information, call or write to:

> Ampco Pumps, P.O. Box 2004, Milwaukee, WI 53201. The phone number is 414/645-3750.

> > See you at our booth IAMFES Annual Meeting.

Ampco Metal

INCORPORATED

422 DAIRY, FOOD AND ENVIRONMENTAL SANITATION/JUNE 1993

IAMFES Sustaining Member

Industry Products



Each QuickKit® is accompanied by a VHS video tape containing complete instructions for the kit.

Spectrochrom, Ltd. - Ogden, IA

Please circle No. 264 on your Reader Service Card

Introducing the Split Cap Sampler

The Split Cap Sampler (SCS) is an in-line single service needle sampler built into a standard size stainless steel end cap and uses standard dairy grommets. The SCS can be removed and replaced with a stainless steel end cap when not in use. The Split Cap Sampler is available in 2" or 2 1/2" sizes. The SCS features:

- No permanent sampling holes in product lines
- Movable sampling sites
- · Up to 4 grommets per cap
- · Easy installation without tools
- No specialized, high cost sample membrane, change grommets for only 10 cents each
- Meets 3-A standards
- Patented design

Charm Sciences, Inc. - Malden, MA

Please circle No. 263 on your Reader Service Card

Spectrochrom, Ltd. Introduces New Meat Freshness QuickKit®

Spectrochrom, Ltd., a chemical testing and research laboratory located in Ogden, Iowa, introduces a new meat freshness screening kit. The meat freshness QuickKit® was recently unveiled at the Pittsburgh Conference held in Atlanta, Georgia. Cost effectiveness, ease of use, rapid turnaround time and the ability to screen samples on-site are benefits of this new kit.

In today's world, food safety continues to become a growing concern. The meat freshness QuickKit® enables it's user to quickly screen meat for freshness. Utilizing a reliable and simple to use thin layer method the meat freshness QuickKit® allows its user to screen meat with only 30 minutes of actual hands on work, with additional time needed for extraction of the meat and development of the TLC plate. Instead of sending a sample to a laboratory and waiting one to two weeks for results, the meat freshness QuickKit® allows you to screen the sample onsite in your facility and have data back quickly.



Microfluidics Corporation Adds Electric Laboratory Model to Product Line

Microfluidics Corporation has expanded its line of high performance mixing equipment with the addition of an electrically-powered laboratory model. The introduction of the M-110EH Microfluidizer® offers a solution for processors in the pharmaceutical, biotechnology, cosmetic, chemical and food processing industries with an unsatisfactory air supply for the existing pneumatically-powered models.

With the M-110EH, the benefits of the patented Microfluidizer technology combine with the convenience of an electrically-powered unit. This machine can process sample sizes from 120 ml. to continuous and generate liquid pressures up to 25,000 psi. The M-110EH is both sanitary and durable and is guaranteed scalable to Microfluidics' pneumatic or electric, pilot plant and production equipment.

As with all Microfluidizers, the key to superior results is the patented interaction chamber. It is here that shear, impact and cavitational forces combine to achieve submicron particle size reduction and uniform distribution. This unique module employs no moving parts so results are consistent and scaleup from laboratory to production guaranteed.

Microfluidics Corporation - Newton, MA

Please circle No. 265 on your Reader Service Card



Condensing Air Drier

In many laboratory applications, evaporation of water from the sample is very undesirable. To restore water content, and at the same time, to be able to keep the flasks open or to draw the gas sample from the head space, a new Condensing Air Drier was developed.

Up to ten flasks can be connected to the overhead heat exchanger containing straight 1/2" stainless pipes embedded in a solid aluminum block. The entire assembly is cooled by a solid state thermoelectric device to the uniform temperature of 1°C. The majority of water in the air is condensed on the tube walls and drips back to the laboratory flasks restoring the original moisture. Flasks can be room temperature or heated. In case the head space gas after leaving the sample bottle has to be perfectly dry, chemical desiccants can be connected in line with the thermoelectric condenser.

Dimensions of the Condensing Air Drier are 18"H x 14"W x 7"D (450mm x 355mm x 170mm), weighing 22 lbs. (10kg), and requires between 50W to 100W of power to operate. Columbus Instruments - Columbus, OH

columbus mistruments - Columbus, Or

Please circle No. 266 on your Reader Service Card

New Sparta Kitchen Brush Directory

Sparta introduces the new Kitchen Brush Directory; your guide to over 60 specialized brushes to meet your kitchen's needs.

All Sparta brushes are designed and constructed for a specific kitchen use. The Kitchen Brush Directory illustrates the use for high quality, specialized brushes to help keep your kitchen or food processing area efficient and sanitary. Sparta's high quality standards are recognized and recommended by professional chefs worldwide.

Sparta Brush Company is a leading manufacturer of high quality specialized brushes for the food service and food processing industry. For more information on the Kitchen Brush Directory call or write today.

Sparta Brush Company - Sparta, WI

Please circle No. 267 on your Reader Service Card

bioMérieux Vitek Offers Rapid Tests for E. coli

In light of a growing number of *E. coli* infections linked to poultry and meat products nationally, processors are looking with renewed interest at rapid tests and equipment designed to help in testing for these and other pathogens.

bioMérieux Vitek markets a wide range of test kits and instruments for detecting and identifying *E. coli*.

Until now, methodology required a minimum of four days to prove the absence of *E. coli* in test samples. However, more rapid and sensitive assays have been developed. By incorporating specific fluorogenic substrates into culture media, it's now possible to confirm the presence of *E. coli* with the aid of an automated instrument in as little as four hours.

The Bactometer® can be used to detect *E. coli* and other coliforms. A GNI Test Card is also available for use with the company's VITEK® automated microbiology identification system. This card may be used to identify Gram-negative organisms, such as *E. coli*. bioMérieux Vitek's ATB® Identification system utilizes two test strips, the ID32E and ID2GN, for detection of *Enterobacteriaceae* and other Gram-negative nonfermenting bacilli. The company's API® 20E manual test kit is yet another alternative for detecting *E. coli* organisms.

bioMérieux Vitek, Inc. - Hazelwood, MO

Pilease circle No. 268 on your Reader Service Card



Model RFM-91 Multi-Scale Automatic Digital Refractometer with 3 New Fructose Scales

Kernco Instruments Co., Inc. is pleased to introduce its new Model RFM-91 Multi-Scale Automatic Digital Refractometer. This model will measure seven (7) separate parameters; such as direct fructose measurements in 3 scales: 42%, 55%, and 90%, with accuracy of ±0.04%, sugar % (Brix) and temperature compensated sugar (Brix) in a range of 0-95% with accuracy of 0.04%, and readability of 0.01%; will measure refractive index range of 1.33300-1.52000 with readability of 0.00001 R.I. and accuracy of 0.0006 and will read out in Zeiss Scale of 14 to 105 down to 0.1 Zeiss units.

This model may be used with a batch or continuous flow cell accessory. It has an RS232 interface for downloading to a printer or computer.

The RFM-91 comes with selector switch for the various scale readings.

The RFM-91 is intended for total solids (sugar) or fructose determination of the full range of confectionery products - syrups, honey, fondants, jams and other preserves. Even hard-toread substances such as tomato products, mustard, and chocolate do not require filtering or cutting prior to measurement. The beverage and juice manufacturer, as well as coffee concentrate manufacturers, will find this model to be an essential instrument for their quality and production control analysis. Unlike the conventional Abbe type refractometer with its closing prism box, the prism surface is entirely open, permitting the sample to be smeared on. There is no necessity to remove solids such as pits or pulp from the sample, and there is only one surface to clean after taking the reading.

The RFM-91 is designed as an all purpose instrument, equally suitable for the quality control laboratory and on the factory bench. There is no telescope and thus no setting required. The sample is merely applied to the prism surface, the read button pressed, and the solids reading noted from the digital display.

Kernco Instruments Co., Inc. -El Paso, TX

Please circle No. 269 on your Reader Service Card

FMI Valveless Metering Pumps for 1993

New 28 page fully illustrated Catalog 401-93, covers Metering Pumps, Dispensers and Accessories available from Fluid Metering, Inc. These unique valveless piston-type metering pumps feature low-dead volume, better than 0.1% repeat accuracy, flows from microliters to 2400 ml/min. and pressures to 100 psig. These pumps are ideal for the precise handling of solutions, suspensions, slurries, and gases.

New for 1993 are the patented FMI Series STH pumps called the "Living Hinge." These pumps are specifically designed for the OEM market requiring low flow, compact size, low cost and high accuracy.

The NEW Models RH-LF and Q-LF are ULTRA Low-Flow Pumps Heads for zero dead volume applications. The integrally molded ports are designed to accept standard 1/8" or 1/16" OD micro-bore tubing.

Also new in the 1993 Catalog are a line of High Temperature Isolation Gland Heads with capability of 350°F and pressures to 100 psig.

The catalog details operating principles, pump capacities, motor characteristics, materials of construction, prices and ordering instructions. Most FMI catalog items are available off the shelf for immediate shipment.

Fluid Metering, Inc. - Oyster Bay, NY

Please circle No. 270 on your Reader Service Card



Complete Line of Sterile Prepared Plated Media Offered

Becton Dickinson Microbiology Systems, Cockeysville, MD, announces the immediate availability of a complete line of new BBL® Sterile Pack Prepared Media for improved quality assurance. The validated sterile plates help a laboratory or manufacturing facility achieve increased confidence in the maintenance of sterility throughout clean-room operations or core environment testing. The new formulations are available both as sterile contract plates, sterile RODAC® plates and sterile 100 mm and 150 mm plates.

To achieve and maintain sterility, all BBL. Sterile Pack Prepared Media are gamma-irradiated, and feature a unique three bag system, wherein a sterile third bag is provided rolled-up inside the sterile double-bag unit. This sterile third bag can be used as a transport container out of a clean room environment.

The entire assembly, including the innovative third bag, is gamma-irradiated following AAMI guidelines, and is validated as sterile from point of manufacture to use. A lot-specific Quality Control Certificate is included in every package.

BBL® Sterile Prepared Plated Media are available in the following formulations, packages of 10 sterile contact plates or 10 sterile RODAC Plates: Trypticase® Soy Agar with Lecithin and Polysorbate 80, formulated to neutralize quaternary ammonium compounds and phenolic disinfectants; Trypticase Soy Agar with Lecithin, Polysorbate 80 and Penicillinase to neutralize quaternary ammonium compounds, phenolic disinfectants, penicillin and cephalosporin antibiotics; D/E Neutralizing Agar, containing lecithin to neutralize quaternary ammonium compounds, polysorbate 80 to neutralize phenolic compounds, sodium bisulfite to neutralize aldehydes, sodium thioglycollate to neutralize mercurials and sodium thiosulfate to neutralize chlorine; Sabouraud Dextrose Agar, recommended for the recovery of fungi (molds and yeasts), that contains no additives for the neutralization of disinfectants; Sabouraud Dextrose Agar with Lecithin and Polysorbate 80, recommended for the recovery of fungi (molds and yeasts) and to neutralize quaternary ammonium compounds and phenolic disinfectants.

Becton Dickinson Microbiology Systems -Cockeysville, MD

> Please circle No. 271 on your Reader Service Card

See us at the 1993 IAMFES Annual Meeting, Booth #49

HighWall DISINFECTANT MATTM

Now, for applications requiring deeper foot immersion, try our new ${\bf HighWall}^{\rm IM}$ mat. You can be sure that footwear is sanitized and

the soles scrubbed clean. Full 2" height guarantees that sanitizing solution contacts sole, sides and welt area of boots, penetrating even into deep treads. Depth of sanitizing solution is three times that of our stan-



dard Disinfectant MatTM. Footwear gets a thorough bath to eliminate both bacteria and soil.

Double-action. The new HighWall[™] Disinfectant Mat[™] features the same doubleaction that made our standard Disinfectant Mat[™]

famous. Rubber fingers scrub soles of shoes clean, holding them out of accumulated sediment, while sanitizing solution disinfects them. Step off clean *and* sanitary.

Larger size assures compliance. New 32" x 39" size is 60% larger to cover most doorways and guarantee that personnel will not bypass the footbath. It is long enough for workers to step in it with *both feet* without breaking their stride.

Extra design features. For safety and compliance the mat features a "safety yellow" 2" ramp edge. Interior corners allow use of simple hand pump to empty spent sanitizing solution without spilling on the floor. Available in Standard or Chlorine Resistant Rubber.



430-2006 Standard Rubber 430-2007 Chlorine Resistant

Cilrcle No. 141 on your Reader Service Card

DAIRY, FOOD AND ENVIRONMENTAL SANITATION/JULY 1993 425

Affiliate News

Upcoming IAMFES Affiliate Meetings

1993

AUGUST

•1-4, 80th Annual Meeting of the International Association of Milk, Food and Environmental Sanitarians, Inc. to be held at the Stouffer Waverly Hotel, Atlanta, GA. For more information please contact Julie Heim at (800)369-6337 (US) or (800)284-6336 (Canada).
•17-19, Special Problems Course, sponsored by the Texas Association of Milk, Food and Environmental Sanitarians, will be held at the Seven Oaks Hotel, 1400 Austin Hwy, San Antonio, TX. For more information, please contact Ms. Janie F. Park, TAMFES, P. O. Box 2363, Cedar Park, TX 78613-2363, (512)458-7281.

SEPTEMBER

•16-17, Minnesota Sanitarians Association, Inc.'s Annual Meeting will be held at the Earl Brown Center, St. Paul, MN. For more information contact Paul Nierman at (612)785-0484.

•20-22, New York State Association of Milk and Food Sanitarians 70th Annual Conference will be held at the Holiday Inn, Genesee Plaza, Rochester, NY. For more information contact Janene Gargiulo at (607)255-2892.

•22-23, Third Annual Joint Conference of the South Dakota State Dairy Association and Dairy Fieldmen's Association will be held at the Ramkota Inn, Watertown, SD. For more information contact John Parsons, Dairy Science Department, (605)688-4116.

•27, California Association of Dairy and Milk Sanitarians will hold their Annual Meeting at the Ontario Hilton, Ontario, CA. For more information contact John Bruhn, University of California-Davis, at (916)752-2191.

•28-30, Wyoming Environmental Health Association Annual Education Conference, in conjunction with the Wyoming Public Health Association, will be held at the Casper Hilton Inn, Casper, WY. For further information contact Kenneth Hoff at (307)235-9340.

OCTOBER

•6-8, Kansas Association of Sanitarians 64th Annual Educational Conference will be held at the Doubletree Hotel, Overland Park, KS. For more information contact Galen Hulsing at (913)233-8961.

•7-8, Fourteenth Annual Joint Educational Conference sponsored by the Wisconsin Association of Milk and Food Sanitarians, Wisconsin Environmental Health Association and Wisconsin Dairy Plant Fieldmen's Association, will be held at the Chula Vista Resort, Wisconsin Dells, WI. For further information contact, Neil Vassau, Publicity Chairperson, P.O. Box 7883, Madison, WI 53707, (608)267-3504.

•13-14, Iowa Association of Milk, Food and Environmental Sanitarians, Inc. Annual Meeting will be held at the Ramada Inn, Waterloo, IA. For more information, please contact Dale Cooper at (319)927-3212.

•21-22, Michigan Food Protection Seminar to be held at the Bill Oliver Caberfae Motor Inn, Cadillac, MI. For more information call Bob Taylor, IAMFES Delegate and Meeting Liaison, at (517)335-4297.

•26, Associated Illinois, Milk Food and Environmental Sanitarians Annual Meeting will be held at the Carlisle in Lombard, IL. For more information call Bob Crombie at (815)726-1683.

•26-28, Basic Pasteurization Course, sponsored by the Texas Association of Milk, Food and Environmental Sanitarians, will be held at the Le Baron Hotel, 1055 Regal Row, Dallas, TX. For more information, please contact Ms. Janie F. Park, TAMFES, P. O. Box 2363, Cedar Park, TX 78613-2363, (512)4458-7281.

NOVEMBER

•15-17, Pennsylvania Association of Dairy Sanitarians and Dairy Laboratory Analysts Fall Meeting will be held at Penn State University, University Park, PA. For more information, contact Mike John at (717)762-7789.

WAMFS Celebrates 50 Years!!

This the year 1993, is our Golden Anniversary. On June 19, 1943, 15 people met at the Hotel Retlaw, Fond du Lac, Wisconsin for the purpose of organizing a Wisconsin group of sanitarians. These 15 charter members formed the Wisconsin Milk Sanitarians Association, now known as the Wisconsin Association of Milk and Food Sanitarians. It was intended that the meeting would permit the formal organization of a Wisconsin group of milk sanitarians to formulate an affiliate that would immediately be a part of the International Association of Milk and Food Sanitarians, Inc. now known as IAMFES, Inc. To that end this group of sanitarians had also invited the President of the International, Mr. C. A. Abele. The chairman of the committee to form our organization was K. G. Weckel, Associate Professor of Dairy Industry, University of Wisconsin, Madison, WI.

From this small beginning of 45 members, our association has grown to some 350 members. There are many members who have helped this affiliate become an effective force in the field of sanitation, health, and education not only in Wisconsin, but throughout the United States and the World. From the group of 15 men who formed our affiliate to the present membership, we have had dedicated people who have served our association over the past 50 years. Our affiliate has been the host for the IAMFES annual meeting five times since we became an affiliate. Our affiliate has won many of the awards that are given at our annual meetings over the years. Our affiliate has met the challenge that our charter members envisioned when forming our association.

We will be celebrating our Golden Anniversary at our Joint Conference this fall which will be held at the Chula Vista Resort, Wisconsin Dells, Wisconsin on October 7-8, 1993. We will invite our two living charter members, L. Wayne Brown and Evert Wallenfeldt as our honored guests. We will also invite all of our Past Presidents, and our IAMFES President. We are planning a luncheon on the last day of our conference to be followed by a program dedicated to our anniversary and the history of our organization. More information will be available as our fall conference program progresses.

Affiliate Council Candidate Winner

A vote of the IAMFES Affiliate Delegates selected Susan S. Sumner as the new Affiliate Council Officer. Susan will serve one year as Affiliate Council Secretary, then move on to serve as Affiliate Council Chairperson for one year, sitting on the Executive Board through her term of office as Chairperson.

Susan S. Sumner is an Assistant Professor/Extension Food Microbiologist at the University of Nebraska-Lincoln. She is an active researcher in the area of foodborne bacterial pathogens and works closely with the food industry on issues related to the microbiological safety of foods. Her current projects include investigations to prevent and eliminate Salmonella on poultry and Escherichia coli O157:H7 on meat. Susan teaches Quality Assurance at the University of Nebraska. She also conducts HACCP, food safety/sanitation and quality control workshops in Nebraska. Prior to her academic appointment, she was a Project Microbiologist II and Assistant Manager in the Eastern Microbiology Laboratory at the National Food Processors Association in Washington, DC.

Susan received her B.S. degree in Food Science from North Carolina State University and her M.S. and Ph.D. in Food Science/Food Safety and Toxicology from the University of Wisconsin-Madison at the Food Research Institute.

Susan has been active in IAMFES for many years. She is currently a member of the Editorial Review Board of the Journal of Food Protection; the affiliate representative for the Nebraska Association of Milk and Food Sanitarians; a member of the Applied Laboratory Methods Professional Development Group; and a member of the Undergraduate Recognition Task Force. Susan is the past-chair of the Nebraska Affiliate of IAMFES.

Susan's other professional memberships include: Institute of Food Technologists, Regional Communicator for IFT, Food Microbiology Division IFT, Extension Division IFT, Dairy Technology Division IFT, Ak-Sar-Ben Section IFT (member-at-large, alternate councilor, executive committee, board of directors, American Society for Microbiology, Sigma XI, Phi Tau Sigma, Phi Kappa Phi, General Foods Graduate Fellowship 1984-87.

Susan has presented numerous papers at local and national meetings and is the author of over 25 research articles and extension publications. She participates in regional workshops on food safety. She is currently involved in an extension project to improve food safety training of foodservice personnel and in a NSF/Agriscience Summer Institute at Kansas State University.

Susan is married and has one son.

Tennessee Affiliate Holds 14th Annual Meeting

The 14th Annual Meeting of the Tennessee Association of Milk, Water and Food Protection was held June 4, 1993 at the Ramada Airport, Nashville, TN. Dr. Ann Draughon, President presided and welcomed the 48 members and guests to Nashville.

Hugh Wilson served as Session Chairman. Dr. Bill Morris of the University of Tennessee, Knoxville, spoke on new food labeling regulations.



Dennis Lampley presents presidential plaque to Dr. Ann Draughon



Dennis Lampley presents service award for outstanding service to the Association to Earl Morgan

John Sanford of the Tennessee Department of Agriculture, updated the group on the actions of the 1993 Interstate Milk Shippers Conference.

After a milk break, Emily McKnight of the Tennessee Department of Agriculture, updated the group on certified dairy laboratory programs.

Jim Nance of the Agricultural Resources Division of TDA, spoke on conservation cost-sharing programs offered by the Department of Agriculture.

Bryan Anthony, a graduate student at the University of Tennessee spoke on the Cryptosporidium outbreak in Milwaukee.

Earl Morgan gave the invocation before the buffet luncheon. After lunch, Dee Buske, of Des Moines, IA, updated the group on IAMFES activities, including the upcoming annual meeting.

Dr. Ann Draughon presided over the business session. The Audit Committee Report was given by John Sanford. Mary Lou Hopper gave the Membership Committee Report. It was voted unanimously to dispense with the reading of the Minutes. Dennis Lampley gave the financial report. Ronnie Wade gave the Nominating Committee Report, and the following officers were elected by acclamation:

President	Wayne Crabtree, Athens
President Elect	Ernest Yates, Cross Plains
Vice President	Dr. Genevieve Christen, Knoxville
Sec/Treasurer	Dennis Lampley, Bon Aqua
Archivist	Ruth Fuqua, Mt. Juliet
Board Member	
at Large	Gail Smith, Chattanooga
D D 11	D A D I IZ '11

Past President Dr. Ann Draughon, Knoxville

Service award plaques were presented to Dr. Ann Draughon for outstanding leadership as president. Earl Morgan - outstanding service to the Association and Herbert Holt - outstanding service to the dairy industry of Tennessee.

Jerry Baggett of TDA served as door prize chairman with everyone in attendance receiving at least one door prize.

DAIRY, FOOD AND ENVIRONMENTAL SANITATION/JULY 1993 427

Affiliate Officers

& MILK SANITARIANS

Pres., Gregory B. Utley Tuscaloosa
Pres. Elect, Benjy Mikel Auburn
Vice Pres., Ken Reamer Montgomery
Sec'y. Treas., Tollie Haley Tuscaloosa
Past Pres. Chris Medleyy Montgomery
Delegate, Tom McCaskey Auburn
Mail all correspondence to:
Tollie Haley
Tuscaloosa County Health Dept.
1101 Jackson Avenue
Tuscaloosa, AL 35401
(205))345-4131

	ALBERTA ASSN. OF MILK,	,
FOOD	ENVIRONMENTAL SANIT	ARIANS

Pres., Ken Yu Edmonton
Past Pres., Harry Jackson Edmonton
Pres. Etect, Rick Leyland Edmonton
Sec'y., Connie Zagrosh-Miller Edmonton
Treas. Mike Mavromaras Edmonton
Delegate, James Steele Edmonton
Mall all correspondence to:
AAMFES
Attn: Harry Jackson
P.O. Box 8273
Station F
Edmonton, Alberta, Canada T6H 5H3

CALIFORNIA ASSN. OF DAIRY & MILK SANITARIANS

Pres. Tony FreemanOntario Past Pres., Richard BolmanOntario Past Pres., Richard BolmanCerritos Exec. Sec'y. Treas., Interim John Bruhn Davis Delegate, John Bruhn Davis Mall all correspondence to: Dr. John Bruhn Department of Food Science & Technology 101B Cruess Hall University of California - Davis Davis, CA 95616 (916)752-2191

CAROLINA'S ASSN. OF MILK, FOOD & ENVIRONMENTAL SANITARIANS

CONNECTICUT ASSN. OF DAIRY & FOOD SANITARIANS, INC.

Pres., Colleen Mears Windsor Locks
Vice Pres., David Herrington Middlefield
Sec'y., Donald Shields Hartford
Treas., Kevin Gallagher Hartford
Delegate, Satyakam Sen Bristol
Mail all correspondence to:
Kevin Gallagher
Dept. Consumer Protection (Food Div.)
State Office Bldg., Rm #167
165 Capitol Avenue
Hartford, CT 06106
(203)566-4716

FLORIDA ASSN. OF MILK, FOOD & ENVIRONMENTAL SANITARIANS, INC.

GEORGIA ASSN. OF FOOD & ENVIRONMENTAL SANITARIANS

Pres., Larry Beuchat	
Vice Pres., Jim Ayres	
Past Pres., Al Fain	Stone Mountain
Secretary, Mark Harrison	Athens
Treas., James C. Camp	Douglasville
Delegate, David Fry	Lilburn
Mail all correspondence to:	
Mark Harrison	
GAFES Secretary	
Dept. of Food Science & Tech.	
Athens, GA 30602	
(404)542-1088	

IDAHO ENVIRONMENTAL HEALTH ASSN.

ASSOCIATED ILLINOIS MILK, FOOD & ENVIRONMENTAL SANITARIANS

INDIANA ENVIRONMENTAL HEALTH ASSN., INC.

Pres., Dave McClure Indianapolis
Pres. Elect, Vince GriffinPlainfield
Vice Pres., Deanna English Danville
Treas., Rick Wise Indianapolis
Sec'y., Kim Yocum Indianapolis
Past. Pres., Tim Decker Indianapolis
Delegate, Helene Uhlman Hobart
Mail all correspondence to:
Indiana Environmental Health Assoc.
Attn: Tammi Barrett
Indiana State Board of Health
1330 W. Michigan Street
Indianapolis, IN 46206
(317)633-0168

IOWA ASSN. OF MILK, FOOD & ENVIRONMENTAL SANITARIANS, INC.

Pres. Vicky Streicher Edgewood
Pres. Elect, Randy Hanson Dubuque
1st Vice Pres., Glen Amdahl Charles City
2nd Vice Pres., Loren Johnson Le Mars
Past President, Scott Core Urbandale
Sec'y. Treas., Dale R. Cooper Manchester
Delegate, Randy Hanson Dubuque
Mail all correspondence to:
Dale Cooper
Box 69
Manchester, IA 52057 (319)927-3212

KANSAS ASSN. OF SANITARIANS

Pres., Ann Scheve Emporia Past Pres., Marla Webster Fostoria
1st Vice Pres., Ron Tubb Overland Park
2nd Vice Pres., George Blush Topeka
Sec'y. Treas., Galen Hulsing Topeka
Delegate, Don Bechtel Manhattan
Mail all correspondence to:
Galen Hulsing
Topeka-Shawnee County Health Agency
1615 W. 8th Street
Topeka, KS 66606
(913)233-8961 ext. 298

KENTUCKY ASSN. OF MILK, FOOD & ENVIRONMENTAL SANITARIANS, INC.

Pres., Anita Travis Frankfort
Pres. Elect, George Heady Frankfort
Vice Pres., Guy Delius Frankfort
Past Pres., Rick Molohon Elizabethtown
Sec'y., Cary Nesselrode Frankfort
Treas., Judy True Frankfort
Delegate, David Klee Elizabethtown
Mail all correspondence to:
Judy True
KAMFES, Inc.
P.O. Box 1464
Frankfort, KY 40602
(502)564-7181

LOUISIANA ASSN. OF MILK, FOOD & ENVIRONMENTAL SANITARIANS

MASSACHUSETTS MILK, FOOD & ENVIRONMENTAL INSPECTORS ASSN.

428 DAIRY, FOOD AND ENVIRONMENTAL SANITATION/JULY 1993

MICHIGAN ENVIRONMENTAL HEALTH ASSN.

Pres., Terry AndersonLansing
Pres. Elect, Bob Taylor Lansing
Treas., David Wilson
Past Pres., Patrick Conklin Fremoni
Secretary, Durwood Zank
Delegate, Bob Taylor Lansing
Mall all correspondence to:
Durwood Zank
Barry-Easton DHD
PO Box 30161
Lansing, MI 48909
(517)543-2430

MINNESOTA SANITARIANS ASSN., INC

Pres., Sonya Gambriel St. Pau	l.
Pres. Elect, Dennis Decker Litchfield	1.
Vice Pres., Ray Cherry Faribaul	t
Sec'y. Treas., Paul Nierman St. Pau	1
Past Pres., Greg Pittman Montgomery	1
Delegate, Paul Nierman St. Pau	d.
Mall all correspondence to:	
Paul Nierman	
Dairy Quality Control Institute	
5205 Quincy Street	
St. Paul, MN 55112-1499	
(612)785-0484	

MISSISSIPPI ENVIRONMENTAL HEALTH ASSN

Pres., Robert J. Prescott Pres. Elect, Kenneth Bruce	Akerman Meridian Magnolia Forrest
Mail al correspondence to: Robert J. Prescott P.O. Box 788 McComb, MS 39648 (601)684-9411	

MISSOURI MILK, FOOD & ENVIRONMENTAL HEALTH ASSN.

Pres., Jerry Brown	Hillsboro
Pres. Elect, Cal Badding	
Vice Pres., Terry Long	Jefferson City
Sec'y, Janet Murray	Moberly
Treas., David Stull	Jefferson City
Past Pres., Charles Sanders	Columbia
Delegate, Terry Long	Jefferson City
Mail all correspondence to:	
Janet Murray	
Environmental Sanitarian III	
Randolph County Health Departm	ent
P. O. Box 488	
Moberly, MO 65270	
(816)263-6643	

NEBRASKA ASSN. OF MILK & FOOD SANITARIANS

Pres., Susan Sumner	. Lincoln
Pres. Elect, Fred Cook	Omaha
Sec'y. Treas., Allan Ackerman	. Lincoln
Past Pres., Lois Clauson	. Omaha
Delegate, Susan Sumner	. Lincoln
Mail all correspondence to:	
Allan Ackerman	
Nebraska Department of Health	
301 Centennial Mall South	
P. O. Box 95007	
Lincoln, NE 68509-9975	
(402)471-0387	

NEW YORK STATE ASSN. OF MILK & FOOD SANITARIANS

Pres., Terry B. Musson Keyport, NJ
Pres. Elect, Jerome A. Hopcus Lancaster
Past Pres., Leonard H. Jones Vemon
Exec. Secretary, Janene Gargiulo Ithaca
Delegate, Terry Musson Keyport, NJ
Mail all correspondence to:
Janene Gargiulo
Cornell University
11 Stocking Hall
Ithaca, NY 14853
(607)255-2892

NORTH DAKOTA ENVIRONMENTAL HEALTH ASSN.

1

Pres., Dan Mattern	Bismarck
1st Vice Pres., Allan McKay	Devils Lake
Past Pres., Peri Dura	Bismarck
Sec'y. Treas., Deb Larson	Bismarck
Delegate, Gary Hoffman	Bismarck
Mail all correspondence to:	
Debra Larson	
PO Box 937	
Bismarck, ND 58502 (701)221-6147	

OHIO ASSN. OF MILK, FOOD & ENVIRONMENTAL SANITARIANS

Pres., Roger Tedrick	Columbus
1st Vice Pres., Greg DeLong	Dayton
2nd Vice Pres., Barry Pokorny	Cincinnati
Sec'y. Treas., Don Barrett	Columbus
Past Pres., Gloria Swick	Columbus
Delegate, Gloria Swick	Columbus
Mail all correspondence to:	
Donald L. Barrett	
Health Dept.	
181 S. Washington Blvd.	
Columbus, OH 43215	
(614)645-6195	

ONTARIO FOOD PROTECTION ASSN.

Pres., Krista Mountjoy	Toronto
Vice Pres., Anna Lammerding	
Sec'y., Sandra Noonan	Hamilton
Treas., Janet Avery	Mississauga
Past Pres., Michael Brodsky	Brampton
Delegate, Krista Mountjoy	Scarborough
Mall all correspondence to:	
Krista Mountjoy	
Health & Welfare Canada	
Prot BR-2301 MdInd Avenue	
Scarborough, Ontario M1P 4R7	
(416)973-1584	

PENNSYLVANIA ASSN. OF DAIRY SANITARIANS & DAIRY LAB. ANALYSTS

Pres., Tom Angstadt Erie	5
Pres. Elect, Clifford Kendall Altoona	
/ice Pres., Eugene Frey Lancaster	r
Secretary, Mike John Waynesbord	,
Freasurer, Robert Mock Gilbertsville	
Past Pres., Donald Yanek Orwigsburg	1
Delegate, Mike John Waynesbord	,
Mail all correspondence to:	
Mike John	
Atlantic Dairies	
5419 Manheim Road	
Waynesboro, PA 17268	
(717)762-7789	

SOUTH DAKOTA ENVIRONMENTAL HEALTH ASSN.

Pres., Pam Bonrude	
Pres. Elect,	Pierre
Past President, John Robertson	Pierre
Sec'y Treas., Rex Vandenberg	Pierre
Past Pres., Diane Worall	Huron
Delegate, Darwin Kurtenbach	Pierre
Mall all correspondence to:	
Rex Vandenberg	
SD State Department of Health	
523 E. Capitol	
Pierre, SD 57501	
(605)773-3364	

TENNESSEE ASSN. OF MILK, WATER & FOOD PROTECTION

Pres., Wayne Crabtree Athens
Pres. Elect, Ernest Yates Cross Plains
Vice Pres., Genevieve Christen Knoxville
Sec'y. Treas., Dennis Lampley Bon Aqua
Board Member at Lge, Gail Smith Chattanooga
Past Pres., Ann Draughon Knoxville
Delegate, Ruth Fuqua Mt. Juliet
Mail all correspondence to:
Dennis Lampley
Rt. #1, Box 468-B
Bon Aqua, TN 37025
(615)360-0157

TEXAS ASSN. OF MILK, FOOD & ENVIRONMENTAL SANITARIANS

Pres., Kent Roach Pres. Elect, Don Ritch	Dallas
Sec'y., Janie Park	Austin
Treas., Dr. Ron Richter	College Station
Archivist, Joe Goddard	Lubbock
Delegate, Kirmon Smith	Austin
Mail all correspondence to:	
TAMFES	
Janie Park	
P.O. Box 2363	
Cedar Park, TX 78613-2363	
(512)458-7281	

VIRGINIA ASSN. OF SANITARIANS & DAIRY FIELDMEN

Pres., Alan G. Grove Blacksburg
Sec'y. Treas., Donna Izac Chesterfield
Past Pres., C. Tom Owen South Boston
Delegate, Donna Izac Chesterfield
Mall all correspondence to:
Donna Izac
9431 Dry Creek Drive
Chesterfield, VA 23832
(804)739-3071

WASHINGTON MILK SANITARIANS ASSN.

Pres., Joe Muller	Seattle
Pres. Elect, Norm Hanson	Seattle
Sec'y. Treas., Lloyd Luedecke	Pullman
Delegate, Lloyd Luedecke	Puliman
Mail all correspondence to:	
Lloyd Luedecke	
NW 312 True Street	
Pullman, WA 99163	
(509)335-4016	

WISCONSIN ASSN. OF MILK & FOOD SANITARIANS

Pres., Mark Nelson	Oshkosh
Past Pres., Joseph Disch	DeForest
Pres. Elect, Erin Nutter	Altoona
1st Vice Pres., Fritz Buss	Marshfield
Sec'y., Randall Daggs	Madison
Treas., Neil Vassau	
Membership Chairman, Jim Dre	sser Madison
Delegate, Joseph Disch	
Mail all correspondence to:	
Neil M. Vassau	
P.O. Box 7883	
Madison, WI 53707	
(608)267-3504	

WYOMING ENVIRONMENTAL HEALTH ASSN.

Pres., Dean Finkenbinder Casper
Pres. Elect, Terry Carlile Laramie
Secretary, Stephanie Whitman Laramie
Treasurer, Laurie Leis Casper
Past Pres., Linda Stratton Cheyenne
Delegate, Stephanie Whitman Laramie
Mail all correspondence to:
Stephanie Whitman
P. O. Box C
Laramie, WY 82070
(307)721-5283

Synopsis of Papers for the 80th Annual Meeting

The following are abstracts of papers to be presented at the 80th Annual Meeting of the International Association of Milk, Food and Environmental Sanitarians, Inc., to be held in Atlanta, Georgia, August 1-4, 1993.

ANTIMICROBIAL ACTIVITY OF LACTIC ACID BACTE-RIA ISOLATED FROM READY-TO-EAT TURKEY PROD-UCTS, Arthur J. Maurer and Judith L. Aulik*, Ph.D. candidate, 260 Animal Sciences Building, 1675 Observatory Drive, University of Wisconsin-Madison, Madison, WI 53706

Various ready-to-eat turkey products were purchased and their spoilage flora examined to isolate lactobacilli to screen for antimicrobic substances. Selective plating procedures, in addition to standard plate counts, were used to isolate lactic acid bacteria (LAB). The catalase-negative, gram-positive bacilli underwent carbohydrate fermentation tests to determine their genera and species. In order to screen for the production of antibiotic substances, the flipplate method of Kekessy and Piguet (1970) was used. Several strains of lactobacilli were found to be inhibitory to the gram-positive flora of these products. Spent culture media from the inhibitory LAB were neutralized, filter-sterilized, and incorporated into agar for spot-plate testing. At pH 7, activity was abolished. However, at pH 6, media from one strain of L. sake and one strain of L. curvatus showed narrow spectrum inhibition of three strains of lactobacilli. Media obtained from an unidentified Pediococcus sp. inhibited one Streptococcus and one strain of L. coryneformis.

EFFICACY OF USING ANTAGONISTIC MICROORGAN-ISMS TO INHIBIT PSYCHROTROPHIC PATHOGENS IN REFRIGERATED, COOKED POULTRY, Y.-Y. Hao*, R.E. Brackett and M.P. Doyle, Food Safety and Quality Enhancement Laboratory, University of Georgia, Food Science and Technology Department, Griffin, GA 30223-1797

The ability of 7 antagonistic bacteria to inhibit growth of Aeromonas hydrophila K144 (AH) and Listeria monocytogenes Scott A (LM) in refrigerated, cooked chicken breast was studied. Cooked chicken breasts were inoculated to result in populations of 101 or 105 cfu of AH and LM/g. Breasts were then inoculated with individual antagonistic bacteria to result in 103 cfu of antagonists/g. Treated samples were packaged and incubated at 5° or 15° C for 2 or 1 weeks, respectively. Populations of the two pathogens were determined periodically using starch ampicillin agar (AH) or modified Oxford agar (LM). Antagonistic bacteria differed significantly in their ability to inhibit growth of the two pathogens. In general, Carnobacterium piscicola LV17, Lactobacillus bavaricus MN, Leuconostoc paramesenteroides OX, and Lactococcus lactis 11454 were most effective at inhibiting growth of AH or LM. However, initial populations of LM or AH and incubation temperature affected the efficacy of antagonists to inhibit the pathogens. After 1 week incubation at 15° C, breasts inoculated to contain 101 cfu pathogens/ g and not treated with antagonistic bacteria contained as much as 1.5 and 2 log₁₀/g more AH and LM, respectively, than treated breasts. Antagonistic bacteria tested that were less effective at inhibiting growth of AH and LM included Lactobacillus sake Lb 706, and Pediococcus acidilactici strains M and PAC 1.0.

THE ROLE OF METABOLIC INTERMEDIATES IN THE INHIBITION OF SALMONELLA ENTERITIDIS BY A

VEILLONELLA SPECIES, Arthur Hinton, Jr.*, Assistant Professor, Michael E. Hume, and John R. DeLoach, Auburn University, Department of Botany and Microbiology, Auburn, AL 36849-5407

A veillonellae bacterium was isolated from the cecal contents of adult chickens. The Veillonella was grown on an agar medium supplemented with either tartrate, lactate, pyruvate, malate, fumarate, or succinate and on a control agar medium that contained no added supplements. Veillonella growth was overlaid with fresh agar media, and S. enteritidis was spread on the surface of the overlay. Veillonella inhibited the growth of S. enteritidis on media supplemented with tartrate, lactate, malate, fumarate, or succinate; but growth of S. enteritidis was not inhibited on control media or media supplemented with pyruvate. The pH and the concentration of acetic and propionic acid of control and supplemented broth media inoculated with Veillonella were also measured. Inhibition of the growth of S. enteritidis was related to the ability of Veillonella to convert the metabolic intermediates into inhibitory concentrations of acetic and propionic acids.

INHIBITION OF LISTERIA MONOCYTOGENES AND OTHER BACTERIA BY SODIUM DIACETATE, Lakshmi Addala and Leora A. Shelef*, Department of Nutrition and Food Science, Wayne State University, Detroit, MI 48202

Growth and survival patterns of L. monocytogenes strain Scott A in media containing acetic acid, sodium acetate, combination of the two, and sodium diacetate (CH_COOH.CH_COONa) were studied, and effects of acetate concentrations, media pH, and temperature evaluated. Sodium diacetate was the most effective inhibitor in the pH range of 5.0-6.0. Minimum inhibitory concentrations in BHI broth (pH 5.4-5.8) decreased with decrease in temperature, from 35 and 32 mM at 35° and 20°, respectively, to 25 mM at 5°C. Addition of sodium diacetate (21 and 28 mM; 0.3 and 0.4%) to ground beef suppressed total aerobic counts during refrigerated storage. Although the meat pH decreased to 5.0-5.2 by the addition of the compound, a significant part of the antimicrobial effect was attributed to the diacetate. Sodium diacetate suppressed growth of two additional L. monocytogenes strains and gram-negative bacteria consisting of Escherichia coli, Pseudomonas fluorescens, P. fragi, Salmonella enteritidis, and Shewanella putrefaciens, but had no effect on Yersinia entercolitica, Enterococcus faecalis, Lactobacillus fermentis or Staphylococcus aureus. The use of sodium diacetate is recommended to control growth of listeriae in prepared foods, particularly in meat, poultry and fish products.

ANTIMICROBIAL EFFECTS OF TRISODIUM PHOSPHATE AGAINST BACTERIA ATTACHED TO BEEF TISSUE, J.S. Dickson*, C.G. Nettles and G.R. Siragusa, U.S. Department of Agriculture, ARS, Roman L. Hruska U.S. Meat Animal Research Center, P. O. Box 166, Clay Center, NE 68933

Beef tissue was inoculated with Salmonella typhimurium, Listeria monocytogenes and Escherichia coli O157:H7. The tissue was sanitized with trisodium phosphate at 25°C, 40°C and 55°C with contact times of up to three minutes, at a minimum concentration of 8%. Reductions in bacterial populations of 1 to 1.5 \log_{10} cycles were seen on lean tissue with the Gram-negative pathogens, although less reduction in population was seen with *L. monocytogenes*. Greater reductions in bacterial populations were observed on adipose tissue, with maximum reductions of 2 to 2.5 \log_{10} cycles and 1 to 1.5 \log_{10} cycles for the Gram negative and Gram positive pathogens, respectively. Typically greater reductions in bacterial populations were seen as the temperature of the trisodium phosphate solution increased. Beef tissue was inoculated with *E. coli* ATCC 25922 and sanitized with 8% trisodium phosphate using a model carcass washing system. Population reductions on lean tissue were comparable to those observed in the laboratory with *E. coli* O157:H7. However, greater reductions were observed on adipose tissue from the model system, suggesting that the physical washing procedure may have contributed to the reduction in the bacterial population.

ANTILISTERIAL ACTIVITIES OF LACTIC ACID SALTS IN SAUSAGE AND THE RELATIONSHIP TO PH AND WA-TER ACTIVITY, Leora A. Shelef, Professor, Department of Nutrition and Food Science, 3009 Science Hall, Wayne State University, Detroit, MI 48202

Sodium, potassium, and calcium salts of lactic acid are approved GRAS additives in foods to enhance flavor, increase water holding capacity and for other purposes. Antimicrobial activities, of the Na salt in particular, have been reported, and evidence is accumulating for antilisterial activity of the salt in meat products. Additions of 4% Na or K lactate to cooked pork liver sausage containing 2% NaCl followed by heat sterilization and artificial inoculation with L. monocytogenes strain Scott A suppressed cell growth for 10 days at 20°C, and growth suppression was enhanced at 5°C during storage for 50 days. Growth was inhibited at either storage temperature by the addition of 3% of Ca lactate, and cell numbers declined by ~ one log cycle. Water activity of the sausage was 0.965, and levels were reduced by ≤ 0.01 units with additions of the lactates. The product pH was 6.04, and levels increased by less than 0.05 units with additions of the Na or K salts, and decreased by 0.6 units with the Ca salt. Analysis of the data showed listeriostatic effects in the product at combinations of mean water activity of 0.951 and pH of 6.08 (Na and K lactate), and of mean water activity of 0.968 and pH of 5.52 (Ca lactate). These water activity thresholds are somewhat higher than those reported for L. monocytogenes in humectant-adjusted broth.

KEEPING QUALITY OF COMMERCIALLY PROCESSED FLUID MILKS HELD AT 7.2°C (45°F) FOR 10, 12 AND 14 DAYS, S.E. Barnard, Professor of Food Science, Penn State University, University Park, PA 16802

Fluid milk samples were obtained from the 38 fluid milk dealer processors in Pennsylvania on more than 200 occasions during the past two and one-half years. These samples represented all fillers except dispensers and all products processed by each plant. They were selected from conveyors or cold rooms and held for 10, 12 or 14 days at 7.2°C (45°F) prior to testing and tasting. Initial studies showed that about 90% of samples remained of acceptable flavor for 10 days, but that only 62% of samples were acceptable after 14 days. Following education programs and individual assistance, holding times were set for 12 days at 7.2°C (45°F). Following four rounds of samples from the 38 plants which demonstrated that 92% of samples remained acceptable, the Pennsylvania open dating regulation was extended to 12 days. Monitoring shows about 95% compliance. Bacterial results showed that about 30% of samples had bacterial counts of less than one coliform, and less than 20,000 SPC per ml. at the end of the 12-day holding. Dairy processors requested that educational, individual assistance, testing, and tasting programs continue. The goal was to demonstrate that fluid milk could be processed and packaged which would be of acceptable flavor after 14 days. This was achieved with 92% of samples in late 1992. If product temperatures do not exceed 7.2°C (45°F), the 14-day open date represents the actual keeping quality which consumers can expect.

CONTROL OF BIOFILM BACTERIA IN DAIRY SWEET WATER (COOLING WATER) SYSTEMS, Melvin H. Czechowski*, Ph.D., Senior Microbiologist, and Mark J. Banner, Ph.D., Diversey Corporation, 1532 Biddle Avenue, Wyandotte, MI 48192

Slime (found to be mostly biofilm) in dairy cooling (sweet) water systems is very common, and may lead to plugging, corrosion and product contamination problems. Controlling slime is therefore important, and a study was conducted to determine the effectiveness of biocides. Slime on stainless steel coupons was exposed to biocides (with and without scalants and corrosion inhibitors), and the number of viable bacteria in the slime determined by swab/rinse techniques. Biocides were also tested against suspended bacteria in cooling water. Glutaraldehyde, quaternary ammonium compounds (QAC), glutaraldehyde with QAC, polymeric biguanide, hypochlorite and pH control killed suspended and biofilm bacteria. However, biocides were less efficacious against biofilm bacteria than suspended bacteria. Biocide effectiveness varied as to biocide type, concentration, application time and interaction with phosphate scalant and corrosion inhibitor. Results indicate that appropriate application of scalants and corrosion inhibitors and biocides can effectively control bacteria in biofilms and reduce potential problems.

INHIBITION OF GRAM-POSITIVE PATHOGENS IN COLD-PACK CHEESE MADE FROM CHEESE CONTAINING NISIN, T.L. Yezzi*, Research Assistant, A.B. Ajao & E.A. Zottola, Department of Food Science and Nutrition, University of Minnesota, St. Paul, MN 55108

Research has shown that the incorporation of nisin into food products inhibits gram (+) pathogenic microorganisms. In research reported earlier, our laboratory was able to manufacture Cheddar Cheese with up to 1200 IU nisin per gram of cheese.

Cold-pack cheese was manufactured using the nisin containing cheese. Cold-pack cheese made this way was inoculated with *L. monocytogenes* V7, *S. aureus* 196E or *C. sporogenes* PA3679 spores. Fifty gram samples were sealed in plastic pouches. Samples inoculated with *L. monocytogenes* V7 were stored at 4, 7, and 23°C. Samples containing *S. aureus* 196E cells and *C. sporogenes* PA3679 spores were stored at 23 and 37°C. The cold-pack cheese samples were examined for numbers of viable bacteria or spores at 0, 3, 7, 14, 21, 28 and 56 days.

All samples showed some reduction in numbers of microbes over time. A greater reduction in the total number of microorganisms was observed as nisin concentration and temperature was increased. Numbers of *Clostridium* spores and *S. aureus* cells were reduced from 1000 to <3 and <10 per gram respectively in 28 days. *L. monocytogenes* was reduced from 2,000 to 10-100 in 21 days. After 21 days the number of *L. monocytogenes* persisted at levels of 10-100 cfu/g cheese. It appears that using nisin-containing cheese as an ingredient in cold-pack cheese is effective in controlling these gram (+) pathogens.

1993 IAMFES Annual Meeting Exhibitors (as of 7/2/93)

City

State Booth #

Exhibiting Company

Biotrace, Inc. Hamilton Square NJ 19 Capitol Vial, Inc. Fultonville NY 60 Cargill Analytical Services Cedar Rapids IA 4 Charles Felix Associates Leesburg VA 47 Charm Sciences, Inc. Malden MA 57 Copan Italia SpA Bovezzo (Brescia) ITALY 68 Custom Control Products, Inc. Barokfield WI 34 Dairy & Food Labs, Inc. San Ramon CA 62 Decagon Devices Dulman WA 42 Dito Laboratories Detroit MI 63 DCO Services St. Paul MN 59 Ecolab Pest Elimination Service St. Paul MN 70 Electro-Steam Generator Corporation Alexandria VA 15 ENVIRONETICS, INC. Branford CT 21- Fose Food Technology Corporation Edobroke ON 58 GENE-TRAK Systems Corporation Framingham MA 32 Idetek Inc. King of Prussia PA 25 Idetek Inc. King of Prussia PA 25 Idetek Inc. King of Prussia PA 25 Integrated	Exhibiting Company	City	State	Booth #
SM Microbiology Products St. Paul MN 24 ABC Research Corporation Galnesville FL 38 Accurate Metering Systems, Inc. Schaumburg IL 55 Advanced Instrument Co., Inc. Futnoville NV 27 Anderson Instrument Co., Inc. Futnoville NV 53 Aduionics, Inc. Erlanger KY 51 Advisons Intrument Co., Inc. Galnesville MD 28 Betcon Dickinson Microbiology Systems Cockeysville MD 28 BioControl Systems, Inc. Bothell WA 64 DioMéricux Vick, Inc. Hazelwood MO 13- BioControl Systems, Inc. Bothell WA 64 Captal Val., Inc. Hazelwood MO 13- Coptal Val., Inc. Hazelwood MA 57 Copanial SpA Coedar Rapids IA 47 Charm Sciences, Inc. Malden MA 57 Copans Val., Inc. San Ramon CA 62 Decagon Devices St. Paul MN 59 Diota Laboratories Pulman WA 42 Diota Laboratories Pulman WA 15 Envison	3-A Sanitary Standards Symbol Admin. Council	Cedar Rapids	IA	18
ABC Research Corporation Gainesville FL 38 Accurate Metaning Systems, Inc. Norwood MA 65 Advanced Instruments, Inc. Norwood MA 65 Anderson Instrument Co., Inc. Fultonville NY 53 Aquionics, Inc. Efranger KY 51 Advins Technical, Inc. Efranger KY 51 Betcon Dickinson Microbiology Systems Cockeysville MD 28 BioControl Systems, Inc. Bothell WA 64 bioMeriaux Vitek, Inc. Hazelwood MO 13- Bottone, Inc. Fultonville NV 60 Cargil Analytical Services Cedar Rapids IA 4 Charles Felix Associates Leesburg VA 47 Copan Italia SpA Brockfield WI 54 Copan Italia SpA Brockfield WI 54 Dariy & Food Labs, Inc. Barokfield WI 54 Dariy & Food Labs, Inc. San Ramon CA 62 Decagon Devices Devices Devices 72 Dock Spate Devices Devices 74 Difto Laboratories Devices 74 75 Decagon D		St. Paul	MN	24
Accurate Metering Systems, Inc. Schaumburg L 55 Advanced Instruments, Inc. Norwood MA 65 Ampco Pumps Company Milwaukee W1 27 Anderson Instrument Co., Inc. Fultonville NY 53 Aduionics, Inc. Enfanger KY 51 Advison Forbiology Systems Cockeysville MD 28 BioControl Systems, Inc. Bothell WA 64 bioMericus Vitek, Inc. Hazilwood MO 13- BioControl Systems, Inc. Battlinon Square NJ 19 Capitol Vial, Inc. Hazilwood MO 13- Coptant Sciences, Inc. Malden MA 47 Cohards Sciences, Inc. Brockfield WI 34 Copean Services, Inc. Barotice WI 34 Copean Services, Inc. Barotined WI 34 Copean Services, Inc. San Ramon CA 62 Decagon Devices Pullman WA 14 <td< td=""><td></td><td>Gainesville</td><td>FL</td><td>38</td></td<>		Gainesville	FL	38
Advanced Instrument, Inc. Norwood MA 65 Ampop Pumps Company Milwaukee WI 27 Anderson Instrument Co., Inc. Entanger NY 51 Aquiorics, Inc. Entanger NY 51 Aduins Technical, Inc. Gainesville PL 31 Betconto Dickinson Microbiology Systems Cockeysville MD 28 BioContol Systems, Inc. Bothell WA 64 bioMericux Vitek, Inc. Hazelwood MO 13- Cargil Analytical Services Cedar Rapids IA 4 Charles Feirk Associates Leesburg VA 47 Charles Feirk Associates Leesburg VA 47 Charles Feirk Associates Leesburg VA 47 Copean Services, Inc. Brovezzo (Brescia) ITALY 68 Copean Services, Inc. San Ramon CA 62 Decagon Devices Puliman WA 42 Difo Laboratories St. Paul MN 77 Elector-Steam Generator Corporation Alexandria VA 15 Fox Food Technology Corporation Eraford CT 21- Gardex Chemicals Ltd. Etobicoke ON 58<		Schaumburg	IL.	55
Anderson Instrument Co., Inc. Fultonville NY 53 Aquionics, Inc. Erlanger KY 51 Aquionics, Inc. Earlanger KY 51 Betco Dickinson Microbiology Systems Cockeysville MD 28 BioControl Systems, Inc. Hamilton Square NJ 19 Capital Vial, Inc. Hamilton Square NJ 19 Cargill Analytical Services Cedar Rapids IA 4 Charles Faix Associates Leesburg VA 47 Charles Faix Associates Leesburg VA 47 Copean Italia SpA Bovezzo (Brescia) ITALY 68 Copeasan Services, Inc. Brookfield WI 34 Catisom Control Products, Inc. Bacine WI 54 Decago Devices Puliman WA 42 Dito Laboratories Detroit MI 63 DOCI Services St. Paul MN 7 Elocabe Poet Elimination Service St. Paul MN 7 Elocabe Toco Services St. Paul MN 48 G		Norwood	MA	65
Anderson Instrument Co., Inc.FultonvilleNY53Aquionics, Inc.ErtangerKY51Atkins Tachnical, Inc.GainesvilleFL31Becton Dickinson Microbiology SystemsCockeysvilleMD28BioContol Systems, Inc.HazelwoodMO13-Biotace, Inc.HazelwoodMO13-Capital Analytical ServicesCedar RapidsIA4Charles Felix AssociatesLeesburgVA47Charles Felix AssociatesLeesburgVA47Charles Felix AssociatesBorokfieldWI34Copean Services, Inc.BrookfieldWI34Custom Contol Products, Inc.BacineWI54Decago DevicesPulimanWA42Difo LaboratoriesDetroitMI63DOCI ServicesSt. PaulMN59Ecolab Pest Elimination ServiceSt. PaulMN59Ecolab Pest Elimination ServiceSt. PaulMN42Difo LaboratoriesDetroitMI43DOCI ServicesSt. PaulMN42Gardex Chemicals Ltd.EtobicokeON58GenterToS, INC.BarafordCT21-Foss Food Technology CorporationEdon PrairieMA32Gardex Chemicals Ltd.SurmyvaleCA37Ibery Colab Inc.King of PrussiaPA25Gardex Chemicals Ltd.SurmyvaleCA37Ibery Colaboratories	Ampco Pumps Company	Milwaukee	WI	27
Aquionics, Inc.ErlangerKY51Atkins Technical, Inc.GainesvilleFL31Becton Dickinson Microbiology SystemsCockeysvilleMD28BioControl Systems, Inc.BothellWA64BioRence, Inc.HazelwoodMO13-Biotrace, Inc.HarelwoodMO13-Capitol Vial, Inc.HarelwoodMO60Cargil Analytical SarvicesCedar RapidsIA4Charles Feitx AssociatesLeesburgVA47Copan Italia SpABovezzo (Brescia)ITALY68Copesan Services, Inc.RacineWI54Copan Italia SpABovezzo (Brescia)ITALY68Copan Control Products, Inc.RacineWI54Dairy & Food Labs, Inc.San RamonCA62Decagon DevicesPullmanWA42Dito LaboratoriesDetroitMI63DOCI ServicesSt. PaulMN7Electro-Stame Generator CorporationAlexandriaVA15ENVIRONETICS, INC.BranfordCT21-Costam Generator CorporationEden PrairieMN48Gardex Chemicals Ltd.SunnyvaleCA37IbeXX Laboratories, Inc.King of PrussiaPA25Idetk Inc.St. PaulMN3838Ibero-Stame Genorator CorporationFraminghamMA22Ibero-Stame GenoratoriesCA3737Ibero-Stame Ge		Fultonville	NY	53
Atkins Technical, Inc.GainesvilleFL31Becton Dickinson Microbiology SystemsCockeysvilleMD28BioControl Systems, Inc.HazelwoodMO13-Capitol Vial, Inc.Hazilton SquareNJ19Capitol Vial, Inc.FultonvilleNY60Cargill Analytical ServicesCedar RapidsIA4Charles Felix AssociatesLeesburgVA47Charles Felix AssociatesLeesburgVA47Charles Felix AssociatesLeesburgVA47Custom Control Products, Inc.BrookfieldVI34Capon Italia SpABovezzo (Brescia)ITALY68Copesan Services, Inc.BorokfieldVI34Catom Control Products, Inc.San RamonCA62Decagon DevicesPullmanWA42Difoc LaboratoriesDetroitMI63DCG ServicesSt. PaulMN59Eotale Peet Elimination ServiceSt. PaulMN59EnvirRONETICS, INC.BranfordCT21-Fors Food Technology CorporationEden PrairieMN48Gardex Chemicals Ltd.EtobicokeON58Gelx-TRAK Systems CorporationFraminghamMA32Gist-Forcades Food Ingredients, Inc.King of PrussiaPA25Idetak Inc.SumyvaleCA37IDEXX Laboratories, Inc.WestbrookME21-Integrated BioSolutionsMonmouth Juncti		Erlanger	KY	51
BioControl Systems, Inc.BothefWA64bioMerieux Vitek, Inc.HazelwoodMO13-Gapitol Vial, Inc.FuttonvilleNY60Cargitl Analytical ServicesCedar RapidsIA4Charles Felix AssociatesLeesburgVA47Charm Sciences, Inc.MaldenMA57Copan Italia SpABovezzo (Brescia)ITALY68Copas Services, Inc.BrookfieldWI34Custom Control Products, Inc.RacineWI54Dacagon DevicesDetroitMI63Difoc LaboratoriesDetroitMI63Dolico LaboratoriesSt. PaulMN59Eocla Pest Elimination ServiceSt. PaulMN79Electro-Steam Generator CorporationAlexandriaVA15ENVIRONETICS, INC.BranfordCT214Foss Food Technology CorporationEden PrairieMN48Garder Chemicals Ltd.EtobicokeON58Gelxe-TrAK Systems CorporationFraminghamMA32IDEXX Laboratories, Inc.King of PrussiaPA25Idetek Inc.SunyvaleCA37IDEXX Laboratories, Inc.RedmondWA20Merro Dagnostics, Inc.RedighNC39Merro Dagnostics, Inc.ReleighNC39Merro Dagnostics, Inc.ReleighNC39Merro Dagnostics, Inc.CommerceCA37IDEXX Laborato	Atkins Technical, Inc.	Gainesville	FL	31
BioControl Systems, Inc. Bothell WA 64 bioMérieux Vitek, Inc. Hazelwood MO 13- Capitol Vial, Inc. Fultonville NJ 19 Cargill Analytical Services Cedar Rapids IA 4 Charles Feik Associates Leesburg VA 47 Charm Sciences, Inc. Malden MA 57 Copan talia SpA Bovezzo (Brescia) ITALY 68 Copesan Services, Inc. Barche WI 54 Custom Control Products, Inc. Racine WI 54 Deroot Labs, Inc. San Ramon CA 62 Decagon Devices Detroit MI 63 DIdo Laboratories Detroit MI 63 DOCI Services St. Paul MN 79 Ecolab Pest Elimination Service St. Paul MN 79 Elotar-Steam Generator Corporation Eden Praine MN 48 Garker Chernicals Ld. Etobicoke ON 58 Generator Edoporation Famindra MA 32 Gist-Drocades Food Ingredients, Inc. King of Prussia PA 25 Idetek Inc. Sunnyvale CA 37 Integrated B	Becton Dickinson Microbiology Systems	Cockeysville	MD	28
Biotrace, Inc. Hamilton Square NJ 19 Capitol Vial, Inc. Fultonville NY 60 Cargill Analytical Services Cedar Rapids IA 4 Charles Felix Associates Leesburg VA 47 Charm Sciences, Inc. Malden MA 57 Copan Italia SpA Bovezzo (Brescia) ITALY 68 Custom Control Products, Inc. Barokfield WI 34 Dairy & Food Labs, Inc. San Ramon CA 62 Decagon Devices Dulman WA 42 Dito Laboratories Detroit MI 63 DCO Services St. Paul MN 59 Ecolab Pest Elimination Service St. Paul MN 70 Electro-Steam Generator Corporation Alexandria VA 15 ENVIRONETICS, INC. Branford CT 21- Fose Food Technology Corporation Edobroke ON 58 GENE-TRAK Systems Corporation Framingham MA 32 Idetek Inc. King of Prussia PA 25 Idetek Inc. King of Prussia PA 25 Idetek Inc. King of Prussia PA 25 Integrated	BioControl Systems, Inc.	Bothell	WA	64
Capitol Vial, Inc.FultonvilleNY60Cargill Analytical ServicesCedar RapidsIA4Charles Felix AssociatesLeesburgVA47Charm Sciences, Inc.MaldenMA57Copan Italia SpABovezco (Brescia)ITALY68Copeas Devices, Inc.BrockfieldWI34Custom Control Products, Inc.San RamonCA62Decagon DevicesPullmanWA42Difto LaboratoriesDetritiMI63DQCI ServicesSt. PaulMN7Electro-Steam Generator CorporationAlexandriaVA15Electro-Steam Generator CorporationEden PrainieMN48Gardex Chemicals Ltd.EtobicokeON58Gits-brocades Food Ingredients, Inc.King of PrussiaPA25Idetek Inc.SunnyvaleCA37IDEXX Laboratories, Inc.WestbrookME21-Integrated BioSolutionsMonmouth JunctionNJ35Integrated BioSolutionsMonmouth JunctionNJ35Integrated BioSolutionsCormerceCA43Michelson LaboratoriesCorporationEnglewoodCO44Michelson LaboratoriesCorporationNL48Gardex Chemicals I.d.St. PaulMN33Intermational BioProducts, Inc.EnglewoodCO44Microbolautis InternationalRatighNC39Meritech, Inc.Englewood </td <td>bioMérieux Vitek, Inc.</td> <td>Hazelwood</td> <td>MO</td> <td>13-14</td>	bioMérieux Vitek, Inc.	Hazelwood	MO	13-14
Cargill Analytical ServicesCedar RapidsIA4Charm Sciences, Inc.LeesburgVA47Copan Italia SpABovezzo (Brescia)ITALY68Copesan Services, Inc.BrockfieldVI34Custom Control Products, Inc.RacineVI54Decagon DevicesPullmanVA42Difco LaboratoriesDetroitMI63DCI ServicesSt. PaulMN7Electro-Steam Generator CorporationAlexandriaVA15EnviresSt. PaulMN7Electro-Steam Generator CorporationEden PrairieMN48Gardex Chemicals Ltd.EtobicokeON58Generator CorporationEden PrairieMN48Gardex Chemicals Ltd.EtobicokeON58Idetk Inc.SunnyvaleCA37IDEXX Laboratories, Inc.King of PrussiaPA25Idetk Inc.SunnyvaleCA33International BioProducts, Inc.King of PrussiaPA20Kenzade, Ecolab Inc.St. PaulMN33Lab Products InternationalRaleighNC39International BioProducts, Inc.EnglewoodCO44Michelson Laboratories, Inc.LombardIL8Products InternationalRaleighNC39NaSCO Whit/PakFort AtkinsonWI69NaSCO Whit/PakGradatoriesMariniFL38Promega Corporati	Biotrace, Inc.	Hamilton Square	NJ	19
Charles Felix AssociatesLeesburgVA47Charles Felix AssociatesLeesburgVA47Charles Felix AssociatesBrookfieldMA57Copan Italia SpABovezzo (Brescia)ITALY68Copess Services, Inc.BrookfieldWI34Custom Control Products, Inc.San RamonCA62Decagon DevicesPullmanWA42Difoo LaboratoriesDetroitMI63DQCI ServicesSt. PaulMN59Ecolab Pest Elimination ServiceSt. PaulMN7Electro-Steam Generator CorporationAlexandriaVA15Eleviro: Steam Generator CorporationEden PrairieMN48Gardex Chemicals Ltd.EtobicokeON58GENE-TRAK Systems CorporationFraminghamMA32Gist-brocades Food Ingredients, Inc.King of PrussiaPA25Intergated BioSolutionsMonmouth JunctionNJ35Intergated BioSolutionsSt. PaulMN39Meritech, Inc.EnglewoodCO44Micro Diagnestics, Inc.LombardIL8NASCO Whirl-PakFort AtkinsonWI69Nasco Vhirl-PakGardax ChemationalRaleighNC39Meritech, Inc.EnglewoodCO4446Micro Diagnestics, Inc.LombardIL88Organon TeknikaDurhamNC1670Promega Corporation <td< td=""><td>Capitol Vial, Inc.</td><td>Fultonville</td><td>NY</td><td>60</td></td<>	Capitol Vial, Inc.	Fultonville	NY	60
Charm Sciences, Inc.MaldenMA57Copean Italia SpABovezzo (Brescia)ITALY68Copean Services, Inc.BrockfieldWI34Custom Control Products, Inc.RacineWI54Dairy & Food Labs, Inc.San RamonCA62Decagon DevicesPullmanWA42Dito LaboratoriesDetroitMI63DCCI ServicesSt. PaulMN59Ecolab Pest Elimination ServiceSt. PaulMN7Electro-Steam Generator CorporationAlexandriaVA15ENVIRONETICS, INC.BranfordCT214Foss Food Technology CorporationEden PrairieMN48Gardex Chemicals Ltd.EtobicokeON58Generator CorporationFraminghamMA32Gist-brocades Food Ingredients, Inc.King of PrussiaPA25Idetek Inc.SunnyvaleCA37IDEXX Laboratories, Inc.WestbrookME214Integrated BioSolutionsMonmouth JunctionNJ33Lab Products InternationalRaleighNC39Jab Products InternationalRaleighNC39Micro Diagnestics, Inc.LombardUL8Versade, Ecolab Inc.EnglewoodCO44Michelson LaboratoriesCommerceCA43Micro Diagnestics, Inc.LombardIL8Organor TeknikaDurhamNC16Promega Corpo	Cargill Analytical Services	Cedar Rapids	IA	4
Copan Italia SpABovezzo (Brescia)ITALY68Copsean Services, Inc.BrookfieldWI34Oustom Control Products, Inc.RacineWI54Dairy & Food Labs, Inc.San RamonCA62Decagon DevicesPullmanWA42Difco LaboratoriesDetroitMI63DQCJ ServicesSt. PaulMN59Ecolab Pest Elimination ServiceSt. PaulMN7Electro-Steam Generator CorporationAlexandriaVA15ENVIRONETICS, INC.BranfordCT21-Foss Food Technology CorporationEden PrairieMN48Gardex Chemicals Ltd.EtobicokeON58GENE-TRAK Systems CorporationFramingharmMA32Idetek Inc.SunnyvaleCA37IDEXX Laboratories, Inc.King of PrussiaPA25Idetek Inc.SunnyvaleCA37IDEXX Laboratories, Inc.RedmondWA20Kterzade, Ecolab Inc.St. PaulMN35International BioProducts, Inc.EnglewoodCO44Michelson LaboratoriesCombardIL8NASCO Whirl-PakFort AtkinsonWI69Nelson-Jameson, Inc.CombardIL8NASCO Whirl-PakMarishieldWI49Organoarteris, Inc.LombardIL8Naferodiagnostics, Inc.LombardIL6Naferodiagnostics, Inc.Lombar	Charles Felix Associates	Leesburg	VA	47
Copesan Services, Inc.BrookfieldWI34Custom Control Products, Inc.RacineWI54Dairy & Food Labs, Inc.San RamonCA62Decagon DevicesPullmanWA42Dific LaboratoriesDetroitMI63DQCI ServicesSt. PaulMN79Electro-Steam Generator CorporationAlexandriaVA15Evolta Pest Elimination ServiceSt. PaulMN7Electro-Steam Generator CorporationAlexandriaVA15Foss Food Technology CorporationEden PrairieMN48Gardex Chemicals Ltd.EtobicokeON58GeNE-TRAK Systems CorporationFraminghamMA32Gist-brocades Food Ingredients, Inc.King of PrussiaPA25Idetek Inc.SunnyvaleCA37Integrated BioSolutionsMonmouth JunctionNJ35International BioProducts, Inc.RedmondWA20Klenzade, Ecolab Inc.St. PaulMN33Lab Products InternationalRaleighNC39Meritech, Inc.EnglewoodCO44Michelson LaboratoriesCommerceCA43Michelson LaboratoriesCommerceCA43Michelson LaboratoriesCommerceCA43Michelson LaboratoriesMaranNC16PristerLaboratoriesCommerceCA43Michelson LaboratoriesMaranNC16<	Charm Sciences, Inc.	Malden	MA	57
Custom Control Products, Inc.RacineWI54Dary & Food Labs, Inc.San RamonCA62Decagon DevicesPullmanWA42Difoc LaboratoriesDetroitMI63DQC1 ServicesSt. PaulMN59Ecolab Pest Elimination ServiceSt. PaulMN7Electro-Steam Generator CorporationAlexandriaVA15ENVIRONETICS, INC.BranfordCT214Foss Food Technology CorporationEden PrairieMN48Gardex Chemicals Ltd.EtobicokeON58GENE-TRAK Systems CorporationFraminghamMA32Gist-brocades Food Ingredients, Inc.King of PrussiaPA25Idetek Inc.SunnyvaleCA37IDEXX Laboratories, Inc.RedmondWA20Integrated BioSolutionsMonmouth JunctionNJ35International BioProducts, Inc.RedmondWA20Klenzade, Ecolab Inc.St. PaulMN33Lab Products InternationalRaleighNC39NaSCO Whiti-PakFort AtkinsonWI69Nelson-Jameson, Inc.MarshfieldWI49Organon TeknikaDurhamNC16Promega CorporationMadisonWI52Q Laboratories GroupHomewoodIL46SmithKline Beecham Animal HealthExtonPA41Southeast Laboratories GroupHomewoodIL46	Copan Italia SpA	Bovezzo (Brescia)	ITALY	68
Dairy & Food Labs, Inc.San RamonCA62Decagon DevicesPullmanWA42Ditoo LaboratoriesDetroitMI63DQCI ServicesSt. PaulMN59Ecolab Pest Elimination ServiceSt. PaulMN7Electro-Steam Generator CorporationAlexandriaVA15ENVIRONETICS, INC.BranfordCT214Foss Food Technology CorporationEden PrairieMN48Gardex Chemicals Ltd.EtobicokeON58Gente Scham Song Food Ingredients, Inc.King of PrussiaPA25Idetek Inc.SunnyvaleCA37IDEXX Laboratories, Inc.WesitbrookME214Intergated BioSolutionsMonmouth JunctionNJ35International BioProducts, Inc.RedmondWA20Ktenzade, Ecolab Inc.St. PaulMN33Lab Products InternationalRaleighNC39Meritech, Inc.EnglewoodCO44Micro Diagnostics, Inc.LombardIL8NASCO Whirl-PakFort AtkinsonWI69Nelson-Jameson, Inc.MarshfieldWI49Organon TeknikaDurhamNC16PRISMMinneapolisMN17REMELLenexaKS50Siliker Laboratories GroupMinneapolisMN17REMELLenexaKS50Siliker Laboratories GroupMinneapolisMN	Copesan Services, Inc.	Brookfield	WI	34
Decagon DevicesPullmanWA42Difoo LaboratoriesDetroitMI63DQCI ServicesSt. PaulMN59Ecotab Pest Elimination ServiceSt. PaulMN7Electro-Steam Generator CorporationAlexandriaVA15ENVIRONETICS, INC.BranfordCT21-4Foss Food Technology CorporationEden PrairieMN48Gardex Chemicals Ltd.EtobicokeON58GENE-TRAK Systems CorporationFraminghamMA32Gist-brocades Food Ingredients, Inc.King of PrussiaPA25Idetek Inc.SunnyvaleCA37IDEXX Laboratories, Inc.WestbrookME21-1Intergrated BioSolutionsMonmouth JunctionNJ35International BioProducts, Inc.RedmondWA20Klenzade, Ecolab Inc.St. PaulMN33Lab Products InternationalRaleighNC39Meritech, Inc.EnglewoodCO44Micro Diagnostics, Inc.LombardIL8NASCO Whirl-PakFort AtkinsonWI69Organon TeknikaDurhamNC16Promega CorporationMadisonWI52Q Laboratories GroupMinamiFL36Siliker Laboratories GroupHomewoodIL46Sinith/Kine Beecham Animal HealthExtonPA41Southeast Laboratories GroupHomewoodIL46Sinit	Custom Control Products, Inc.	Racine	WI	54
Ditoc LaboratoriesDetroitMI63DQCI ServicesSt. PaulMN59Ecolab Pest Elimination ServiceSt. PaulMN7Electro-Steam Generator CorporationAlexandriaVA15ENVIRONETICS, INC.BranfordCT214Foss Food Technology CorporationEden PrairieMN48Gardex Chemicals Ltd.EtobicokeON58GENE-TRAK Systems CorporationFraminghamMA32Gist-brocades Food Ingredients, Inc.King of PrussiaPA25Idetek Inc.IbextookME214Integrated BioSolutionsMonmouth JunctionNJ35International BioProducts, Inc.RedmondWA20Ktenzade, Ecolab Inc.St. PaulMN33Lab Products InternationalRaleighNC39Meritech, Inc.EnglewoodCO44Michelson LaboratoriesCommerceCA43Micro Diagnostics, Inc.LombardIL8NASCO Whirl-PakFort AtkinsonWI49Organon TeknikaDurhamNC16PrilSMMiamiFL36Promega CorporationMadisonWI52Silliker Laboratories GroupMinneapolisMN17REMELLenexaKS50Silliker Laboratories GroupHomewoodIL46SmithKline Beecham Animal HealthExtonPA41Southeast Laboratory Div. of Microba	Dairy & Food Labs, Inc.	San Ramon	CA	62
DQCI ServicesSt. PaulMN59Ecolab Pest Elimination ServiceSt. PaulMN7Electro-Steam Generator CorporationAlexandriaVA15ENVIRONETICS, INC.BranfordCT21-4Foss Food Technology CorporationEden PrairieMN48Gardex Chemicals Ltd.EtobicokeON58GetNet-TRAK Systems CorporationFraminghamMA32Gist-brocades Food Ingredients, Inc.King of PrussiaPA25Idetek Inc.SunnyvaleCA37IDEXX Laboratories, Inc.WestbrookME21-4Integrated BioSolutionsMonmouth JunctionNJ35International BioProducts, Inc.RedmondWA20Klenzade, Ecolab Inc.St. PaulMN33Lab Products InternationalRaleighNC39Meritech, Inc.EnglewoodCO44Micro Diagnostics, Inc.LombardIL8NASCO Whirl-PakFort AtkinsonWI69Neston-Jameson, Inc.MarshfieldWI49Organon TeknikaDurhamNC16PRISMMiamiFL36Promega CorporationMadisonWI52Sililiker Laboratories GroupMinneapolisMN17REMELLenexaKS50Sililiker Laboratories GroupHornewoodIL46Southeast Laboratory Div. of Microbac LaboratoriesAtlantaGA23S	Decagon Devices	Pullman	WA	42
Ecolab Pest Elimination ServiceSt. PaulMN7Electro-Steam Generator CorporationAlexandriaVA15ENVIRONETICS, INC.BranfordCT21-1Foss Food Technology CorporationEden PrairieMN48Gardex Chemicals Ltd.EtobicokeON58GENE-TRAK Systems CorporationFraminghamMA32Gist-brocades Food Ingredients, Inc.King of PrussiaPA25Idetek Inc.SunnyvaleCA37IDEXX Laboratories, Inc.WestbrookME21-1Integrated BioSolutionsMonmouth JunctionNJ35Intermational BioProducts, Inc.RedmondWA20Klenzade, Ecolab Inc.St. PaulMN33Lab Products InternationalRaleighNC39Meritech, Inc.EnglewoodCO44Michelson LaboratoriesCommerceCA43Micro Diagnostics, Inc.LombardIL8NASCO Whirl-PakFort AtkinsonWI69Organon TeknikaDurhamNC16Promega CorporationMadisonWI52Q Laboratories, Inc.CincinnatiOH67R-TECH (Results Technology)MinneapolisMN17REMELLenexaKS50Stilliker Laboratories GroupHomewoodIL46SmithKline Beecham Animal HealthExtonPA41Southeast Laboratory Div. of Microbac LaboratoriesAtlanta	Difco Laboratories	Detroit	MI	63
Electro-Steam Generator CorporationAlexandriaVA15ENVIRONETICS, INC.BranfordCT21-7Foss Food Technology CorporationEden PrairieMN48Gardex Chemicals Ltd.EtobicokeON58GENE-TRAK Systems CorporationFraminghamMA32Gist-brocades Food Ingredients, Inc.King of PrussiaPA25Idetek Inc.SunnyvaleCA37IDEXX Laboratories, Inc.WestbrookME21-1Integrated BioSolutionsMonmouth JunctionNJ35International BioProducts, Inc.RedmondWA20Klenzade, Ecolab Inc.St. PaulMN33Lab Products InternationalRaleighNC39Meritech, Inc.EnglewoodCO44Micro Diagnostics, Inc.LombardIL8NASCO Whirf-PakFort AtkinsonWI69Nelson-Jameson, Inc.MarshfieldWI49Organon TeknikaDurhamNC16PRISMMiamiFL36Promega CorporationMadisonWI52Sililiker Laboratories GroupHomewoodIL46Sutheast Laboratories GroupLenexaKS50Sililiker Laboratories GroupHomewoodIL46Ortheast Laboratories GroupHomewoodIL46VicamWatertownMA29VicamWatertownMA29VicamNeepeanON<	DQCI Services	St. Paul	MN	59
ENVIRONETICS, INC.BranfordCT21-4Foss Food Technology CorporationEden PrairieMN48Gardex Chemicals Ltd.EtobicokeON58GetNE-TRAK Systems CorporationFraminghamMA32Gist-brocades Food Ingredients, Inc.King of PrussiaPA25Idetek Inc.SunnyvaleCA37IDEXX Laboratories, Inc.WestbrookME21-1Integrated BioSolutionsMonmouth JunctionNJ35International BioProducts, Inc.RedmondWA20Kienzade, Ecolab Inc.St. PaulMN33Lab Products InternationalRaleighNC39Meritech, Inc.EnglewoodCO44Michelson LaboratoriesCommerceCA43Micro Diagnostics, Inc.LombardIL8NASCO Whirl-PakFort AtkinsonWI69Nelson-Jameson, Inc.MarshfieldWI49Organon TeknikaDurhamNC16PRISMMiamiFL36Promega CorporationMalisonWI52Q Laboratories, Inc.CincinnatiOH67R-TECH (Results Technology)MinneapolisMN17REMELLenexaKS50Silliker Laboratories GroupHomewoodIL46SmithKline Beecham Animal HealthExtonPA41Southeast Laboratory Div. of Microbac LaboratoriesAtlantaGA23SPIRAL BIOTE	Ecolab Pest Elimination Service	St. Paul	MN	7
Foss Food Technology CorporationEden PrairieMN48Gardex Chemicals Ltd.EtobicokeON58GENE-TRAK Systems CorporationFraminghamMA32Gist-brocades Food Ingredients, Inc.King of PrussiaPA25Idetek Inc.SunnyvaleCA37IDEXX Laboratories, Inc.WestbrookME21-Integrated BioSolutionsMonmouth JunctionNJ35International BioProducts, Inc.RedmondWA20Klenzade, Ecolab Inc.St. PaulMN33Lab Products InternationalRaleighNC39Meritech, Inc.EnglewoodCO44Micro Diagnostics, Inc.LombardIL8NASCO Whirl-PakFort AtkinsonWI69Nelson-Jameson, Inc.MarshfieldWI49Organon TeknikaDurhamNC16Promega CorporationMadisonWI52Q Laboratories GroupKS5050Silliker Laboratories GroupHomewoodIL46SuthtKline Beecham Animal HealthExtonPA41Southeast Laboratory Div. of Microbac LaboratoriesAtlantaGA23SylPiRAL BIOTECH, INC.BethesdaMD5656Troy BiologicalsTroyMI60Unipath Co., Oxoid DivisionNepeanON3090Water Stainless Equipment Co., Inc.New LisbonWI45Weber Scientific, Inc. <t< td=""><td>Electro-Steam Generator Corporation</td><td>Alexandria</td><td>VA</td><td>15</td></t<>	Electro-Steam Generator Corporation	Alexandria	VA	15
Gardex Chemicals Ltd.EtobicokeON58GENE-TRAK Systems CorporationFraminghamMA32Gist-brocades Food Ingredients, Inc.King of PrussiaPA25Idetek Inc.SunnyvaleCA37IDEXX Laboratories, Inc.WestbrookME21-Integrated BioSolutionsMonmouth JunctionNJ35International BioProducts, Inc.RedmondWA20Klenzade, Ecolab Inc.St. PaulMN33Lab Products InternationalRaleighNC39Meritech, Inc.EnglewoodCO44Micro Diagnostics, Inc.LombardIL8NASCO Whirl-PakFort AtkinsonWI69Nelson-Jameson, Inc.MarshfieldWI49Organon TeknikaDurhamNC16Promega CorporationMadisonWI52Q Laboratories, Inc.CincinnatiOH67R-TECH (Results Technology)MinneapolisMN17REMELLenexaKS50Silliker Laboratories GroupHomewoodIL46SmithKline Beecham Animal HealthExtonPA41Southeast LaboratorionNepeanON30VicamWatertownMA29Walker Stainless Equipment Co., Inc.WatertownMA29Walker Stainless Equipment Co., Inc.NatertownMA29Walker Stainless Equipment Co., Inc.WatertownMA29Walker	ENVIRONETICS, INC.	Branford	CT	21-22
GENE-TRAK Systems CorporationFraminghamMA32Gist-brocades Food Ingredients, Inc.King of PrussiaPA25Idetek Inc.SunnyvaleCA37IDEXX Laboratories, Inc.WestbrookME21-Integrated BioSolutionsMonmouth JunctionNJ35International BioProducts, Inc.RedmondWA20Klenzade, Ecolab Inc.St. PaulMN33Lab Products InternationalRaleighNC39Meritech, Inc.EnglewoodCO44Michelson LaboratoriesCommerceCA43Micro Diagnostics, Inc.LombardIL8NASCO Whirl-PakFort AtkinsonWI69Nelson-Jameson, Inc.MarshfieldWI49Organon TeknikaDurhamNC16PRISMMiamiFL36Promega CorporationMadisonWI52Q Laboratories GroupMinneapolisMN17REMELLenexaKS50Silliker Laboratories GroupHomewoodIL46Southeast Laboratory Div. of Microbac LaboratoriesAtlantaGA23SPIRAL BIOTECH, INC.BethesdaMD56Troy BiologicalsTroyMI610Unipath Co., Oxoid DivisionNepeanON30VicamWatertownMA29Walker Stainless Equipment Co., Inc.New LisbonWI45Weber Scientific, Inc.Hamilton	Foss Food Technology Corporation	Eden Prairie	MN	48
Gist-brocades Fool Ingredients, Inc.King of PrussiaPA25Idetek Inc.SunnyvaleCA37IDEXX Laboratories, Inc.WestbrookME21-Integrated BioSolutionsMonmouth JunctionNJ35International BioProducts, Inc.RedmondWA20Klenzade, Ecolab Inc.St. PaulMN33Lab Products InternationalRaleighNC39Meritech, Inc.EnglewoodCO44Michelson LaboratoriesCommerceCA43Micro Diagnostics, Inc.LombardIL8NASCO Whirl-PakFort AtkinsonWI69Nelson-Jameson, Inc.MarshfieldWI49Organon TeknikaDurhamNC16PrisMMiarniFL36Promega CorporationMadisonWI52Q Laboratories GroupHomewoodIL46Smithkline Beecham Animal HealthExtonPA41Southeast Laboratory Div. of Microbac LaboratoriesAtlantaGA23SPIRAL BIOTECH, INC.BethesdaMD5656Troy BiologicalsTroyMI60N30VicamWatertownMA292920WatertownNA29292023International Holder LaboratoriesAtlantaGA23SpirAL (Results Technology)KineasaAtlantaGA23SpirAL BIOTECH, INC.BethesdaMD </td <td>Gardex Chemicals Ltd.</td> <td>Etobicoke</td> <td>ON</td> <td>58</td>	Gardex Chemicals Ltd.	Etobicoke	ON	58
Idetek Inc.SunnyvaleCA37IDEXX Laboratories, Inc.WestbrookME21-Integrated BioSolutionsMonmouth JunctionNJ35International BioProducts, Inc.RedmondWA20Klenzade, Ecolab Inc.St. PaulMN33Lab Products InternationalRaleighNC39Meritech, Inc.EnglewoodCO44Michelson LaboratoriesCommerceCA43Micro Diagnostics, Inc.LombardIL8NASCO Whirl-PakFort AtkinsonWI69NASCO Whirl-PakFort AtkinsonWI69Nelson-Jameson, Inc.MarshfieldWI49Organon TeknikaDurhamNC16Promega CorporationMadisonWI52Q Laboratories GroupMinneapolisMN17R-TECH (Results Technology)MinneapolisMN17REMELLenexaKS50Silliker Laboratories GroupHomewoodIL46SmithKline Beecham Animal HealthExtonPA41Southeast Laboratory Div. of Microbac LaboratoriesAtlantaGA23SPIRAL BIOTECH, INC.TroyMI610Unipath Co., Oxoid DivisionNepeanON3030VicamWatertownMA2929Walker Stainless Equipment Co., Inc.New LisbonWI45Weber Scientific, Inc.HamiltonNJ61	GENE-TRAK Systems Corporation	Framingham	MA	32
IDEXX Laboratories, Inc.WestbrookME21Integrated BioSolutionsMonmouth JunctionNJ35International BioProducts, Inc.RedmondWA20Klenzade, Ecolab Inc.St. PaulMN33Lab Products InternationalRaleighNC39Meritech, Inc.EnglewoodCO44Michelson LaboratoriesCommerceCA43Micro Diagnostics, Inc.LombardIL8NASCO Whirl-PakFort AtkinsonWI69Nelson-Jameson, Inc.MarshieldWI49Organon TeknikaDurhamNC16Promega CorporationMadisonWI52Q Laboratories GroupMinneapolisMN17REMELLenexaKS50Silliker Laboratories GroupHomewoodIL46Silliker Laboratories GroupHomewoodIL46Silliker Laboratory Div. of Microbac LaboratoriesAtlantaGA23SPIRAL BIOTECH, INC.BethesdaMD56Troy BiologicalsTroyMI60VicamWatertownMA29Walker Stainless Equipment Co., Inc.New LisbonWI45Weber Scientific, Inc.HamiltonNJ61	Gist-brocades Food Ingredients, Inc.	King of Prussia	PA	25
Integrated BioSolutionsMonmouth JunctionNJ35International BioProducts, Inc.RedmondWA20Klenzade, Ecolab Inc.St. PaulMN33Lab Products InternationalRaleighNC39Meritech, Inc.EnglewoodCO44Michelson LaboratoriesCommerceCA43Micro Diagnostics, Inc.LombardIL8NASCO Whirl-PakFort AtkinsonWI69Nelson-Jameson, Inc.MarshfieldWI49Organon TeknikaDurhamNC16PRISMMiamiFL36Promega CorporationMadisonWI52Q Laboratories, Inc.CincinnatiOH67R-TECH (Results Technology)MinneapolisMN17REMELLenexaKS50Silliker Laboratories GroupHomewoodIL46SmithKline Beecham Animal HealthExtonPA41Southeast Laboratory Div. of Microbac LaboratoriesAtlantaGA23SPIRAL BIOTECH, INC.BethesdaMD56Troy BiologicalsTroyMI60N30VicamWatertownMA29WatertownMA29Walker Stainless Equipment Co., Inc.HamiltonNJ61	Idetek Inc.	Sunnyvale	CA	37
International BioProducts, Inc.RedmondWA20Klenzade, Ecolab Inc.St. PaulMN33Lab Products InternationalRaleighNC39Meritech, Inc.EnglewoodCO44Michelson LaboratoriesCommerceCA43Micro Diagnostics, Inc.LombardIL8NASCO Whirl-PakFort AtkinsonWI69Nelson-Jameson, Inc.MarshfieldWI49Organon TeknikaDurhamNC16PRISMMiamiFL36Promega CorporationMadisonWI52Q Laboratories, Inc.CincinnatiOH67R-TECH (Results Technology)MinneapolisMN17REMELLenexaKS50Silliker Laboratories GroupHomewoodIL46SmithKline Beecham Animal HealthExtonPA41Southeast Laboratory Div. of Microbac LaboratoriesAtlantaGA23SPIRAL BIOTECH, INC.BethesdaMD56Troy BiologicalsTroyMI60Unipath Co., Oxoid DivisionNepeanON30VicamWatertownMA29Walker Stainless Equipment Co., Inc.New LisbonWI45Weber Scientific, Inc.HamiltonNJ61	IDEXX Laboratories, Inc.	Westbrook	ME	21-22
Klenzade, Ecolab Inc.St. PaulMN33Lab Products InternationalRaleighNC39Meritech, Inc.EnglewoodCO44Michelson LaboratoriesCommerceCA43Micro Diagnostics, Inc.LombardIL8NASCO Whirl-PakFort AtkinsonWI69Nelson-Jarneson, Inc.MarshfieldWI49Organon TeknikaDurhamNC16PRISMMiamiFL36Promega CorporationMadisonWI52Q Laboratories, Inc.CincinnatiOH67R-TECH (Results Technology)MinneapolisMN17REMELLenexaKS50Silliker Laboratories GroupHomewoodIL46SmithKline Beecham Animal HealthExtonPA41Southeast Laboratory Div. of Microbac LaboratoriesAtlantaGA23SPIRAL BIOTECH, INC.BethesdaMD56Troy BiologicalsTroyMI6Unipath Co., Oxoid DivisionNepeanON30VicamWatertownMA29Walker Stainless Equipment Co., Inc.New LisbonWI45Weber Scientific, Inc.HamiltonNJ61	Integrated BioSolutions	Monmouth Junction	NJ	35
Lab Products InternationalRaleighNC39Meritech, Inc.EnglewoodCO44Michelson LaboratoriesCommerceCA43Micro Diagnostics, Inc.LombardIL8NASCO Whirl-PakFort AtkinsonWI69Nelson-Jameson, Inc.MarshfieldWI49Organon TeknikaDurhamNC16PRISMMiamiFL36Promega CorporationMadisonWI52Q Laboratories, Inc.CincinnatiOH67R-TECH (Results Technology)MinneapolisMN17REMELLenexaKS50Silliker Laboratories GroupHomewoodIL46SmithtKline Beecham Animal HealthExtonPA41Southeast Laboratory Div. of Microbac LaboratoriesAtlantaGA23SPIRAL BIOTECH, INC.BethesdaMD56Troy BiologicalsTroyMI6Unipath Co., Oxoid DivisionNepeanON30VicamWatertownMA29Walker Stainless Equipment Co., Inc.New LisbonWI45Weber Scientific, Inc.HamiltonNJ61	International BioProducts, Inc.	Redmond	WA	20
Meritech, Inc.EnglewoodCO44Michelson LaboratoriesCommerceCA43Micro Diagnostics, Inc.LombardIL8NASCO Whirl-PakFort AtkinsonWI69Nelson-Jameson, Inc.MarshfieldWI49Organon TeknikaDurhamNC16PRISMMiamiFL36Promega CorporationMadisonWI52Q Laboratories, Inc.CincinnatiOH67R-TECH (Results Technology)MinneapolisMIN17REMELLenexaKS50Silliker Laboratories GroupHomewoodIL46SmithKline Beecham Animal HealthExtonPA41Southeast Laboratory Div. of Microbac LaboratoriesAtlantaGA23SPIRAL BIOTECH, INC.BethesdaMD56Troy BiologicalsTroyMI6Unipath Co., Oxoid DivisionNepeanON30VicamWatertownMA29Walker Stainless Equipment Co., Inc.New LisbonWI45Weber Scientific, Inc.HamiltonNJ61	Klenzade, Ecolab Inc.	St. Paul	MN	33
Michelson LaboratoriesCommerceCA43Micro Diagnostics, Inc.LombardIL8NASCO Whirl-PakFort AtkinsonWI69Nelson-Jameson, Inc.MarshfieldWI49Organon TeknikaDurhamNC16PRISMMiamiFL36Promega CorporationMadisonWI52Q Laboratories, Inc.CincinnatiOH67R-TECH (Results Technology)MinneapolisMN17REMELLenexaKS50Silliker Laboratories GroupHomewoodIL46SmithKline Beecham Animal HealthExtonPA41Southeast Laboratory Div. of Microbac LaboratoriesAtlantaGA23SPIRAL BIOTECH, INC.BethesdaMD56Troy BiologicalsTroyMI610Unipath Co., Oxoid DivisionNepeanON3030VicamWatertownMA2929Walker Stainless Equipment Co., Inc.New LisbonWI45Weber Scientific, Inc.HamiltonNJ61	Lab Products International	Raleigh		
Micro Diagnostics, Inc.LombardIL8NASCO Whirl-PakFort AtkinsonWI69Nelson-Jameson, Inc.MarshfieldWI49Organon TeknikaDurhamNC16PRISMMiamiFL36Promega CorporationMadisonWI52Q Laboratories, Inc.CincinnatiOH67R-TECH (Results Technology)MinneapolisMN17REMELLenexaKS50Silliker Laboratories GroupHomewoodIL46SmithKline Beecham Animal HealthExtonPA41Southeast Laboratory Div. of Microbac LaboratoriesAtlantaGA23SPIRAL BIOTECH, INC.BethesdaMD56Troy BiologicalsTroyMI6Unipath Co., Oxoid DivisionNepeanON30VicamWatertownMA29Walker Stainless Equipment Co., Inc.New LisbonWI45Weber Scientific, Inc.HamiltonNJ61	Meritech, Inc.	Englewood		
NASCO Whirl-PakFort AtkinsonWI69Nelson-Jameson, Inc.MarshfieldWI49Organon TeknikaDurhamNC16PRISMMiamiFL36Promega CorporationMadisonWI52Q Laboratories, Inc.CincinnatiOH67R-TECH (Results Technology)MinneapolisMN17REMELLenexaKS50Silliker Laboratories GroupHomewoodIL46SmithKline Beecham Animal HealthExtonPA41Southeast Laboratory Div. of Microbac LaboratoriesAtlantaGA23SPIRAL BIOTECH, INC.BethesdaMD56Troy BiologicalsTroyMI6Unipath Co., Oxoid DivisionNepeanON30VicamWatertownMA29Walker Stainless Equipment Co., Inc.New LisbonWI45Weber Scientific, Inc.HamiltonNJ61	Michelson Laboratories	Commerce		
Nelson-Jameson, Inc.MarshfieldWI49Organon TeknikaDurhamNC16PRISMMiamiFL36Promega CorporationMadisonWI52Q Laboratories, Inc.CincinnatiOH67R-TECH (Results Technology)MinneapolisMN17REMELLenexaKS50Silliker Laboratories GroupHomewoodIL46SmithKline Beecham Animal HealthExtonPA41Southeast Laboratory Div. of Microbac LaboratoriesAtlantaGA23SPIRAL BIOTECH, INC.BethesdaMD56Troy BiologicalsTroyMI6Unipath Co., Oxoid DivisionNepeanON30VicamWatertownMA29Walker Stainless Equipment Co., Inc.New LisbonWI45Weber Scientific, Inc.HamiltonNJ61				
Organon TeknikaDurhamNC16PRISMMiamiFL36Promega CorporationMadisonWI52Q Laboratories, Inc.CincinnatiOH67R-TECH (Results Technology)MinneapolisMN17REMELLenexaKS50Silliker Laboratories GroupHomewoodIL46SmithKline Beecham Animal HealthExtonPA41Southeast Laboratory Div. of Microbac LaboratoriesAtlantaGA23SPIRAL BIOTECH, INC.BethesdaMD56Troy BiologicalsTroyMI6Unipath Co., Oxoid DivisionNepeanON30VicamWatertownMA29Walker Stainless Equipment Co., Inc.New LisbonWI45Weber Scientific, Inc.HamiltonNJ61	NASCO Whirl-Pak			
PRISMMiamiFL36Promega CorporationMadisonWI52Q Laboratories, Inc.CincinnatiOH67R-TECH (Results Technology)MinneapolisMN17REMELLenexaKS50Silliker Laboratories GroupHomewoodIL46SmithKline Beecham Animal HealthExtonPA41Southeast Laboratory Div. of Microbac LaboratoriesAtlantaGA23SPIRAL BIOTECH, INC.BethesdaMD56Troy BiologicalsTroyMI6Unipath Co., Oxoid DivisionNepeanON30VicamWatertownMA29Walker Stainless Equipment Co., Inc.New LisbonWI45Weber Scientific, Inc.HamiltonNJ61		Marshfield		49
Promega CorporationMadisonWI52Q Laboratories, Inc.CincinnatiOH67R-TECH (Results Technology)MinneapolisMN17REMELLenexaKS50Silliker Laboratories GroupHomewoodIL46SmithKline Beecham Animal HealthExtonPA41Southeast Laboratory Div. of Microbac LaboratoriesAtlantaGA23SPIRAL BIOTECH, INC.BethesdaMD56Troy BiologicalsTroyMI6Unipath Co., Oxoid DivisionNepeanON30VicamWatertownMA29Walker Stainless Equipment Co., Inc.New LisbonWI45Weber Scientific, Inc.HamiltonNJ61	-	Durham	NC	
Q Laboratories, Inc.CincinnatiOH67R-TECH (Results Technology)MinneapolisMN17REMELLenexaKS50Silliker Laboratories GroupHomewoodIL46SmithKline Beecham Animal HealthExtonPA41Southeast Laboratory Div. of Microbac LaboratoriesAtlantaGA23SPIRAL BIOTECH, INC.BethesdaMD56Troy BiologicalsTroyMI6Unipath Co., Oxoid DivisionNepeanON30VicamWatertownMA29Walker Stainless Equipment Co., Inc.New LisbonWI45Weber Scientific, Inc.HamiltonNJ61		Miami		
R-TECH (Results Technology)MinneapolisMN17REMELLenexaKS50Silliker Laboratories GroupHomewoodIL46SmithKline Beecham Animal HealthExtonPA41Southeast Laboratory Div. of Microbac LaboratoriesAtlantaGA23SPIRAL BIOTECH, INC.BethesdaMD56Troy BiologicalsTroyMI6Unipath Co., Oxoid DivisionNepeanON30VicamWatertownMA29Walker Stainless Equipment Co., Inc.New LisbonWI45Weber Scientific, Inc.HamiltonNJ61	Promega Corporation			
REMELLenexaKS50Silliker Laboratories GroupHomewoodIL46SmithKline Beecham Animal HealthExtonPA41Southeast Laboratory Div. of Microbac LaboratoriesAtlantaGA23SPIRAL BIOTECH, INC.BethesdaMD56Troy BiologicalsTroyMI6Unipath Co., Oxoid DivisionNepeanON30VicamWatertownMA29Walker Stainless Equipment Co., Inc.New LisbonWI45Weber Scientific, Inc.HamiltonNJ61		Cincinnati		
Silliker Laboratories GroupHomewoodIL46SmithKline Beecham Animal HealthExtonPA41Southeast Laboratory Div. of Microbac LaboratoriesAtlantaGA23SPIRAL BIOTECH, INC.BethesdaMD56Troy BiologicalsTroyMI6Unipath Co., Oxoid DivisionNepeanON30VicamWatertownMA29Walker Stainless Equipment Co., Inc.New LisbonWI45Weber Scientific, Inc.HamiltonNJ61		Minneapolis		
SmithKline Beecham Animal HealthExtonPA41Southeast Laboratory Div. of Microbac LaboratoriesAtlantaGA23SPIRAL BIOTECH, INC.BethesdaMD56Troy BiologicalsTroyMI6Unipath Co., Oxoid DivisionNepeanON30VicamWatertownMA29Walker Stainless Equipment Co., Inc.New LisbonWI45Weber Scientific, Inc.HamiltonNJ61				
Southeast Laboratory Div. of Microbac LaboratoriesAtlantaGA23SPIRAL BIOTECH, INC.BethesdaMD56Troy BiologicalsTroyMI6Unipath Co., Oxoid DivisionNepeanON30VicamWatertownMA29Walker Stainless Equipment Co., Inc.New LisbonWI45Weber Scientific, Inc.HamiltonNJ61		Homewood		
SPIRAL BIOTECH, INC.BethesdaMD56Troy BiologicalsTroyMI6Unipath Co., Oxoid DivisionNepeanON30VicamWatertownMA29Walker Stainless Equipment Co., Inc.New LisbonWI45Weber Scientific, Inc.HamiltonNJ61		Exton	PA	
Troy BiologicalsTroyMI6Unipath Co., Oxoid DivisionNepeanON30VicamWatertownMA29Walker Stainless Equipment Co., Inc.New LisbonWI45Weber Scientific, Inc.HamiltonNJ61				
Unipath Co., Oxoid DivisionNepeanON30VicamWatertownMA29Walker Stainless Equipment Co., Inc.New LisbonWI45Weber Scientific, Inc.HamiltonNJ61				
VicamWatertownMA29Walker Stainless Equipment Co., Inc.New LisbonWI45Weber Scientific, Inc.HamiltonNJ61				
Walker Stainless Equipment Co., Inc.New LisbonWI45Weber Scientific, Inc.HamiltonNJ61				
Weber Scientific, Inc. Hamilton NJ 61				
West Agro Inc Kansas City MO 66				
-	West Agro Inc.	Kansas City	MO	66
World Dryer Corporation Berkeley IL 40				
Zep Manufacturing Co. Atlanta GA 26	Zep Manufacturing Co.	Atlanta	GA	26

432 DAIRY, FOOD AND ENVIRONMENTAL SANITATION/JULY 1993

IAMFES

	neauer n	equesis ioi
DFES	appropria	ite compan
7/93	quests a	re the res
itarians Inc	advertisin	ig.

DF

Reader requests for information are sent to the y. Follow-up on reader reponsibility of the company

national Association of Milk, Food and Environmental Sanitaria

The Advertisements cluded herein are necessarily endors by the International sociation of Milk, F and Environme Sanitarians, Inc.

Company	
Address	
City	State/Prov
Country	Zip
Phone Number	

Please send 128 129 130 131 132 133 134 135 136 137 138 167 168 169 170 171 172 173 174 175 176 177 180 181 182 183 184 185 186 187 188 189 190 193 194 195 196 197 198 199 200 201 202 206 207 208 209 210 211 212 213 214 215 216 219 220 221 222 223 224 155 156 157 158 159 160 161 162 163 164 298 299 300 301 302 337 338 339 340 341 342 343 344 345 346 350 351 352 353 354 355 356 357 358 142 143 144 145 146 147 148 149 150 151 233 234 235 236 237 246 247 248 250 251 252 253 254 259 260 261 262 263 264 265 266 265 266 267 272 273 274 275 276 277 278 279 280 285 286 287 288 289 290 291 292 293 325 326 327 328 329 330 104 105 106 107 108 109 117 118 119 120 121 122 123 124 125 312 313 314 315 227 228 240 241 305 306 318 319 333 112

DFES

7/93

IAMFES

Reader requests for information are sent to the appropriate company. Follow-up on reader requests are the responsibility of the company advertising.

International Association of Milk, Food and Environmental Sanitanans Inc.

The Advertisements included herein are not necessarily endorsed by the International Association of Milk, Food and Environmental Sanitarians, Inc.

Name	Title
Company	
Address	
City	State/Prov
Country	Zip
Phone Number	

Please send information on items circled below: Deadline 60 days from issue date 128 141 154 219 220 221 222 245 271 297 298 299 300 301 302 303 304 305 306 307 310 323 336 349 115 116 117 118 119 120 121 122 123 124 125 126 193 194 195 196 197 198 199 200 201 202 203 206 207 208 209 210 211 212 213 214 215 284 285 286 287 288 289 290 291 292 293 294 104 105 106 107 108 109 110 111 130 131 132 133 134 135 136 136 137 138 139 143 182 183 184 185 186 187 188 189 247 248 249 250 251 252 253 254 255 260 261 262 263 264 265 265 266 267 273 274 275 276 277 278 279 280 281 312 313 314 315 316 316 317 318 319 325 338 339 340 341 342 343 344 345 346 346 351 170 171 172 173 174 175 176 177 178 235 236 237 238 239 240 241 242 243 327 353 145 146 147 148 149 150 151 152 158 159 160 161 162 163 164 224 225 226 227 228 229 230 355 356 357 329 330 331 332 333 359 216 217 269 191

This second **Reader Service** Card is provided to allow co-workers to also respond to companies of interest.

To receive information on membership with IAMFES Circle 360 on this card

Place Stamp Here

IAMFES

200W Merle Hay Centre 6200 Aurora Ave. Des Moines, Iowa 50322

> Place Stamp Here

IAMFES

200W Merle Hay Centre 6200 Aurora Ave. Des Moines, Iowa 50322

New IAMFES Members

California

Ravi Arunachalam Graton Beverages, Inc. Graton

John Jackson Food 4 Less, Inc. La Habra

Reggie Jones California Cooperative Creamery Turlock

Dea Logie Chachies Foods, Inc. Oceanside

Grant Michelson Michelson Lab Commerce

Mohamed R. Patel Gardenia Foods Co. South Gate

District of Columbia

Kimberly A. Austin National Restaurant Assoc. Washington

Florida

Victor J. D'Angiolillo Tropicana Products, Inc. Bradenton

Shelley Meyer General Mills Restaurants Palm Beach Gardens

Georgia

Charles Beard Southeast Poultry and Egg Assoc. Tucker

James Disco Non Destructive Testing Div. Atlanta Harriet Gant J. Leek Associates Colquitt

Idaho

Charles G. Anselmo Panhandle Health District I Sandpoint

Mark Lowe Public Health District 6 Pocatello

Illinois

Kamendu C. Vasavada Dairy Research Foundation Elk Grove Village

Kansas

Terry Dekat Kansas State University Manhattan

Brenda Willard Kansas State University Manhattan

Louisiana

John R. Tessier Kleinpeter Farms Dairy Baton Rouge

Maryland

Leslie Bluhm Food and Drug Administration Gaithersburg

James H. Reeder Dairy Consultant Boonsboro

Massachusetts

Gary Cereno Colombo, Inc. Methuen Paul Heroux Big Y Foods, Inc. Feeding Hills

Minnesota

Robert Porter Grand Metropolitan Food Sector Minneapolis

Missouri

Carol J. Breeding University of Missouri Columbia

Terry S. Long Missouri State Milk Board Jefferson City

New Jersey.

Jan Brzezinski Firmenich, Inc. Princeton

Lisa Carroll Cumberland Dairy, Inc. Bridgeton

Thomas M. Frank Kings Supermarkets Eatontown

New York

Douglas F. Pallin Weight Watchers International Jericho

North Carolina

Craig Gentry Carolina-Virginia Milk Producers Charlotte

Pennsylvania

Kerr Dow H. J. Heinz Company Pittsburgh

DAIRY, FOOD AND ENVIRONMENTAL SANITATION/JULY 1993 433

South Carolina

Lorna A. Davidson C. F. Sauer Greenville

Charles C. King Meat Poultry Inspection Department Columbia

Tennessee

Shawn Johnson SW Laboratories, Inc. Knoxville

Texas

John Duke Tyler

Steven M. Fitzgerald Grand Prairie

David Griffith Campbell Taggart, Inc. Dallas

John Kelly Kernco Instruments Co., Inc. El Paso

Robert E. Kilburn US Army San Antonio

Michael P. Killian Texas A&M University College Station Steven C. Ricke Texas A&M University College Station

Mario Seminara Texas Department of Health Austin

Washington

Doug Jones Bremerton-Kitup Health District Bremerton

David L. Pearce US Army Lauey

Wisconsin

Lee Degner Jones Dairy Farm Fort Atkinson

Ken Kirby A&L Laboratories Edgerton

Ruth Gerber Rupp La Farge

Brian R. Vassar Copesan Services Brookfield

Judy Wahlig Fred Usinger, Inc. Milwaukee

Australia

Dianne Kerr Tecra Diagnostics Sydney

Bermuda

Jim H. Smith Dunkley's Dairy Devonshire

Canada

Jim DeLuca Shopsy's Foods Weston, Ontario

Yvonne Schiller City of Regina Health Department Regina

England

C. Bell Tecnical Division Laboratory Thames Ditton, Surrey

Netherlands

J. J. Veldhuis Stork-Amsterdam Amsterdam

South Africa

CM Veary Department of Veterinary Public Health Onderstepoort, Transvaal

Business Exchange "Classifieds"

Services / Products

IG MICROMED environmental inc.

Microbiology Testi	ng Specialists in:
•Food	•Water
 Environmental 	 Plant Sanitation
•HACCP	•Quality Assurance
•On-Site Inspections	•Shelf Life

Listeria, Salmonella, Vibrio, Campylobacter, other pathogens

Rapid, Confidential and Quality Service for all your Laboratory Testing Needs

Call Today for a Free Consultation

190 - 12860 Clarke Place Richmond, British Columbia Phone/Fax (604) 279-0666

CIRCLE READER SERVICE NO. 333

For Information on becoming a member of the **International Association of Milk, Food and Environmental Sanitarians,** please refer to page 439 of this issue.



CIRCLE READER SERVICE NO. 297



Ingman Labs, Inc. 2945-34th Avenue South Minneapolis, MN 55406 612-724-0121

CIRCLE READER SERVICE NO. 315

Food Testing & Analysis

Northeast Labs is a USDA-recognized Listeria Salmonella Lab, and also follows FDA protocols. Call us for • Shelf Life Studies: accelerated and real time • Spoilage and Complaint Diagnosis: microbial enumeration and identification of specific spoilage types—chemical breakdown food-borne illness—chemical contaminants—foreign matter • Specific Pathogen Exam: listeria—salmonella—staph enterotoxins • Fat Level Disputes on Meats: sampling by MICA—USDA Certified Lab #2376 • Nutritional Analysis



NORTHEAST LABORATORY SERVICES P.O. Box 788, Waterville, Maine 04901 207-873-7711

CIRCLE READER SERVICE NO. 309

See us at IAMFES 1993, Booth #43 **IAMFES Sustaining Member** Michelson Laboratories, Inc. 6280 Chalet Drive, Los Angeles, CA 90040 Telephone: (310) 928-0553 / (714) 971-0673 / FAX (310) 927-6625 COMPLETE DAIRY ANALYSIS **TECHNIQUES AVAILABLE:** SPECIALIZING IN: * Infrared Milk Analyzer * Mass Spectrometry * Gas Chromatography * Chemical * Microbiological Sugar Profile Fatty Acid Profile Vitamin A & D Quality Assurance * Atomic Absorption * Spectrophotometry Spectrofluorometry * Spiral Plater * Consulting * IMS-USPHS-FDA * Laser Counter * Micr opy Approved 06143 Vitek & Bactor * Inductively Coupled Plasma Also Offering: Milk Calibration Samples for Infra-red Milk Analyzer and Electronic Somatic Cell Counter

CIRCLE READER SERVICE NO. 340


Services / Products

IAMFES Sustaining Member

See us at IAMFES 1993, Booth #59







GOSSELIN & BLANCHET Butter-Making Equipment

New and used. Sales, Service, Parts.

B & J REPAIR SERVICE

• 4818 N. Bailey Rd. •

Coming Events

1993

August

•1-4,80th An	nual Meeting	of the Inte	rnational Asso	
ciation of M	ilk, Food and	Environn	nental Sanitar	
ians, Inc. to	be held at th	e Stouffer	Waverly Hote	
Atlanta, GA.	For more info	rmation ple	ase contact Juli	e
Heim at (80	0)369-6337	(US) or	(800)284-633	6
(Canada).				•

•10-11, Mini Workshop on the Management of Refrigerated and Frozen Foods in the Distribution System, sponsored by Purdue, Michigan State and Ohio State Universities, will be held at the Hilton Inn at the Airport, Indianapolis, IN. For program information please contact James V. Chambers, Purdue University, at (317)494-8279, William C. Haines, Michigan State University, at (517)355-2176 or Winston D. Bash, Ohio State University at (614)292-7004.

•16-20, Special Problems in Milk Protection, sponsored by the USPHS/FDA State Training Branch and the Pennsylvania Department of Agriculture to be held in Harrisburg, PA. For course information contact Richard Eubanks (301)443-5871 or Paul Hogue (717)787-4316.

•17-19, Special Problems Course, sponsored by the Texas Association of Milk, Food and Environmental Sanitarians, will be held at the Seven Oaks Hotel, 1400 Austin Hwy, San Antonio, TX. For more information, please contact Ms. Janie F. Park, TAMFES, P. O. Box 2363, Cedar Park, TX 78613-2363, (512)4458-7281.

September

•9-10, Wisconsin Laboratory Association Annual Meeting will be held at the Paper Valley Hotel, Appleton, WI. For more information please contact Wisconsin Laboratory Association, P. O. Box 28045, Green Bay, WI 54304.

•16-17, Minnesota Sanitarians Association, Inc.'s Annual Meeting will be held at the Earl Brown Center, St. Paul, MN. For more information contact Paul Nierman at (612)785-0484.

•17, Food Labels: Learning the New Language, A Workshop on the New FDA and USDA Food Labeling Requirements, will be held in Seattle, WA. This workshop is cosponsored by The American Dietetic Association Foundation and The Food Processors Institute and developed with a grant from Campbell Soup Company. For more information contact The Food Processors Institute (DLC), 1401 New York Avenue, NW, Suite 400, Washington, DC 20005, (202)393-0890.

•18, Food Labels: Learning the New Language, A Workshop on the New FDA and USDA Food Labeling Requirements, will be held in San Francisco, CA. This workshop is cosponsored by The American Dietetic Association Foundation and The Food Processors Institute and developed with a grant from Campbell Soup Company. For more information contact The Food Processors Institute (DLC), 1401 New York Avenue, NW, Suite 400, Washington, DC 20005, (202)393-0890.

•20-22, New York State Association of Milk and Food Sanitarians 70th Annual Conference will be held at the Holiday Inn, Genesee Plaza, Rochester, NY. For more information contact Janene Gargiulo at (607)255-2892.

•20-24, Special Problems in Milk Protection, sponsored by the USPHS/FDA State Training Branch and the Nevada Department of Human Resources to be held in Reno, NV. For more information contact Richard Eubanks (301)443-5871 or Joseph Nebe (702)687-4750.

•22-23, Third Annual Joint Conference of the South Dakota State Dairy Association and Dairy Fieldmen's Association will be held at the Ramkota Inn, Watertown, SD. For more information contact John Parsons, Dairy Science Department, (605)688-4116.

•27-30, Insect Cell Culture and Protein Expression with Baculovirus Vectors, sponsored by the American Type Culture Collection's Laboratory Workshops Department, will be held in Rockville, MD. For more information, please contact ATCC Workshops Manager, 12301 Parklawn Drive, Rockville, MD 20852, (301)231-5566, FAX (301)770-1805. •28-29, California Association of Dairy and Milk Sanitarians will hold their Annual Meeting at the Ontario Hilton, Ontario, CA. For more information contact John Bruhn, University of California-Davis, at (916)752-2191.

•28-30, Wyoming Environmental Health Association Annual Education Conference, in conjunction with the Wyoming Public Health Association, will be held at the Casper Hilton Inn, Casper, WY. For further information contact Kenneth Hoff at (307)235-9340.

October

•2, Food Labels: Learning the New Language, A Workshop on the New FDA and USDA Food Labeling Requirements, will be held in Orlando, FL. This workshop is co-sponsored by The American Dietetic Association Foundation and The Food Processors Institute and developed with a grant from Campbell Soup Company. For more information contact The Food Processors Institute (DLC), 1401 New York Avenue, NW, Suite 400, Washington, DC 20005, (202)393-0890.

•2-7, 36th Annual National Conference and Exposition of the Environmental Management Association will be held at the Holiday Inn Surfside, Clearwater Beach, FL. For further information on EMA and its national conference, please contact EMA, 4350 DiPaolo Center, Suite C, Dearlove Road, Glenview, IL 60025-5212, (708)699-6362 or (708)699-6EMA, FAX: (708)699-1703.

•3-8, 1993 National Safety Council Congress and Exposition "World Class Solutions" will be held at the McCormick Place, Chicago, IL. For more information, please contact Robin L. Ungerleider at (708)775-2303.

•6-8, Kansas Association of Sanitarians 64th Annual Educational Conference will be held at the Doubletree Hotel,

DAIRY, FOOD AND ENVIRONMENTAL SANITATION/JULY 1993 437

Overland Park, KS. For more information contact Galen Hulsing at (913)233-8961.

•6-9, 1993 Dairy Foods Industry Convention, sponsored by the Milk Industry Foundation, National Cheese Institute, International Ice Cream Association and American Butter Institute, along with their suppliers, will be held at the Palmer House Hilton, Chicago, IL. For more information, please contact Mary Vanderbeck at the International Dairy Foods Association, (202)296-4250.

•7-8, Fourteenth Annual Joint Educational Conference sponsored by the Wisconsin Association of Milk and Food Sanitarians, Wisconsin Environmental Health Association and Wisconsin Dairy Plant Fieldmen's Association, will be held at the Chula Vista Resort, Wisconsin Dells, WI. For further information contact, Neil Vassau, Publicity Chairperson, P.O. Box 7883, Madison, WI 53707, (608)267-3504.

•8, Food Labels: Learning the New Language, A Workshop on the New FDA and USDA Food Labeling Requirements, will be held in Atlanta, GA. This workshop is co-sponsored by The American Dietetic Association Foundation and The Food Processors Institute and developed with a grant from Campbell Soup Company. For more information contact The Food Processors Institute (DLC), 1401 New York Avenue, NW, Suite 400, Washington, DC 20005, (202)393-0890.

•9, Food Labels: Learning the New Language, A Workshop on the New FDA and USDA Food Labeling Requirements, will be held in Atlanta, GA (suburbs). This workshop is cosponsored by The American Dietetic Association Foundation and The Food Processors Institute and developed with a grant from Campbell Soup Company. For more information contact The Food Processors Institute (DLC), 1401 New York Avenue, NW, Suite 400, Washington, DC 20005, (202)393-0890.

•12-15, DNA Fingerprinting, sponsored by the American Type Culture Collection's Laboratory Workshops Department, will be held in Rockville, MD. For more information, please contact ATCC Workshops Manager, 12301 Parklawn Drive, Rockville, MD 20852, (301)231-5566, FAX (301)770-1805.

•13-14, Annual Conference of the North Central Cheese Industries Association to be held at the Sheraton Inn Airport Hotel, Minneapolis, MN. For further information contact E.A. Zottola, Executive Secretary, NCCIA, PO Box 8113, St. Paul, MN 55108.

•13-14, Iowa Association of Milk, Food and Environmental Sanitarians, Inc. Annual Meeting will be held at the Ramada Inn, Waterloo, IA. For more information, please contact Dale Cooper at (319)927-3212.

•16, Food Labels: Learning the New Language, A Workshop on the New FDA and USDA Food Labeling Requirements, will be held in Denver, CO. This workshop is cosponsored by The American Dietetic Association Foundation and The Food Processors Institute and developed with a grant from Campbell Soup Company. For more information contact The Food Processors Institute (DLC), 1401 New York Avenue, NW, Suite 400, Washington, DC 20005, (202)393-0890.

To insure that your meeting time is published, send announcements at least 90 days in advance to: IAMFES, 200W Merle Hay Centre, 6200 Aurora Avenue, Des Moines, IA 50322.

438 DAIRY, FOOD AND ENVIRONMENTAL SANITATION/JULY 1993

Index of Advertisers

Page

Com	

Accurate Metering Corp
AMPCO Pumps
Anderson Instruments, Inc
Applied Research Institute
APV Homogenizer Division (Gualin/Rannie)420
Atkins Technical, Inc
Becton Dickinson Microbiology
SystemsInside Back Cover
Capitol Vials/ Capitol Spouts
Charm Sciences, Inc Back Cover
Columbus Instruments International
Deibel Laboratories, Inc
Eastern Crown Inc
Educational Foundation of the National
Restaurant Assn
Food & Dairy Expo '93413
Food and Dairy Quality Management, Inc
Fluid Metering, Inc
Gardex Chemicals, Ltd416
GENE-TRAK Systems
Gist-brocades Food Ingredients
IDEXX Laboratories, Inc
KenAg
Klenzade, Div. of Ecolab, Inc
Marcor Development Corp415
McGlaughlin Oil Co
Meritech, Inc
MicroCheck, Inc
NASCO
Nelson-Jameson, Inc
Northland Food Laboratory, Inc
Prosser/Enpo (Sellers)
Seiberling & Associates
SmithKline-Beecham Animal
HealthInside Front Cover
Stochos, Inc
VICAM
Walker Stainless Equipment Co., Inc
West Agro, Inc
World Dryer Corp 407

Business Exchange "Classifieds"

L.J. Bianco & Associates435DQCI Services, Inc.436E.C. Industries, Inc.436Environmental Systems Service, Ltd.436IG MicroMed Environmental, Inc.435Ingman Labs, Inc.435Michelson Laboratories, Inc.435Northeast Laboratory Services435Whittaker & Associates436	B & J Repair Service	
E.C. Industries, Inc	L.J. Bianco & Associates	
Environmental Systems Service, Ltd	DQCI Services, Inc.	436
IG MicroMed Environmental, Inc	E.C. Industries, Inc.	436
Ingman Labs, Inc.435Michelson Laboratories, Inc.435Northeast Laboratory Services435	Environmental Systems Service, Ltd	436
Michelson Laboratories, Inc	IG MicroMed Environmental, Inc.	435
Northeast Laboratory Services	Ingman Labs, Inc.	435
	Michelson Laboratories, Inc.	
Whittaker & Associates	Northeast Laboratory Services	435
	Whittaker & Associates	436



International Association of Milk, Food and Environmental Sanitarians, Inc.

MEMBERSHIP APPLICATION

MEMBERSHIP

Membership Plus \$80 (Includes Dairy, Food and Environmental Sanitation and the Journal of Food Protection)

- □ Membership with Dairy, Food and Environmental Sanitation \$50
- Check here if you are interested in information on joining your state/province chapter of IAMFES

SUSTAINING MEMBERSHIP

Membership with BOTH journals \$450 Includes exhibit discount, July advertising discount, company monthly listing in both journals and more.

STUDENT MEMBERSHIP

□ Membership Plus including BOTH journals \$40

□ Membership with Dairy, Food and Environmental Sanitation \$25

□ Membership with the Journal of Food Protection \$25

*Student verification must accompany this form

 Image: Surface
 POSTAGE CHARGES: Outside the U.S. add \$15 per journal surface rate OR \$95

 Image: AIRMAIL
 per journal AIRMAIL rate. U.S. funds only, drawn on U.S. Bank.

PRINT OR TYPE . . . ALL AREAS MUST BE COMPLETED IN ORDER TO BE PROCESSED

Name	Compar	ny Name	
Job Title		Office Phone #	
Address		FAX #	
City	State/Province	_ Country	Zip
Renewal Ne	w Membership/Subscription		TO PROCESS
MAIL ENTIRE FORM TO: IAMFES 200W MERLE HAY CENTRE 6200 AURORA AVENUE DES MOINES, IA 50322		CHECK OR MONEY OR MASTER CARD VISA AMERICAN EXPRESS	U.S. FUNDS on U.S. BANK
OR USE YOUR CHARGE CARD (800)284-6336 (Canada) 515-276-3344 FAX 515-276-8655		XP. DATE	

IAMFES

	International Association of Milk, Food a	nd Environmental Sanitarians, Inc.	
	IAMFES B	ooklets	
Qty.		Total \$	
	Procedures to Investigate Waterborne Illness \$5.00/member; \$7.50/non-member		
	Procedures to Investigate Foodborne Illness - ner \$5.00/member; \$7.50/non-member	w 4th Edition	
	Procedures to Investigate Arthropod-borne and F \$5.00/member; \$7.50/non-member	odent-borne Illness	_
	Procedures to Implement the Hazard Analysis Cr \$5.00/member; \$7.50/non-member	itical Control Point System	_
	Pocket Guide To Dairy Sanitation \$.50/member; \$.75/non-member (minimum order	of 10) (\$2.50 shipping for each order of 10)	
	Multiple copies available at reduced prices.	Subtotal	
		Shipping Add \$1.50 for first item. \$.75 for each additional item Booklet Total	
	3-A Sanitary	Standards Total \$	
Qty.	Complete set 3-A Dairy Standards \$33 member; \$49.50 non-member		
	Complete set 3-A Dairy & Egg Standards \$48 member; \$72 non-member		
	3-A Egg Standards \$28 member; \$42 non-member		_
	Five-year Service on 3-A Sanitary Standards 3-A Dairy & Egg Standards \$44 member; \$66 non-member		
		Subtotal ———— U.S. Shipping ———	
		Add \$3.25 for each item	
		Shipping Outside U.S. ———	
		Add \$8.25 3-A Sanitary Standards Total	
P	PRINT OR TYPE ALL AREAS MUST BE CO		
Name		Company Name	
Address			
	State/Province	Country Zip	
		PAYMENT MUST BE ENCLOSE IN ORDER TO PROCESS	ED
MAIL ENTIRE F	FORM TO:	CHECK OR MONEY ORDER MASTER CARD	
IAMFES		VISA	
200W MERLE H 6200 AURORA		AMERICAN EXPRESS	
DES MOINES, I		U.S. FUNDS on U.S.B	BANK
1005 00		CARD #	
	Charge Card Order) CHARGE CARD 1-800-369-6337 (US)	EXP. DATE	
1-800-284-6336	(Canada)		
515-276-3344	FAX 515-276-8655	YOUR SIGNATURE	
440 DAIRY, FO	OOD AND ENVIRONMENTAL SANITATION/JULY 1993		

BECTON DICKINSON MICROBIOLOGY SYSTEMS

Choosing media for your laboratory can be a challenge. That's why more and more labs rely on **BBL** dehydrated, prepared plated, bottled and tubed media. Providing a comprehensive selection of value-added products and services that includes:

- A complete offering of *over 200* standard referenced formulations
- Unique specialty media and proprietary formulations
- Dedicated lot reservation and custom packaging
- Consistent local daily delivery

So for superior value, proven cost-effectiveness and enhanced lab efficiency, use **BBL**[®] **Media**-the right fit. To find out how **BBL**[®] **Media** fits your lab, call us toll-free at 1-800-638-8663 and ask for the Industrial Media Specialist.



BBL is a trademark of Becton Dickinson and Company. ©1992 Becton Dickinson and Company Becton Dickinson Microbiology Systems Cockeysville, MD 21030 800-638-8663

BBL

Media.

The Rig



Please circle No. 135 on your Reader Service Card See us at the 1993 IAMFES Annual Meeting, Booth #28 IAMFES Sustaining Member

<section-header>

Charm II — the only one that does it all!

- Assays for 9 families of antibiotics (beta-lactams, sulfonamides, tetracyclines, macrolides, aminoglycosides, novobiocin, spectinomycin, chloramphenicol, folic acid analogs)
- •Alkaline phosphatase (CAP Test) 4 minutes
- Charm Aflatoxin Test (CAT) 10 minutes
- 15 minute pesticide test for all organophosphates and N-methylcarbamates
- Charm ABC total bacteria count (7 minutes), shelf life prediction (18 - 24 hour incubation, 7 minute assay), total sanitation test (2 minutes), swab microbiological test (7 minutes)
- •Charm Transit Test run by the hauler, results in 3 minutes at the plant
- C2Soft computer program for automatic input, analysis & storage of Charm II results

•In a single system!

CHARM SCIENCES INC.

36 FRANKLIN STREET, MALDEN, MA 02148-4120 U.S.A. TEL: (617) 322-1523 FAX: (617) 322-3141

Please circle No. 185 on your Reader Service Card See us at the 1993 IAMFES Annual Meeting, Booth #57 IAMFES Sustaining Member Nothing works like a Charm.

