ISSN:0273-2866 Box 701 Ames, Iowa 50010 May 1988 Vol. 8, No. 5 Pages 233-288 \$6.00

UNIVERSITY MICROFILMS INTERNATIONAL 300 NORTH ZEEB ROAD ANN ARBOR, MI

3 111

48106


R

A Publication of the International Association of Milk, Food and Environmental Sanitarians, inc.

Field Evaluation of Well Purging Procedures

AIB to Conduct a Food Plant Microbiology Course

Mastitis Control Practices Vary in Effectiveness



Milk Handling and Quality in New York State Public Schools

AOAC to Offer New Short Course on Sampling

Plant Section of IAMFES Dairy Quality and Safety Committee to be Formed at Annual Meeting

75th IAMFES Annual Meeting July 31-August 4, 1988 Tampa, Florida Enjoy ... the 75th JAMFES



Annual Meeting July 31-August 4,

HYATT REGENCY EWestshore

AT TAMPA INTERNATIONAL

Meeting & Hotel Registration Forms on page 283 & 285

Fact Sheet

Location :

- On the shores of Old Tampa Bay
- Four minutes, door to door, from Tampa International Airport
 Adjacent to the Westshore Business District
- Adjacent to the westshore Busin
 6 miles to downtown Tampa
- In close proximity to the best of area shopping, nightlife and
- In close proximity to the best of area snopping, highlife and attractions
- Nestled amidst a 35-acre nature preserve

Guest Rooms :

- 448 Luxuriously appointed rooms
- 16 Tower suites with wetbar
- 8 Waterside suites in our Casita Conference Villas
- 40 Guest rooms are available on our bi-level Regency Club. Special amenities are available for the executive traveler.
- All guest rooms feature honor bars

Casitas:

- Located waterside, on the southern tip of the property
- Casita Conference Villas house 48 guest rooms in a relaxed atmosphere
- 8 Conference/hospitality parlors provide a unique setting for social and business functions

Personalized Guest Services :

- Complimentary airport shuttle
- Complimentary golf course shuttle for individual players
- Complimentary shuttle to the Westshore business district
- Full-time Concierge department
- Limousine service available

(800) 228-9000

Meeting Facilities:

- 10,500 Square foot Audubon Ballroom, divisible into 6 sections
- 13 Additional breakout rooms
- Second largest ballroom in Tampa and the largest amount of meeting space in the Westshore area.
- The West end of the Audubon Ballroom and 6 breakout rooms offer superb waterviews.

Recreational Activities :

- Private beach with watersports
- 2 Freeform pools and whirlpools
- Tennis and racquetball courts
- Complete fitness center with aerobics, weight room, sauna and massage therapy
- Deep water channel with boat dock
- Golf privileges at nearby courses

Restaurant/Lounges:

3 Restaurants, 4 Lounges offer a variety of dining and entertainment options

- Seychelles, our rooftop restaurant, offers Northern Italian culsine and seats 105.
- Oystercatchers, our freestanding seafood restaurant provides seating for 140.
- Le Cafe, located on the lobby level, serves breakfast, lunch and dinner and seats 140.

Hotel (813) 874-1234

FOR MORE INFORMATION ON THESE FIRMS SIMPLY CHECK BOX BY COMPANY NAME AND MAIL TODAY.

- Bar-Bei Fabricating Co., Inc. Mauston, WI 53948, 608-847-4131 New and Rebuilt Tanks for the Dairy, Food, and Chemical Industries.
- Aquafine Corporation
 Valencia, CA
 800-423-3015
 Ultraviolet Water Purification Products.
- Walker Stainless Equipment Co. Stainless Steel Transportation, Storage, and Processing Equipment. 608-562-3151.
- Service Tectonics Instrument
 33 North River Road
 Mt. Clemens, MI 48043-9990
 1-800-521-8804, 313-465-8400.
 Portable Temperature Measuring Equipment.
- Procedures to investigate Food-borne ilinesses
 Scott Wells, IAMFES Office
 800-525-5223
 P.O. Box 701
 Ames, Iowa 50010
 Procedures to investigate Waterborne ilinesses
 Scott Wells, IAMFES Office
- 800-525-5223

 P.O. Box 701

 Ames, Iowa 50010

 Procedures to investigate Arthropodand Rodent-borne ilinesses

 Scott Wells, IAMFES Office

 800-525-5223

 P.O. Box 701

 Ames, Iowa 50010

 New Food Science/Engineering
 - Books. Special Offer of Recent Books Including Books on Sale. Free Brochures.
- Nutritional Labeling Analysis Listeria, Salmonella Testing Radon Testing EPA Water Analysis Heavy Metal Analysis Residue Analysis Soil Testing 402-334-7770 A & L Midwest Labs Environmental Protection Systems 160 Upton Drive; Jackson, MS 39209 800-523-0659 Microbiological and Q.A./Q.C. Testing.
- 3A Sanitary Standards
 Scott Wells, IAMFES Office
 800-525-5223
 P.O. Box 701
 Ames, Iowa 50010

Include Return Address:


Place Stamp Here

DFS 5/87

IAMFES

P.O. Box 701 502 E. Lincoln Way Ames, Iowa 50010

THE CLEAN HOMOGENIZER







P.O. Box 371856 Cincinnati, OH 45222-1856 Call toll free 800-543-4461 In Ohio call 800-344-8569. Minimize Contamination with the Colworth Stomacher[®] Lab Blender...Exclusively from Tekmar.

The Stomacher is a proven method for quick, contamination-free removal of intact microbes from food and other samples because blending is done in sterile plastic bags. There is never contact between your sample and the machine. Most samples are processed in 30-60 seconds, and there is no clean-up between samples. Applications:

- Dairy
- Frozen Foods
- Canned & Processed Foods
- Meat, Poultry & Fish
- Flour Products
- Fruits & Vegetables

Tekmar

P.O. Box 371856 Cincinnati, OH 45222-1856 Call toll free 800-543-4461 In Ohio call 800-344-8569.

- Send me more on how I can clean up my Microbial Tests!
- Send information on new lab bags for the Stomacher.

Have salesman call.

Name
Institution
Dept
Street
City
State
Zip
Phone

DAIRY AND FOOD SANITATION/ MAY 1988

IAMFES Sustaining Members

ABC Research, P.O. Box 1557, Gainesville, FL 32602 Accurate Metering Systems, Inc., 1651 Wilkening

Court, Schaumburg, IL 60173 Aeration Technical Services, 4100 Peavey Rd.,

Chaska, MN 55318

Alex C-Fegusson Co., Spring Mill Dr., Frazier, PA 19355

Alfa-Laval, Inc., Agri-Group, 11100 North Congress Avenue, Kansas City, MO 64153

Alpha Chemical Services, Inc., P.O. Box 431, Stoughton, MA 02072

Anderson Chemical Co., Box 1041, Litchfield, MN 55355

Anderson Instrument Co., RD 1, Fultonville, NY 12072

Angenics, Inc., 100 Inman St., Cambridge, MA 02139

Aquafine, 25230 W. Ave. Stanford, Valencia, CA 91355

Artek Systems Corp., 170 Finn Court, Farmingdale, NY 11735

Associated Milk Producers, Inc., 830 N. Meacham Rd., Schaumburg, IL 60195

Babson Bros. Co., 1354 Enterprise Dr., Rameoville II 60441

Becton Dickinson Microbiology Systems, P.O. Box 243, Cockeysville, MD 21030

Belmonte Park Laboratories, 1415 Salem Ave., Dayton, OH 45406

Bio Control Systems Inc. 19805 North Creek

Parkway, Bothell, WA 98011 Borden, Inc., Dairy & Services Div., 16855

Northchase, Houston, TX 77060 Canada Packers, 5100 Timbelea Blvd., Mississauga, Ontario L4W 2S5 Canada

Capital Vile Corp., P.O. Box 611, Fonda, NY 12068

Chem Bio Laboratories, 5723 West Fullerton Ave., Chicago, IL 60639

Chemland, Inc., 1298 South Walnut, Turlock, CA

95380 Control One Inc., P.O. Box 493, Old Greenwich,

CT 06870 Dairilab Services, 2415 Western Ave., Manitowoc,

WI 54220 Dairy & Food Labs Modesto, Inc., 1581 Cummins

Dr., Suite 155, Modesto, CA 95351 Dairy Quality Control Inst., 2353 No. Rice St., St.

Paul, MN 55113

Dairymen, Inc., 10140 Linn Station Road, Louisville KY 40223

Darigold, 635 Elliott Ave. W., Seattle, WA 98109 Dean Foods, 1126 Kilburn Ave., Rockford, IL 61101

Difco Laboratories, P.O. Box 1058, Detroit, MI 48232

Diversey/Wyandotte, 1532 Biddle Ave., Wyandotte, MI 48192

Domino's Pizza, Inc., 30 Frank Lloyd Wright, Ann Arbor, MI 48198

DTR Temperature Recorder, 1408 N. Carpenter Rd., Unit 1C, Modesto, CA

Dynisco Inc., 10 Oceana Way, Norwood, MA 02062

Eastern Crown, Inc., P.O. Box 216, Vernon, NY 13476

Educational Testing Services, 225 Langhorne Lardley Rd., Laughorn, PA 19047

Environmental Test Systems, Inc., P.O. Box 4659, Elkhart, IN 46514

Foss Food Technology Corporation, 10355 West 70th St., Eden Prairie, MN 55344

FRM Chem, Inc., P.O. Box 207, Washington, MO 63090

GAF, 1361 Alps Road, Wayne, NJ 07470 GENE-TRAK Systems, 31 New York Ave., Fram-

ingham MA 01701 Gerber Products Co., 445 State St., Fremont, MI

49412 Gist-Brocades, P.O. Box 241068, Charlotte, NC

28224 Henkel Corp., 300 Brookside Ave., Ambler, PA

19002 H. B. Fuller Co., Monarch Chemicals Div., 3900

Jackson St. NE, Minneapolis, MN 55421

IBA Inc., 27 Providence Rd., Millbury, MA 01527 Kendall Co., 95 West St., Walpole, MA 02081

Klenzade Division, Economics Laboratory, Inc. 3050 Metro Drive, Suite 208, Bloomington, MN 55420

Box 9154 Rosslyn Station, Arlington, VA 22209 Metz Sales, Inc., 522 West First St., Williamsburg,

Michelson Labs, 4555 Produce Plaza, Los Ange-

Mid America Dairymen, Inc., P.O. Box 1837 SSS.

Milk Marketing, Inc., P.O. Box 36050, Strongsville,

Minnesota Valley Testing Laboratories, 326 Center St., New Ulm, MN 56073

Nalge Co., P.O. Box 365, Rochester, NY 14602 Nasco International, 901 Janesville Ave., Fort

Atkinson, WI 53538 National Mastitis Council, 1840 Wilson Blvd, Ar-

lington, VA 22201 National Milk Producers Federation, 1840

Wilson Blvd., Arlington, VA 22201

National Sanitation Foundation, P.O. Box 1468, Ann Arbor, MI 48106

Norton Company Transflow Tubing, P.O. Box 350, Akron, OH 44309

Oregon Digital Systems Inc., 885 N.W. Grant Ave., Corrallis, OR 97330

Organon Teknika, 800 Capitola Dr., Durham, NC 27713

Oxoid USA, Inc., 9017 Red Branch Rd., Columbia, ND 21045

Penicillin Assays, Inc., 36 Franklin St., Malden, MA 02148

Petrolane, 607 S. Blvd., Baraboo, WI 53913 The Pillsbury Company, 311 Second St., S.E.,

Minneapolis, MN 55414

Ross Laboratories, 625 Cleveland Ave., Columbus, OH 43216

Seiberling Associates, Inc., 11415 Main St., Roscoe, IL 61073

Silliker Labs, 1304 Halsted St., Chicago, Heights, IL 60411

SmithKline Animal Health Products, P.O. Box 2650, West Chester, PA 19380

Sparta Brush Co. Inc., P.O. Box 317, Sparta, WI 54656

Swagelock Co., 29500 Solon Rd., Solon, OH 44139

Tekmar Co., 10 Knollcrest Dr., Cincinnati, OH 45222

Time Products, Inc., 3780 Browns Mill Rd SE, Atlanta, GA 30354

The Stearns Tech Textile Co., 100 Williams St., Cincinnati, OH 45215

3M/Medical-Surgical Div., 255-5S-01, 3M Center, St. Paul, MN 55144-1000

Universal Milking Machine Div., Universal Coops, Inc., Dairy Equipment Dept., P.O. Box 460, Minneapolis, MN 55440

Vitek Systems, 719 Alexander Rd., P.O. Box 3103, Princeton, NJ 08540

Walker Stainless Equipment Co., 601 State St., New Lisbon, WI 53950

West Agro Inc., 11100 N. Congress Ave., Kansas City, MO 64153

Dairy and Food Sanitation (ISSN:0273-2866) is published monthly by the International Association of Milk. Food and Environmental Sanitarians. Inc., executive offices at PO Box 701, 502 E. Lincoln Way, Ames, IA 50010. Printed by Heuss Printing, Inc., 911 Second St., Ames, IA 50010. Second-class postage paid at Ames, IA. Postmaater: Send address changes to IAMFES, 502 E. Lincoln Way, Ames, IA 50010-0701.

Manuscripts: Correspondence regarding manuscripts and other reading material should be addressed to Kathy Hathaway, PO Box 701, Ames, IA 50010-0701. 515-232-6699.

"Instructions to Contributors" can be obtained from the editor

Orders for Reprints: All orders should be sent to IAMFES, Inc., PO Box 701, Ames, IA 500100701. Note: Single copies of reprints are not available from this address; address reprint requests to principal author.

Buainess Matters: Correspondence regarding business matters should be addressed to Kathy R. Hathaway, IAMFES, PO Box 701, Ames, IA 50010-0701.

Subscription Rates: \$75.00 per volume, one volume per year, January through December. Single copies \$6.00 each. No cancellations accepted.

Sustaining Membership: A sustaining membership in IAMFES is available to companies at a rate of \$375 per year, which includes \$100 credit toward an ad in the "annual meeting issue" of the Journal, the July issue. For more information, contact IAMFES, PO Box 701, Ames, IA 50010-0701. 515-232-6699.

Membership Dues: Membership in the Association is available to individuals only. Direct dues are \$33 per year and include a subscription to Dairy and Food Sanitation. Direct dues and the Journal of Food Protection are \$58.00 Affiliate and International Membership include both journals for \$58, plus affiliate dues. Student membership is \$17.00 per year, with verification of student status, and includes Dairy and Food Sanitation or Journal of Food Protection. No cancellation accepted.

Claima: Notice of failure to receive copies must be reported within 30 days domestic, 90 days foreign. All correspondence regarding changes of address and dues must be sent to IAMFES, Inc., PO Box 701, Ames, IA 50010-0701, 515-232-6699

Maryland & Virginia Milk Prod. Assn., Inc., P.O. PA 16693

les CA 90058

800 W. Tampa, Springfield, MO 65805

OH 44136

IAMFES OFFICERS AND EXECUTIVE BOARD

President, LEON TOWNSEND, Milk Control Branch, Dept. of Health Services, 275 East Main St., Frankfort, KY 40601.

President-Elect, ROBERT GRAVANI, 8A Stocking Hall, Cornell University, Ithaca, NY 14853.

Vice-President, RON CASE, Kraft, Inc., Kraft Court-OP/5, Glenview, IL 60025. Secretary, BOB SANDERS, PHS/FDA, 200 C St. S.W., Washington, D.C. 20204 Past-President, ROY GINN, Dairy Quality Control Inst., 2353 No. Rice St., Room 110, St. Paul, MN 55113.

Affiliate Council Chrpn., WILLIAM W. COLEMAN II, Minnesota Dept. of Agric., 90 West Plato Blvd., St. Paul, MN 55107.

EDITORS

KATHY MOORE HATHAWAY, *Editor and Executive Manager*, Box 701, Ames, Iowa 50010

MARGARET THORNTON MARBLE, Associate Editor, Box 701, Ames, Iowa 50010

HENRY ATHERTON, Technical Editor, University of Vermont, Carrigan Hall, Burlington, VT 05405.

EDITORIAL BOARD

K. ANDERSON Ames, IA
H. V. ATHERTON Burlington, VT
K. J. BAKER Rockville, MD
S. BARNARD University Park, PA
H. BENGSCH Springfield, MO
F. BODYFELT Corvallis, OR
J. BRUHN Davis, CA
J. BURKETT Sioux City, IA
J. CHAMBERS West Lafayette, IN
W. CLARK Chicago, IL
W. W. COLEMAN St. Paul, MN
O. D. COOK Rockville, MD
R. DICKIE Madison, WI
F. FELDSTEIN Culpeper, VA
R. FUQUA Mt. Juliet, TN
J. GERBERICH Eau Claire, WI
P. HARTMAN Ames, IA
C. HINZ Le Roy, NY
D. JOLLEY Bradenton, FL
W. LAGRANGE Ames, IA
J. LITTLEFIELD Austin, TX
P. MARTIN Warrenville, IL
J. MIRANDA Los Angeles, CA
D. NEWSLOW Orlando, FL
D. PEPER Sioux City, IA
M. PULLEN St. Paul, MN
J. REEDER Arlington, VA
D. ROLLINS Springfield, MO
R. SANDERS Washington, DC
P. C. VASAVADA River Falls, WI
E. O. WRIGHT Bella Vista, AR

Dairy	andFo	od San	itation
CONTENTS	Vol. 8	No. 5	MAY, 1988

ARTICLES:

- Field Evaluation of Well Purging Procedures 244 M.J.L. Robin and R.W. Gillham
- Defrauding the Desperate: Quackery and AIDS .. 252
 Marian Segal

NEWS AND EVENTS 256

AIB to Conduct a Food Plant Microbiology Course

- AOAC to Offer New Short Course on Sampling
- Plant Section of IAMFES Dairy Quality and Safety Committee to be Formed

* * * and more * * * *

NEW PRODUCT NEWS 262

FOOD AND ENVIRONMENTAL HAZARDS TO	
HEALTH	266
LETTER TO THE EDITOR	267
AFFILIATE NEWSLETTER	268
SYNOPSIS OF PAPERS FOR THE	
75TH ANNUAL MEETING	269
AFFILIATE OFFICERS	270
NEW MEMBERS	272
BUSINESS EXCHANGE	275
JFP ABSTRACTS	280
ANNUAL MEETING REGISTRATION FORMS	283
CALENDAR	286
IAMFES MEMBERSHIP APPLICATION	288

Dairy and Food Sanitation, Vol. 8, No. 5, Pages 236-242 (May 1988) Copyright©, IAMFES, P.O. Box 701, Ames, IA 50010

Study of Milk Handling and Milk Quality in New York State Public Schools

by J.H. Davidson, G.F. Senyk, and D.K. Bandler Department of Food Science Cornell University Ithaca, NY 14853

Introduction

School milk sales represent approximately 15 percent of all milk consumed in New York State during the school year. It is safe to say that quality of milk affects its consumption. Inclusion of milk in school lunch program demonstrates a commitment to the nutrition of public school students. For the nutritional benefits to be provided, high quality products must be maintained. Additionally, consumers gained during the school years can establish a strong potential for continued consumption in adult life.

Materials and Methods

School Visitations

During the 1986-87 school year, 233 schools (80 Elementary, 46 Jr. High, 44 High, 33 Jr. Sr. High, 24 Central, and 6 Other schools) within 103 randomly selected New York State districts were visited by a dairy specialist with either the New York State districts were visited by a dairy specialist with either the New York State Department of Agriculture and Markets or the New York State Milk Quality Improvement Project. Permission was secured from each school visited.

An interview with the cafeteria manager, inspection of milk rotation and milk refrigeration equipment, and purchase of samples for chemical, microbiological, and sensory evaluation were included in each on-site visit. Temperature checks were made in all milk storage and service equipment with YSI Telethermometers (Yellow Springs Instrument Co., Inc., Yellow Springs, OH 45387) using surface probes (1). Samples representative of the most common fluid milk products offered for sale were purchased from the serving line and transported on ice to the university laboratories. Result of the sample analysis and any recommendations were sent the district food service manager.

Sample Analysis

Chemical evaluations consisted of determinations of tyrosine value, acid degree value, and pH. Tyrosine value was determined by Juffs' method (4). Acid degree value was evaluated using a method developed by Shipe et. al (6). Standard Plate Counts and coliform counts using Violet Red Bile Agar procedure, as described in *Standard Meth*ods for the Examination of Dairy Products were made to

236 DAIRY AND FOOD SANITATION/ MAY 1988

determine microbiological acceptability (5). Sensory evaluations were made by a panel of four trained judges at Cornell University using a modified American Dairy Science Association scoring system (2). Scores categorized milks as excellent (10.0-9.0), good (8.9-8.0), fair (7.9-6.5), consumer complaint (6.4-5.5), and unacceptable (5.4-1.0).

Results and Discussion

Milk Handling

Delivery: Most school districts received either daily delivery or delivery 3 times a week. The actual percentages are shown in Figure 1. Slower moving products such as skim milk and lowfat milk are sometimes delivered less frequently than whole and chocolate milk. Although daily delivery is best from a quality standpoint, it is becoming less practical from the supplier's side. As delivery becomes less frequent, school milk is spending more time in the school's refrigeration equipment. This is not necessarily bad; however, there are several pitfalls that must be avoided. Walk-ins and refrigerators are used to store fruit, meat, and vegetables as well as milk. Odors from these foods are readily absorbed into milk to produce an offflavor. Milk stored in these common coolers for any length of time must be kept as far from odorous foods as physically possible. Another possible problem with less frequent delivery is that the milk served is older. Ideally it would be best to serve the freshest milk possible. Since the quality of milk does not improve with age, it is advisable that milk be consumed within 7 days of packaging whenever possible. This should be possible even with less frequent delivery as long as the milk delivered is fresh.

Unrefrigerated milk delivery trucks are a potential for temperature abuse of milk, as well as, a concern for school cafeteria managers. Although 72% of the managers interviewed reported their milk being delivered in a refrigerated truck, 25% were unsure if the truck was refrigerated, and 3% reported unrefrigerated trucks. Schools and dairies should work together to avoid the product being unrefrigerated during transport.

The cafeteria managers reported several problems with containers at a number of schools. These problems are enumerated in Table 1. It appears that cafeteria managers could remedy a number of these by reporting problems to the dairies. Milk Quality Improvement Project personnel contacted dairies with serious problems and found them generally cooperative.

Handling at the School: The most important aspects of handling at the school are temperature, storage conditions, and rotation. Milk quality cannot be improved at the school. Close attention must be given to these factors to prevent acceptable milk from deteriorating into a product having off-flavors.

Temperature Control: The percentage of schools visited and the milk storage equipment that they used are shown in Table 2. Walk-ins were the most common equipment used for milk storage. Refrigerators and chests were used less often.

Figure 2 shows a comparison of temperature readings recorded in three different types of milk storage equipment (walk-ins, refrigerators, and chests) and the total temperature readings in storage equipment. The chest coolers often double as both storage and service equipment. Chest coolers provided generally lower storage temperatures than walk-ins and refrigerators. Walk-ins and refrigerators usually store many foods along with the milk. These foods are needed periodically throughout the meal preparation period causing the equipment doors to be opened and closed often. This results in elevated temperatures throughout the cooler. Chests are often used exclusively for milk storage and are opened for the lunch periods only.

The percentage of schools visited and the type of service equipment used are shown in Table 3. Eighteen percent of the schools visited used cold plates or no refrigeration at all in service areas. This situation has significant potential for thermal abuse of milk.

Figure 3 shows a comparison of temperature readings recorded in three types of milk service equipment (lowerators, chests, and cold plates) and the temperature readings recorded in all service equipment. There was a greater percentage of readings above 40°F in the service equipment than in the storage equipment (25 percent in storage equipment, 40 percent in service equipment). This was expected because the service equipment was often left open for a considerable period of time. Forty-one percent of the schools visited experienced a rise in product temperature going from storage to service equipment.

Seventy percent of the product temperatures recorded on cold plates were in excess of 40°F. This type of equipment does not provide the adequate cooling necessary to prolong product quality.

Rotation: Proper rotation of product provides the students with the freshest milk possible. Rotation includes ordering the correct amount of product, as well as using the oldest product first. This becomes more crucial as the delivery frequency decreases. On site visits revealed that products of several ages were stored at a number of school.

Figure 4 shows the percent of whole and chocolate milk by age collected from the schools visited. Overall, chocolate milk was fresher than whole milk. This was probably due to the faster turnover of chocolate milk. The reasons for this faster turnover will be discussed in the Milk Quality section. One quarter of the whole milk collected was7 days or older. With delivery of fresh milk, ordering of correct amount of product, and proper rotation, all milk should be consumed within 7 days. Holidays and processor plant problems may occasionally make this impossible.

Product Offered and Consumption: Table 4 shows the percentage of schools at different grade levels offering the various types of fluid milk. The elementary schools are lagging behind the secondary schools in their willingness to offer chocolate milk. The probable explanation for this is that school lunch personnel and administrators are concerned about the nutritional value and sugar content in chocolate milk. Indications from the Dairy, Food, and Nutrition Council show that chocolate milk may have a place in the diet of elementary age students as well as older student (3).

Table 5 shows the average price and range of prices paid for products in public schools. Although skim milk is the least expensive product to purchase from the dealer, it is the most expensive unflavored milk offered to the students and faculty. It would appear that the health conscious consumer has to pay more for less.

Table 6 shows the percent of consumption of various products in public schools. Approximately 3/4 of the public school students were drinking one-half pint of milk per day. This statement is inaccurate because some students drink more than one-half pint of milk per day. This does not take waste into account either. Therefore, more than a quarter of the students in the schools visited do not drink milk at school. The reasons for this may include quality factors and accessibility of alternate beverages. Quality factors will be discussed in the next section. Eighty-three percent of the schools visited offer some type of juice, ala carte. This means that milk no longer has exclusive rights in school lunches. Poor quality will result in the loss of consumers to these alternative beverages.

Milk Quality

A total of 440 samples (190 Homogenized, 175 Chocolate, 60 Lowfat, and 15 Skim) were collected from schools and were chemically, microbiologically, and sensory evaluated at Cornell. All of the samples collected were offered for sale at the time of on site visitations. Since milk should be consumed within 7 days, if possible, quality data was broken down into three categories by sample age: less than or equal to 7 days old, older than 7 days, and total samples.

Chemical Analyses: Acid degree value (ADV) is a measure of enzymatic fat breakdown which cause a rancid offflavor in milk. Although initial ADV is determined by farm and processing practices, it does increase with age in the finished product. An ADV of 1.2-1.4 may indicate a rancid flavor to sensitive people and an ADV above 1.5 will indicate a rancid flavor to many people (5). Lowfat and flavored milks usually do not develop a rancid off-flavor. Figure 5 shows a comparison of ADV in homogenized samples that are less than or equal to 7 days old, older than 7 days, and all samples. Sixty-five percent of the samples older than 7 days were rancid or well on their way to becoming rancid. Seventeen percent of all the samples had an ADV of 1.4 or greater. Thirteen percent of the samples less than a week old had an ADV greater than 1.4 indicating some abuse of the milk probably either on the farm or in the processing plant.

Microbiological Analyses: Evaluations consisted of a Standard Plate Count (SPC) and enumeration of coliform bacteria. The presence of coliform bacteria is indicative of post-pasteurization contamination. Only 5 percent of the samples collected contained greater than 10 coliform bacteria per ml. This is the limit established by The Grade A Pasteurized Milk Ordinance (7). Figure 6 shows a comparison of SPC in all samples that are less than or equal (<=) to 7 days old, older than 7 days, and all samples. The majority of the samples tested were <=7 days old. This accounts for similarity between the total samples numbers and the <=7 days numbers.

Twenty-seven percent of the samples older than 7 days have SPCs greater than 100,000 bacteria/ml with 15 percent of the samples having counts greater than 1,000,000 bacteria/ml. These samples are not desirable for consumption. This data also supports the advantages of offering fresher milk.

Sensory Evaluations: Flavor is probably the most important quality factor that influences consumer satisfaction. If it does not taste good, it is not going to be consumed. The samples were rated for flavor by an expert panel.

Figure 7 shows the flavor scores of chocolate, homogenized, and low fat milks. The homogenized and lowfat samples were rated about the same. Sixteen percent of the homogenized samples would elicit consumer complaint or rejection. No white milk was rated as 'excellent'. Only 28 percent of the homogenized samples were considered to be 'good' as compared with 60 percent of the chocolate milk that was rated 'good' or 'excellent'. This could account for the chocolate milk having a faster turnover than white milk and as a result being a fresher product.

The most common flavor criticisms are shown in Table 7. Some samples had more than one criticism. Criticisms of chocolate milk were negligible. The overall flavor of white milk in general does not seem to be such that it will promote milk sales. If eating habits are formed during the public school years, the flavor of milk must improve if consumption is expected to continue through adult years.

The data has been presented in support of a within 7 day consumption recommendation.

Recommendations

Milk quality can be improved in New York State public schools. This can be achieved through several steps pertaining to storage conditions, attitudes, and education. (1) Temperature Control

-Store milk between 35-40°F

-Provide visible accurate thermometers in all coolers -Elimination of all unrefrigerated transport or serving of milk

-Eliminate use of cold plates (see Fig. 3)

-Delay stocking and opening of milk service equipment until immediately before use.

-Shade windows that allow direct sunlight to shine on milk and/or milk service equipment

(2) Stock Rotation

-Know the age of milk being delivered

-Order proper amount (No over-ordering)

-Rotate using first in, first out procedures

(3) Storage

-Store milk away from odorous food (Dairy only cooler is ideal)

-Clean milk storage and service equipment often

One method to improve the factors that affect milk quality is to designate a 'dairy person' and assistant. In many instances this is already being done. Often, however, this person does not have the knowledge and training necessary to monitor all of these factors. A trained 'dairy person' may have included in their job responsibilities some or all of the following:

-Order milk

-Understand code date

-Check age of milk on delivery

-Rotate stock

-Stock milk service equipment properly

-Check temperatures daily

- -Know how to spot problems (i.e., burnt cartons, delivery of warm milk, leakers, etc.)
- -Know factors affecting milk quality (i.e., absorption of flavors)
- -Taste product periodically (trained to taste)

With responsibility for milk handling delegated to one trained, diligent individual, product deterioration at the school can be held to a minimum.

Schools are receiving fewer and fewer milk bids each year. This is due to the declining number of processing plants. Although this cannot be controlled, several factors should be considered in accepting a bid.

-Cost

-Frequency of delivery

-Location and time of delivery

-References and past experience

-Responsiveness to complaints

-Performance and service of dairy-owned equipment

Most schools visited felt that the on-site visitations and sample analyses by an outside observer provided a valuable objective assessment of milk handling and quality. The program is receiving continued funding to reach a broader scope of schools in the future. Educational materials for cafeteria managers are in the process of development and will be distributed statewide. Research is planned to see what can be done to minimize odor absorption by milk during storage.

Acknowledgement

The New York State Dairy Promotion Order provided funding for this study.

References

- 1. Bandler, D.K. 1972. Total temperature control. Amer. Dairy Review 34:22.
- Committee on Dairy Product Evaluation, 1986. Rules for the collegiate Dairy Products evaluation contest. Amer. Dairy Sci. Assoc., Champaign, IL.
- Dairy, Food, Nutrition Council 1986. Chocolate Milk As Good as It Tastes. Dairy Council Inc., Syracuse, NY.

- 4. Juffs, H.S. 1973. Proteolysis detection in milk. J. Dairy Research 40:371.
- Richardson, G.H. (ed.) 1985. Standard Methods for the Examination of Dairy Products. 15th ed. Am. Public Health Assoc., Washington, D.C.
- Shipe, W.F., G.F. Senyk, and K.B. Fountain 1979. A modified solvent extraction method for measuring the free fatty acids in milk. J. Dairy Sci. 63:193.
- U.S. Department of Health and Human Services 1985. PMO Grade A Pasteurized Milk Ordinance. Food and Drug Administration, Washington, D.C.

Table 1. Problems reported with containers by school cafeteria managers.

Problems	# of Schools	Percent of Schools
Leaky Containers	93	40
Charred/Hard to Open	47	18
Dirty Containers	37	16
Frozen Milk	19	8
Improperly Filled Containers	14	6

Table 2. Percent of school buildings using various types of milk storage equipment.

Equipment Type	Number of Schools	Percent of Schools
Walk-in	135	59
Refrigerator	42	18
Chest	52	23

Table 3. Percent of schools using various types of milk service equipment.

Equipment Type	Number of Schools	Percent of Schools
Chest	74	34
Lowerator	104	48
Cold Plate	24	11
Unrefrigerated	16	7

Table 4. Percent of different school levels offering various types of milk.

School Level	Perce <u>Homogenized</u>	nt of Schools <u>Chocolate</u>	Offering Lowfat	Skim
Elementary	81	68	49	49
Jr. High	87	84	51	49
High	81	89	49	62

Table 5. Average price and range of prices per unit paid for products in public schools.

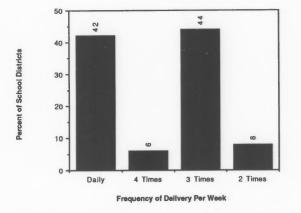
	Product Offered	Price	Range
Contract	Homogenized	.133	.1117
	Lowfat	.122	.1016
	Skim	.118	.0915
	Chocolate	.138	.1117
Student	Homogenized	.207	.0930
	Lowfat	.209	.0830
	Skim	.212	.1030
	Chocolate	.227	.1035
Faculty	Homogenized	.245	.1535
	Lowfat	.245	.1535
	Skim	.249	.1535
	Chocolate	.260	.2040

Table 6. Percent consumption* of various fluid milk products in public schools.

Product	% Consumption	
Homogenized	24.6	
Lowfat	9.2	
Skim	3.1	
Chocolate	40.0	
Total Milk Consumption	76.9	
*Consumption = Average Dail	ly Delivery/Enrollment	

Table 7. Common Flavor Criticisms Found in 'White' Milk Samples

% Samples with Criticisms
52
30
26
18
5
2



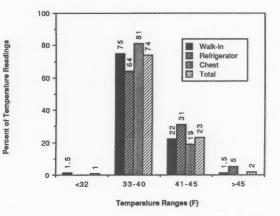




Figure 2. Percent of Temperature Readings in Milk Storage Equipment.

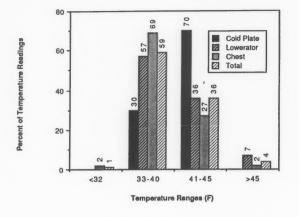


Figure 3. Percent of Temperature Readings in Milk Service Equipment.

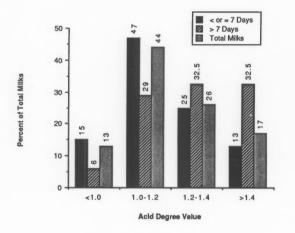


Figure 5. Percent of Homogenized Milks with their Acid Degree Values.

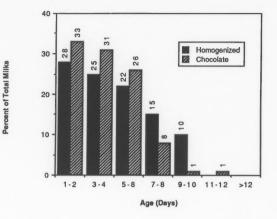


Figure 4. Percent of Aged Chocolate and Homogenized School Milks.

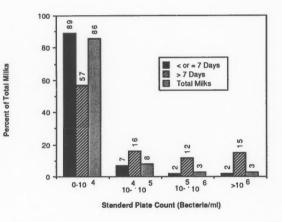


Figure 6. Percent of Total School Milks with their Standard Plate Counts.

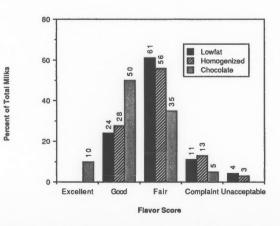


Figure 7. Percent of Various Milk Types with their Flavor Scores.



Cholesterol Matter out Ether biotics Ash eres phorns Acid Profile Fiber Acta Profile & Piper & Free A Put us to the test. We guarantee fast turn-around and accurate testing. You'll see why hundreds of food and date processors rely on They'ye to actuate the set of the test of the test of the hundreds of food and date processors rely on They'ye to ohydrates traneous Acid Chlorider From The State tillation For more information about how MVTL can handle all your resting requirements, call Steve Brudvig collect at 507/3ehorus Drugs 183 TESTING LABORATORIES, INC ctose •

Please circle No. 160 on your Reader Service Card

DAIRY AND FOOD SANITATION/ MAY 1988

Dairy and Food Sanitation, Vol. 8, No. 5, Pages 244-250 (May 1988) Copyright©, IAMFES, P.O. Box 701, Ames, IA 50010

Field Evaluation of Well Purging Procedures

by M.J.L. Robin and R.W. Gillham

(Reprinted from Ground Water Monitoring Review, Vol. VII, No. 4 (Fall 1987)

Introduction

It is generally assumed that water that remains stagnant in a well is likely to have a different composition than the water within and surrounding the well screen. Processes that can alter the composition of the water include interactions with the well materials (Miller 1982), degassing and atmospheric contamination, biological activity (Marsh and Lloyd 1980), and/or contamination from dust or other foreign materials that might accidentally enter the well. As a result, it is generally recommended that a well be purged prior to sampling.

Purging a sampling well involves the removal of a sufficient quantity of water from the well to ensure that all the stagnant water will be removed from the well and/or that samples collected from the well are representative of the water in the formation in the immediate vicinity of the screen. Currently there is a variety of recommended purging procedures, including pumping until certain parameters, such as temperature or electrical conductance, become constant (U.S. Geological Survey 1980) and pumping three to 10 or more bore volumes, depending on the position in the well of the intake to the pump (Unwin 1982). In a recent literature review, Gillham et al. (1983) pointed out that the necessity, and in some cases the desirability, of the recommended purging procedures is poorly documented, and further suggested that in many circumstances, the purging procedures could have several negative consequences. In particular, it was suggested that:

- There is no assurance that the purposes for purging will be satisfied; i.e., that all the stagnant water will be removed from the well and/or that samples that are uncontaminated by the stagnant water will be obtained
- If a large drawdown is induced, the pressure drop in the screened portion of the well might have undesirable effects, such as degassing and volatilization, and may cause mixing of natural waters from different geologic layers, resulting in non-representative samples
- For large wells or geologic materials of low permeability, the purging procedure might be very time-consuming and therefore costly and impractical
- Disposal of the purged water can be a problem if the volume is large and if the water is contaminated with hazardous substances
- The purging procedure may require additional equipment

other that the sampling equipment, thus resulting in higher costs.

In view of the key role played by the purging procedure in obtaining a water sample, and the uncertainties associated with the current procedures, it is appropriate that the effects of purging and the need for purging be re-evaluated.

This paper addresses three principal questions:

- 1. Assuming that the water in the well is contaminated due to stagnation, can the water in the screened interval be representative of the water in the formation?
- 2. If the answer to (1) is yes, then are there effective ways of obtaining a representative sample from the screened interval without first purging the well?
- 3. If the answers to (1) and (2) indicate a need for purging, or if purging is a regulatory requirement, then what methods are most effective in removing the stagnant water from the well?

Because of the case-specific nature of the processes involved, situations in which the solutes of interest interact with the well material were not examined. Rather, only nonreactive tracers were used to investigate the hydraulics of well purging in a series of sampling wells installed in a sandy surficial aquifer. A necessary step in conducting the experiments was the selection of a suitable tracer. The results of initial tests for this purpose will be presented because they are believed to be of relevance to the interpretation of previously reported studies of well purging procedures.

Site Description

The study site is located approximately 24 kilometers (km) (15 miles) north of Waterloo, Ontario, Canada, near the Woolwich landfill area described by Cherry (1983). The aquifer consists of stratified fluvio-glacial sand, with the individual layers varying in thickness from a few centimeters to several tens of centimeters, and varying in texture from fine to coarse sand. Ground water flow is predominately in the horizontal direction because of underlying clayey till. The average linear ground water velocity is approximately 1-2 cm/ hr (0.8-1.6 ft/day). At the site selected for this study, the water table was approximately 4 to 5m (12 to 16 feet) below ground surface.

Six 5-cm (2-inch) wells were installed 3m apart in a straight line that was oriented approximately 45° to the direction of ground water flow. The wells were constructed from flushcoupled PVC with the screens having a slot size of 0.25mm (0.01 inch). The six wells are shown in cross section in Figure 1. Three of the wells were installed to a depth of approximately 5m (16 feet) below the water table, and the other three to approximately 1 to 2m (3 to 6 feet) below the water table. Three screen lengths, 31, 76, and 152 cm (1.0, 2.5, and 5.0 feet), were set at each of the two depths. The bore volumes at this site were on the order of 3 L for Well No. 1, 1.5 L for the other two shallow wells (3 and 5), and approximately 10 L for the deep wells (2, 4, and 6). For the purpose of this study, the "bore volume" was taken to be the volume of water contained in the well above the screen at static equilibrium (i.e., nonpumping conditions).

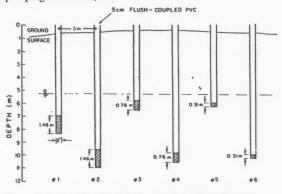


Figure 1. Cross section through the sampling wells at the study site.

Evolution of a Fresh Water Zone Within the Screened Interval

Methods

The main purpose of this series of experiments was to determine if a zone of "unaltered" water from the formation would develop within the screened interval of a sampling well. Three tracers were used in these tests: sodium bromide, sodium chloride, and deionized water.

Sodium bromide was considered to be an ideal tracer because bromide was not present at detectable concentrations in the natural ground water, it did not react with the geologic materials or the sampling materials, and it could be prepared to give solutions having the same density as the local ground water. Disadvantages included the relatively high analytical costs and the fact that the results were not immediately available such that adjustments could be made during the course of an experiment. Sodium chloride tracer solutions, with specific conductance used as the indicator parameters, have been used for tests of the type described here (Unwin 1982, for example). This has the advantage of low analytical costs and the immediate availability of the data. However, a specific conductance that is significantly above the background value invariably requires that the density of the tracer solution be greater than the density of the natural ground water. The more dense tracer solution overlying the less dense natural water raises the possibility for circulation and mixing within the well bore as a result of density instabilities. Indeed, results of preliminary tests showed this to be the case. Deionized water as a tracer would have the same advantages as NaCl solutions, but having the less dense water overlying the ground water would avoid density instabilities. The densities of the various tracer solutions used in the course of this study are given, along with the density of the natural ground water, in Table 1. As indicated, the density of the bromide tracer solution was identical to that of the ground water, where as the density of the deionized water and NaCl tracers were approximately 0.45 percent lower and 0.35 percent higher, respectively, then that of the ground water.

Prior to the start of the test at a particular well, the background concentration of the parameter of interest (specific conductance or bromide concentration) was determined in samples collected after first removing several bore volumes of ground water. The entire water column in the well, including the screened interval, was then replaced by the particular tracer solution.

The water column was replaced by first installing an inflatable packer just above the screen. The exact positioning of the packer was assured by allowing a spacing rod attached to the bottom end of the packer to rest on the bottom of the well. The water above the packer was pumped out and a slightly large volume of tracer solution was poured back into the well. The packer was then deflated and slowly withdrawn from the well. The procedure to this point (illustrated in Figure 2) was the tracer-placement method used in all the subsequent test of the study. A 6.4mm (1/4-inch) Teflon® tube was then inserted to the bottom of the screen. The tube was pumped while an additional amount of tracer solution was slowly poured into the well. When the indicator parameter concentration, monitored at the outlet of the pump, approached that of the tracer solution, the pump was stopped and, or ensure that the initial and final static levels in the well were identical, an additional amount of tracer solution was added as the Teflon tube was

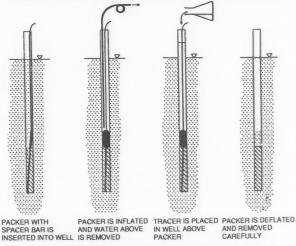


Figure 2. Tracer-placement method used in the purging experiments.

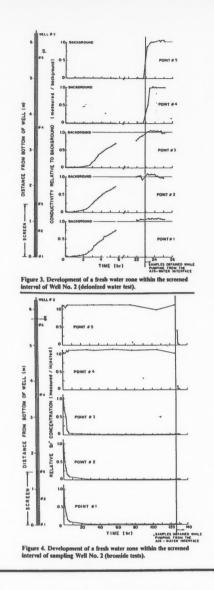
withdrawn. This procedure appeared to give an initially uniform tracer concentration throughout the water column; nevertheless, a small but unknown amount of the tracer solution probably entered the formation.

After the tracer was added, a bundle of five 1.6mm O.D. (1/ 16-inch) Teflon tubes were installed in the well. The tubes were terminated at the bottom of the screen, at mid-screen, at the top of the screen, mid-way between the top of the screen and the top of the water column, and just below the air-water interface. To collect water samples, the tubes were pumped simultaneously using a multichannel peristaltic pump. The combined discharge rate of the five lines (on the order of 5 to 10 mL per minute) was insufficient to cause any observable drawdown. In order to prevent cross contamination between sampling times, a volume equivalent to the volume contained in the longest tube of the bundle (10-20mL) was pumped from all five tubes and was discarded before collecting a sample. At the end of each test, the well was pumped from the air-water interface, while samples were collected from the small-diameter sampling tubes.

Samples from the deionized water and NaCl tests were analyzed for electrical conductivity using a flow-through cell connected to a 50mL syringe. Temperature was monitored using a thermistor probe installed in a plastic 'tee' at the outlet of the flow-through cell. The conductivity readings were corrected with the cell constant, and corrected for temperature. For the bromide tests, samples were collected in 20 mL scintillation vials and analyzed on a Dionex Liquid Ion-Exchange Chromatograph.

Results and Discussion

Figure 3 shows the results of the deionized water tests obtained for Well No. 2. Included in the figure are the length of the screen, the position of the static level, the locations of the sampling points, and graphs of electrical conductance vs. time for each sampling point.



TA	R	I F	1
10			

Density of the Natural Ground Water and of the Tracer Solutions Used in This Study

Solution	Density (kg/L)	Density Difference (%) (<u>Tracer-Ground Water)</u> x 100 Ground Water
Natural Ground water ¹	1.000452	
NaBr tracer ²	1.000452	0.000
Deionized water	1.000000	-0.45
2M NaCl injected in Well No. 13	1.003	+0.3
Well No. 6 ³	1.004	+0.4
NaCl 0.02 M ²	1.0012	+0.12

Based on total dissolved solid measurements ²Calculated

³Estimated from electrical conductivity measurements

All points located within the screened interval consistently showed a rapid return to the background concentrations. Generally the concentration was within 25 percent of the background value within four hours of the start of a test, and was at background within 24 hours. The sampling point immediately above the screened interval showed a gradual trend toward background, but was still substantially below the background at 24 hours. Points located higher in the water column remained at the initial tracer concentration throughout the tests.

At the end of the experiment, when the wells were pumped from the air-water interface, the electrical conductivity at sampling points within the screened interval remained at background or increased slightly. Above the screen, the conductivity increased to or slightly above background. Values in excess of background can only be attributed to an initial uncertainty in the background value, or to variability in the background (possibly caused by previous NaCl tracer tests). The results shown for Well No. 2 are typical of the results obtained for all six wells, with the depth to the screen and the length of the screened interval having no apparent effect.

Under the conditions of these tests, it appears that the natural flow of ground water through the well screen maintained the water in the screen at an electrical conductivity close to that of the natural ground water. Furthermore, as indicated by the response of the sampling point above the screen, a relatively sharp interface appeared to be maintained between the water in the screened interval and the water above the screen.

In areas with lower hydraulic gradients, or less permeable geologic materials, the rate of natural purging through the screen would be less than observed in these tests. The apparently sharp interface suggests that even at these sites, it is possible that the natural purging process could maintain the chemical integrity of the water within the screened interval.

The results of the bromide tests, which were conducted only at Well No. 2, are given in Figure 4. They are almost identical to those obtained using deionized water, and therefore confirm that deionized water was an adequate tracer for the purposes of these experiments.

The results obtained using sodium chloride as the tracer were very different from those obtained using the other two tracers. The tests were performed only on Wells No. 1 and 6; the results for Well No. 6 were given in Figure 5. As shown in this figure, the concentration at all sampling points throughout the entire column gradually declined toward background. At most points in the well, the decline started within the first hour, but at 22 hours most points.ts were still only within about 25 percent of background. It is clear that no zone of fresh ground water was developing within the screened interval.

It is believed that the denser tracer solution overlying the less dense ground water tended to move into the screen as a result of hydrodynamic instabilities. These instabilities resulted in a gradual and continuous mixing of water in the screen with that in the water column above the screen. Although not presented here, the results of numerous NaCl tests showed that density contrasts as small as 0.1 percent could have a significant effect on the experimental results (Gillham et al. 1985).

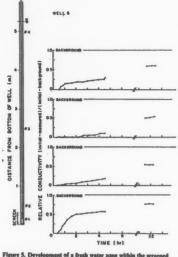


Figure 5. Development of a fresh water zone within the screened interval of sampling Well No. 6 (sodium chloride tracer).

These results show clearly that the density contrast between the tracer solution and the ground water is extremely important in this type of experiment, and raise questions concerning the applicability of results from other studies where solutions with densities greater than that of the natural ground water were used as tracers.

Sampling from the Screened Interval

Method

Following the demonstration that water within the screened interval of the sampling wells can be continuously purged by natural ground water flow, a set of experiments was conducted to investigate methods of retrieving a sample without causing contamination by the overlying stagnant water in the well.

From the results already presented, it appeared that the small diameter tubes were an effective means of retrieving a sample from the screened interval. This method is, of course, limited to wells in which the static level does not exceed the depth of suction lift (about 8 m). Positive-displacement devices that are available commercially could resolve the depth limitation; however, unless used as dedicated samplers, these would be subject to contamination during lowering through the static water column. In this study, a commercially available syringe sampler was used for sample retrieval. (Industrial and Environmental Analysts Inc., Essex Junction, Vermont.) Syringe samplers have the advantage of remaining empty while being lowered through the water column to the desired sampling depth.

Before each test, the background was taken as an average of conductivity values of subsamples taken from 5L(1.3 gallons) sample pumped from the air-water interface (after having pumped several bore volumes) and from a syringe sample obtained at 15cm (6 inches) from the bottom of the well. After

the background determination, the water above the screen was replaced with deionized water using the inflatable-packer method described previously (Figure 2). Syringe samples were then obtained repeatedly at 15 cm (6 inches) from the bottom of the well, and occasionally at the air-water interface. The time elapsed between samples was kept to a minimum 5-10 minutes. The electrical conductivity and temperature were measured on subsamples from the syringe sample and averaged.

Results and Discussion

Plots of relative concentration vs. the number of samples are given in Figure 6. For the wells having long screens (No. 1 and 2), the first sampels showed essentially no cotamination, but (with the exception of Well No. 4) as the screen length became shorter, the first samples were progressively more contaminated.

Some contamination may have resulted from contact of the sampler with the water column as it was lowered into the well; however, it is believed that the major source of contamination resulted from the displacement volume of the sampler. This volume was measured to be approximately 600mL. In the 5cm (2-inch) wells used in the study, this would cause a rise in the water level of approximately 30cm, and the increased hydraulic head would cause the tracer solution to flow into the screen. In the case of short screens, the displaced volume was approximately equal to the volume of the screened interval, resulting in the highly contaminated samples of Figure 6 (Wells No. 5 and 6). The degree of contamination decreased in the medium length and long screens as the displacement volume became a smaller proportion of the volume of water within the screened interval.

The trends in concentration with the number of samples collected is undoubtedly the result of the oscillatory effect on the ground water-tracer interface and the mixing caused by the repeated lowering and withdrawal of the sampler. The conductance values in the samples taken from just below the airwater interface were substantially greater than the conductance of deionized water, providing evidence of this type of mixing. For the long- and medium-screened wells the electrical conductance of successive samples remained relatively unchanged (at a level somewhat below background) or decreased slightly. In these wells it seems that the screen water was ground water contaminated by the tracer each time the sampler was lowered into the well. For the short-screened wells the trend was reversed because the entire screen volume was initially displaced by the sampler and therefore the samples consisted mostly of tracer "contaminated" by progressively more ground water each time the sampler was removed from the well.

These results indicate that a sample that is representative of the ground water could be obtained from the screened interval of a sampling well, without prior purging of the well, through the use of a dedicated sampling device. The device would need to be permanently installed in the well, and the intake should be located near the bottom of the screened interval. The volume of the sample collected should also be significantly less than the volume of water stored in the screen. The degree of sample contamination that would result from the lowering of depth-specific samplers (such as a syringe sampler) would depend upon the increase in hydraulic head in the well (displacement volume of the device and radius of the well), the hydraulic response time of the well, and the length of the screened interval. Though not evaluated in this study,

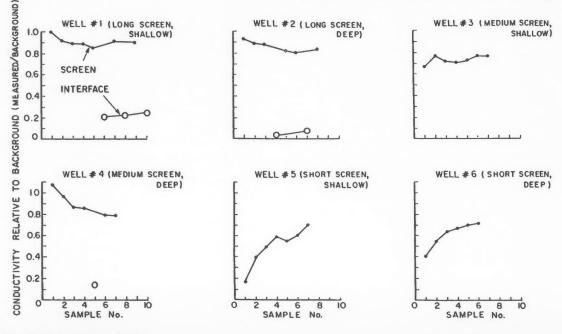


Figure 6. Results of syringe sampling.

it is quite possible that in geologic materials of moderate to low permeability, uncontaminated samples could be collected from the screened interval without prior purging of the well.

Evaluation of Purging Procedures

Several methods of purging sampling wells have been recommended in literature or are being practiced. Three of the most common methods were investigated: Pumping from the air-water interface, pumping from immediately above the screen, and the complete removal of the water column above the screen.

Pumping from the Air-Water Interface

One of the commonly recommended methods for purging a well is to pump from near the air-water interface. If the inlet of the pump is located near the interface, the water in the well should move up toward the inlet as a continuous column, with minimal mixing. The well should therefore contain fresh ground water after one or two bore volumes have been removed. However, laboratory evidence presented by Unwin (1982), using NaCl at a concentration of 4.5g/L, suggested that at least six to eight bore volumes need to be pumped before the well is adequately purged. As demonstrated earlier, this estimate is probably erroneously high because the denser tracer solution was overlying the lighter ground water resulting in density instabilities.

For the field experiments presented here, the background electrical conductivity was obtained by pumping from the airwater interface, at a rate of 500-800mL/min (0.13-0.21 US gal/min), with a 6.4mm (1/4-inch) Teflon tube and peristaltic pump. Using a packer inflated at the top of the screen, the water above the screen was replaced with deionized water (Figure 2). After removing the packer, the well was pumped from the air-water interface. Electrical conductivity and temperature were measured at the outlet of the pump by a flow-through conductivity cell and thermistor probe. The results, plotted as conductivity vs. number of bore volumes, are given in Figure 7. Because all wells responded in a similar manner, only the results for Well No. 2 are shown.

In all cases, most of deionized water was removed from the well in the first bore volume, though an additional bore volume was generally required to reach background. The number of bore volumes required to reach background did not appear to depend on the size of the bore volume, the screen length, or the pumping rate. The principal source of mixing seemed to be the removal of the packer after adding the deionized water.

Additional tests were conducted using the NaCl tracer solutions. Although the results are not presented here that evacuate the entire bore volume (such as triple-tube samplers, Robin et al. 1982). For each well, the background electrical conductivity was first obtained by pumping the well from the air-water interface. Deionized water (the tracer) was then placed in the well above the screen using the inflatable packer procedure described earlier, the packer was removed.

To simulate the purging procedure, the packer was reinserted and inflated at the same position as during the tracer injection. The water above the packer was pumped into a container large enough to hold one bore volume, and the electrical conductivity and temperature were measured on six or seven subsamples taken from the container. The packer was then deflated and removed carefully and the well was allowed to recover to its original level.

This procedure was repeated several times until the electrical conductivity did not vary from one volume to the next. The results are given in Table 2 as the mean conductivity of the subsamples relative to background.

The background was reached after one bore volume in Wells No. 4 and 6 and after two bore volumes in other wells. The second bore volume was probably required as a result of mixing caused by the placement and removal of the packer.

Summary and Conclusions

The experiments of this study were designed to give results applicable to a reasonably wide and important range of hydrogeologic conditions, in particular, conditions that could be encountered in granular aquifer materials. Furthermore, many of the principles revealed by the tests should, with some degree of judgment in their application, be pertinent to many other geologic materials. Nevertheless, the results were obtained through site-specific investigations, and their application to other sites should be undertaken with caution.

The results showed that a zone of unaltered water can develop and be maintained within the screened interval of a sampling well as a result of the continual flow of ground water through the screen. The fresh water zone developed within a few hours after pumping was begun; however, the time required would be strongly influenced by the local hydraulic gradient and the hydraulic conductivity of the geologic mate-

	Results of	Results of Flushing by Rapid Removal Followed by Recovery					
Bore	Electrical Conductivity Relative to Background						
Volume	Well 1	Well 2	Well 3	Well 4	Well 5	Well 6	
1	0.10	0.04	0.27	0.09	0.10	0.10	
2	1.13	0.44	0.84	1.05	0.84	1.01	
3	1.01	0.99	0.97		0.98		
4					0.99		

TABLE 2 Results of Flushing by Rapid Removal Followed by Recovery

rial. Because of the continual flow of water through the screen, one would expect that chemical reactions such as desorption or absorption between the screen materials and contaminants in the ground water would approach equilibrium and thus, the water in the screen may be representative of the water in the formation in the vicinity of the screen.

The presence of representative water within the screened interval presents the possibility of obtaining a sample without (or with very little) purging of the well. A suitable sampling method would be to use a dedicated sampler with the intake near the bottom of the screened interval. Examples of dedicated samplers include small diameter tubes pumped from the ground surface, or positive displacement pumps if the water level in the well is beyond the limit of suction-lift, or if degassing and volatilization are of concern. For this type of sampler only the internal volume of the device itself would need to be purged before sampling. Normally this volume would be very small relative to the size of the bore volume.

Another suitable sampling method would be to sample directly from the screened interval with a depth-specific sampler (such as the syringe sampler used in this study). If the permeability of the formation is moderate to high, then a volume equal to the volume displaced by the submerged sampler should be purged prior to sampling, in order to prevent stagnant water from entering the screen. Again, this volume would normally be very small compared to the bore volume. The results suggest that, depending on the dimensions of the sampler relative to those of the well, failure to remove this small volume can result in sample contamination by the stagnant water. Because of the mixing produced by the insertion and withdrawal of the sampler, repeated sampling with a depth-specific sampler should be avoided, unless the entire bore volume is purged first.

If the decision is made to purge the standing water from a sampling well, then the effectiveness of purging will depend strongly on the procedure use. If the well is completely evacuated, then there appears to be no need to remove more than one or two bore volumes. This would be the case when the portion of the well above the screen is isolated such as with Triple-Tube samplers and packered pumps, or when the discharge rate of the pump used to purge the well is substantially greater than the rate at which water flows into the well. Though we are not aware of supporting data, it is possible that complete evacuation might promote degassing and volatilization and in some cases may induce mixing in the formation.

If the well is not completely evacuated, then, from our results, it appears that the most effective means of removing the stagnant water from the well is to pump from immediately beneath the top of the water column. The volume required then is two to three bore volumes.

Based on these results, the commonly followed and rather broad recommendation of purging three to 10 bore volumes appears excessive if the inlet of the pump is at the air-water interface. Furthermore, the results presented here demonstrate that if the pump inlet is substantially below the air-water interface, even 10 bore volumes may not be sufficient to completely remove the stagnant water. The results of tests with NaCl solutions as tracers suggest that the three-to-10 bore volume recommendation may be based on questionable experimental procedures.

The density instabilities observed in this study have further implications with respect to the use of long screened intervals in the construction of monitoring wells. Should the screen intersect zones with varying degrees of contamination, causing variations in density then there is an opportunity for mixing within the well bore. As a result, the concentration in a sample taken from any particular point in the screen could be very different from the concentration in the formation. It is also possible that mixing may cause dilution of the contaminants to concentrations below the acceptable limit, thereby providing an overly optimistic picture of the aquifer.

The recommendation that purging be carried out until certain parameters (such as temperature and electrical conductance) are constant in time may also lead to excessive purging, without guaranteeing the complete removal of stagnant water. Although all reasonable precautions were taken in this study, the background specific conductance in the field fluctuated slowly and more or less randomly about the mean, such that such more purging was required than necessary to remove the stagnant water.

Acknowledgements

The authors with to thank Ernest Kaleny for his able assistance in the field, and Allen Frey for permitting the field work to be conducted on his property. We also appreciate the helpful comments of the reviewers and of John Cherry. The study as funded through the Environmental Affairs Department of the American Petroleum Institute.

References

- Cherry, J.A. 1983. Occurrence and Migration of Contaminants in Groundwater at Municipal Landfills on Sand Aquifers. Environment and Solid Wastes, C.W. Francis, W.I. Auerbach and V.A. Jacobs, Editors Butterworths, Boston, pp. 127-147.
- Gillham, R.W., M.J.L. Robin, J.F. Barker, and J.A. Cherry. 1985. Field Evaluation of well Purging Procedures. American Petroleum Institute Pub 4405, Environmental Affairs Department, June, 109 pp.
- Gillham, R.W., M.J.L. Robin, J.F. Barker, and J.A. Cherry. 1983. Groundwater Monitoring and Sample Bias. American Petroleum Institute Pub. 4367, Environmental Affairs Department. June, 206 pp.
- Marsh, M.J. and J.W. Lloyd. 1980. Details of Hydrochemical Variations in Flowing Wells. Ground Water, v. 18, no. 4, pp. 366-73.
- Miller, G.D. 1982. Uptake and Release of Lead, Chromium, and Trace Level Volatile Organics Exposed to Synthetic Well-Casing. The Second National Symposium on Aquifer Restoration and Ground Water Monitoring, May 1982, Columbus, Ohio.
- Robin, M.J.L., D.J. Dytynyshyn, and S.J. Sweeney. 1982. Two Gas-Drive Sampling Devices. Ground Water Monitoring Review v.2, 1, pp. 63-66.
- 7. U.S. Geological Survey. 1980. National Handbook of Recommended Methods for Water Data Acquisition. January, Reston, Virginia.
- Unwin, J.P. 182. A Guide to Groundwater Sampling. National Council of the Paper Industry for Air and Stream Improvement Inc., Tech. Bul. 362. New York, New York.
- Unwin, J.P. Investigations of Techniques for Purging Groundwater Monitoring Wells and Sampling Groundwater for Volatile Organic Compounds. Proceedings, ASTM Symposium on Field Methods for Ground Water Contamination Studies and Their Standardization, February 2-7, 1986, Cocoa Beach, Florida (in press).

Darry and Food Saringtion Journal of Food Saringtion Journal of Food Saringtion Protection Journal of Food Saringtion Advertising Rates Advertising Rates Advertising Rates Back Cover Sold in one publication Back Cover Sold Saringtion Sold In one publication Back Cover Sold Saringtion So	This is the place to be Mai your copy or camera ready at work cody Mai your copy or camera ready at work cody Market at the platestance of the	Air Doord USDA Usted Sto 37 Usted Sto 37 Sto 37 St
COLON COMMUNES 2 color. And SEOD per placement 4 color: Add SEOD per placement Beed: Add SEO to your base charge MECHANICAL REGUINEMENTS Full page (Morz.) 2 page (Morz.) 2 page (Morz.) 1	Major Responsibilities Milk-Food Quality Control 40% General Santation 28% Laboratory, Microbiologists, Chemists 22% Teaching, RAD 11% 00% 10% CIRCULATION 00% • Journal of Food Protection and Dary and Food Sanitation are the official publications of the International Association of Milk, Food and Environmental Sanitarians, Inc. They are also the official publications of a number of state/province associations. • Distribution to 86 countries 100% pad croutation • Distribution to 86 countries 40% • Distribution to 88 countries 40% • Distribution to 88 countries 40% • Distribution to 88 countries • Additional journals distributed at various meetingscorrentions trade-shows • Actual readership over 10,000 per month execution provide an excellent networking system for advertisers • Owerell, over 75% of our readers are managers and directors in their areas.	SPECIALLY ENGINEERED FOR ALL SIZES OF: Warehouse Doors • Refrigerated Rooms Receiving/Service Doors • Customer Entrances ENERGY CONSERVATION Maintain Refrigerated Temperatures Reduce Humidty and Ice Buildup UTMOST PERFORMANCE AND QUALITY • Easy to Install • Immediate Delivery Send for brochure. Include doorway sizes and specify purpose, insect, refrigeration or heat, for quotation. No obligation, naturally. Made In U.S.A. 14716 S. Broadway, Gardena, CA 90248 (213) 770-1555 Utside CA 1 (800) 421-1266 FAX (213) 324-3030 See us in Sweets Catalog. Section 15875/MAR
	SILLIKER LABOR ly announce the opening of S ar Reading, Pennsylvania.	RATORIES OF PENNSYLVANIA
Under the di President and	irection of Dr. Richard B. Smittle, d Director of Silliker Laboratories	We promise the same reliable, objective, and confidential service as in the past, with

LLIKER LABORATORIES OF PENNSYLVANIA

Under the direction of Dr. Richard B. Smittle, President and Director of Silliker Laboratories of New Jersey, Inc., our experts in food microbiology are now serving clients in eastern Pennsylvania and surrounding areas.

We promise the same reliable, objective, and confidential service as in the past, with competitive fees, reasonable turn-around time, and now convenient sample pick-up service throughout eastern Pennsylvania for microbiological analyses in our Pennsylvania facility. Please call us for details.

SILLIKER LABORATORIES OF PENNSYLVANIA, INC.

DR. RICHARD B. SMITTLE, PRESIDENT & DIRECTOR 749 Commerce Street Sinking Spring, Pennsylvania 19608 PHONE (215) 670-9940 FAX (215) 670-9943

SILLIKER LABORATORIES

Serving the food industry for over 20 years with a commitment to professionalism, objectivity, and confidentiality.

ILLINOIS · CALIFORNIA · NEW JERSEY · PENNSYLVANIA · ONTARIO

Dairy and Food Sanitation, Vol. 8, No. 5, Pages 252-253 (May 1988) Copyright©, IAMFES, P.O. Box 701, Ames, IA 50010

Defrauding the Desperate: Quackery and AIDS

by Marian Segal, Member of FDA's public affairs staff (Reprinted from FDA Consumer/October 1987)

The art of quackery has always kept pace with the science of medicine, and it has never been more evident than in the tactics now in vogue for promoting AIDS remedies. No more "eye of newt" and "toe of frog" stirred up by Macbeth's witches. To the contrary, today's proponents of special lotions, potions, diets and pills borrow handily from legitimate science, citing "scientific studies" and using the language of medicine in attempts to lend credence to their claims.

Aiming their ware at the sophisticated consumer who is wary of fraud yet desperate for help, quacks invent scientific sounding rationales for their products, hoping they might help the medicine go down. Thus, the use of terms such as "immunoaugmentative therapy" and claims to "bolster the immune system." But what's really going down is fraud. And business is booming. According to Congressional hearings, on estimated \$1 billion will be spent on fraudulent AIDS therapies this year.

Dr. John Renner, chairman of the Midwest Council Against Health Fraud, based in Kansas City, Mo., has surveyed the market of fraudulent AIDS products, prompting him to state that "everything has been converted into an AIDS treatment." Remedies include processed blue-green algae (referred to by some as "pond scum") selling for \$20 a bottle, injections of hydrogen peroxide, the food preservative BHT, pills derived from mice that have been given the AIDS virus, and herbal capsules that were found to contain poisonous metals. Additional "therapies" include thumping on the thymus gland - an immune system organ - to produce white blood cells that are severely depleted in AIDS, massaging the skin with a dry brush, bathing the body in a chlorine bleach, and exposing the genitals and rectum to the sun's rays at about 4 p.m. One man masquerading as a Ph.D. was injecting his patients with a processed byproduct of their own urine at \$100 per injection.

Meredith Vieira, reporting on fraudulent AIDS therapies on CBS-TV's "West 57th" last April 27, interviewed a man who called himself Dr. Sebi. "Dr. Sebi," said Vieira, "isn't a doctor. He's an herbalist, a man from Honduras who brought his bag of miracles to Brooklyn. His cure for AIDS starts at \$500. It's the same regimen of diet and herbs he prescribes for everything." In an earlier television interview with Washington, D.C.'s "Eyewitness News" reporter Ellen Kingsley, Dr. Sebi stated, "We have always charged \$250 for the first consultation to get the herbal compounds. On the AIDS, we increase it to \$500, because of the psychological reason that goes along with the price. When someone invests enough money, they're going to go along with the program....' Sebi has since been arrested for practicing medicine without a license.

These charlatans don't limit their pitches to people who already have AIDS or are infected with the AIDS virus. The fear generated by this disease has created a potentially unlimited clientele, and anyone is fair game. Especially dangerous are product claims that misinform the public about AIDS prevention and virus transmission. "Sani-Form" a piece of plastic designed to fit over a telephone mouthpiece, was promoted to protect against infection from public phones. That the product is rubbish constitutes less disservice to the public than does the suggestion that AIDS can be transmitted simply by touching an instrument used by someone with AIDS.

While products like Sani-Form reawaken groundless fears of catching AIDS through casual contact, a more insidious danger lies with false claims that a product will protect against infection in situations that do present a risk, such as practicing high-risk sex. This was the case with Lubraseptic, a product approved by the Food and Drug Administration for use as a condom lubricant/sperimicide. When studies showed that nonoxynol-9, the active ingredient in Lubraseptic, could kill the AIDS virus in vitro (in the test tube), the manufacturer began to promote the product as an AIDS preventative. However, laboratory test results often differ from in vivo results (in a living organism) and do not constitute proof of how a chemical will work in the human body. Unsubstantial claims such as this instill a sense of security where none is warranted, perhaps leading users of the product to ignore precautions that are known to help protect against spreading the disease.

Despite the quacks, FDA has not seen as many fraudulent AIDS products on the market as had been anticipated. This is in part because AIDS affects only a small percentage of the population. As the disease becomes more widespread, the market of fraudulent products is expected to grow.

The big money in AIDS fraud, according to George Blatt, director of FDA's Health Fraud Staff in the Center for Drugs and Biologics' Office of Compliance, probably comes from the sale of unproven products or "treatments" advocated by foreign promoters or clinics. People with AIDS, or their friends or relatives, are spending millions of dollars to obtain these drugs or therapies abroad or - illegally - in this country. Two highly publicized overseas promoters offering bogus treatments are Dr. Lawrence Burton's Immunology Researching Centre in the Bahamas and the Hauptmann Institute in Austria. FDA has issued import alerts against products from both these facilities, barring their entry into this country. Before his death in 1985, Rock Hudson traveled to France for expensive treatments with HPA-23, reported by French investigators to inhibit the AIDS virus. Follow-up studies of the drug's safety and efficacy, however, showed excessive toxicity and little, if any, benefit to patients.

Others have been lured by claims that megadoses of vitamin C help the body's immune system fight the AIDS virus. Various claims for vitamins, nutrients and special diets are proving as popular in AIDS quackery as they have been in so many diseases preceding this one.

Not all who sell or provide unapproved treatments for AIDS are motivated by personal gain. Homemade concoctions of products such as the photography chemical DNCB, said to help clear up lesions in a skin cancer common in AIDS patients, and AL-721, a compound claimed by its manufacturer to hinder AIDS virus infection, are often provided free to patients by an underground network of "guerilla clinics" springing up around the country. (FDA has approved investigational new drug applications for testing AL-721 in humans. Unless and until studies show the drug to be safe and effective for treating AIDS, however, it cannot legally be promoted or sold for this purpose.) Some of the clinics will also refer patients to underground suppliers of other experimental drugs. An article in USA Today last April estimated that 5,000 to 10,000 patients use these products or seek information about them.

Well-intentioned proponents of these products contend that the substances may provide help, or, at the very least, hope, and that people have the right to try whatever may offer them hope, even if it is a worthless remedy. This argument is especially compelling for people with AIDS or other fatal diseases with no known cure.

In the book *Health Quackery*, published in 1980, the editors of *Consumer Reports* addressed this issue in examining the controversy surrounding Laetrile as a cancer treatment. Proponents of the drug, including some physicians, reasoned that little or no harm could come from permitting terminally ill patients to use a worthless drug. Consumers Union disagreed, stating that "the use of Laetrile as a treatment for terminally ill cancer patients stands in blatant

violation of the basic patient right not to be duped and not to be offered a false sense of hope." They went on to say that "these patients also have the right to responsible, honest medical care of high quality for as long as they live. Dying patients rarely, if ever, require deceptive drug treatment."

If a speech before the National Association of Consumer Agency Administrators last June, New York City's Consumer Affairs Commissioner Angelo J. Aponte reminded his audience that, "Reliance on phony or unreliable cures or treatments can...lure people away from genuine therapies or preventives." He told of a physician who reported that one of his patients refused treatment with Retrovir (also known as AZT) - the only currently approved AIDS drug - in favor of going to France for useless injections of a glandular extract costing \$10,000.

FDA recently issued a new rule that will permit terminally ill patients greater access to experimental drugs. This should help combat health fraud and eliminate the need for desperate patients to go abroad seeking help. The regulation is carefully designed to protect the welfare of patients and to safeguard the drug testing and approval process. FDA also works closely with legitimate sponsors of experimental AIDS drugs, and these are given the agency's highest priority for review.

As for "pond scum" peddlers and the like, FDA has taken direct action against vendors of such products as douches and condom lubricants who falsely advertise them as diseasefighting agents against AIDS. Last July, the agency issued a bulletin updating field staff on the problem and directing the districts to take appropriate action in cases where AIDS fraud is suspected. The bulletin instructed that any product label or accompanying labeling that includes a reference to AIDS, AIDS-related conditions, or the virus that causes AIDS should be considered a candidate for regulatory action. Products promoted to "strengthen" or "enhance" the immune system are also suspect. Field investigators around the country also work with state governments to combat health fraud. To help contain the growth of fraudulent AIDS products, the agency has established a special initiative, coordinated by the Office of Consumer Affairs, to monitor the problem and to work with other organizations to educate the public. The consumer must remember that AIDS is a quack's dream come true; an incurable, fatal disease surrounded by fear and ignorance is tailor-made for the enterprising huckster who will stir up a cauldron of diceit to turn a quick profit. And, if the experts are right in their predictions, more and more of these profiteers will be on the scene selling their wares. When the product is hope, let the buyer beware.

Dairy and Food Sanitation, Vol. 8, No. 5, Pages 254-255 (May 1988) Copyright©, IAMFES, P.O. Box 701, Arnes, IA 50010

The Scientists Tell Me...

Mastitis Control Practices Vary in Effectiveness, Study Shows

by Marilyn Brown

TAES Science Writer

Mastitis, an infection of the mammary glands, is one of the chief problems faced by dairy producers. In its advanced state, mastitis is obvious, but often it has no symptoms and is not detected unless the milk is tested. Such subclinical mastitis accounts for about 70 percent of the milk loss caused by the infection.

Mastitis costs the average U.S. dairy herd the dollar equivalent of about 1,500 pounds of milk per cow per year in milk losses, medication expenses, treatment time, and premature culling, according to Texas Agricultural Experiment Station agricultural economists.

Consumers can be sure that at least a portion of those costs are passed on to them.

The most effective weapons for combatting mastitis are early detection and treatment of clinical cases and reducing the incidence of subclinical mastitis through improved health and herd management programs. Improved mastitis control is, in turn, passed on to consumers through improved product quality and lower milk prices, in areas where prices are free to vary.

The National Mastitis Council recommends that a proper mastitis control program consists of hygenic washing and drying of udders before milking, regular milking machine maintenance, teat dipping after milking, antibiotic therapy on all cows at drying off, and culling of cows with recurrent mastitis. Controlled studies of these practices have found them to have substantial returns over costs, but under field conditions, the effects of all of the measures vary considerably.

TAES agricultural economists Wayne Howard, Thomas Knight, and Richard Shumway, and dairy scientists Michael Tomaszewski, Texas A & M University, and Robert Blake, Cornell, University, studied the current management practices used by Texas milk producers. Howard is now at the University of Guelph in Ontario, Canada.

The study was designed to determine the value of information disseminated to producers, as well as the value of somatic cell count (SCC) as an indicator of milk yield. Somatic cell counts are low in healthy udders, high in infected udders.

The study compares producers', extension agents', and experts' rankings of different management practices and compares marginal values and marginal costs of the different management practices. It also estimates the statistical relationship between management practices, somatic cell counts, and milk yields.

The research group surveyed 138 Texas dairy producers - chosen because they use the Dairy Herd Improvement Association's somatic cell count program - to determine current management practices. The majority of producers followed many of the practices recommended by the National Mastitis Council, but only 30 percent of them employed all five practices, the researchers found. There were 5.8 percent who did not teat dip, 22.5 percent who did not treat their cows with antibiotic at the end of the lactation period, and 29 percent who did not cull, based on mastitis case history.

As expected, the researchers found that use of prep-stalls or automated prewashes had a positive effect on raising SCCs. Teat dipping had a positive effect on lowering SCCs. Regular servicing of milking equipment and visits by a veterinarian also slightly lowered SCCs, as did education and experience of the producers.

Unexpected results occurred for some recommended and widely used practices. In particular, drying udders with single-use paper towels was found to be no more effective than other drying methods. Dry cow treatment had only a small effect on SCC.

Also, while it is generally believed that larger herds have higher SCCs, this study did not bear that out, nor did it find any significant difference between low-, medium-or highproducing herds.

The study supports the effectiveness of proper washing, teat dipping, assuring dry udders at milking, frequent milking system servicing, and regular veterinary visits. It also shows the benefits of experience and formal and continuing education of the operator, the researchers say.

On the other hand, this study raises questions about the benefits of prep-stalls and pre-washes, the use of sanitizers in the washing solution, single-use paper towels, and dry cow treatment. It challenges the common beliefs about large herd size and high production levels being associated with a high SCC.

Further study, especially on the use of paper towels and dry cow treatment, is needed to determine why results of field data are different from controlled experiments, the researchers say.

Experts and producers were fairly consistent in ranking management practices, but agents expected the impact of high SCCs on milk production to be greater than did the other groups. Experts did not believe that adding a sanitizer to the washing solution was cost effective.

For producers, the risk of the SCC option is that the information contained may not be worth the 12 cents per cow per month that it costs, the scientists say.

Editor's Note: Any question regarding this column should be addressed to Science writer, Dept. of Agricultural Communications, Texas A&M University, College Station, TX 77843.

NSI Introduces

the DIGITRON 3000 series of portable digital thermometers. For precision temperature measurement in a wide variety of applications, this unique

range of thermom eters provide a reliable and cost effective solution.

Features include:

- 0.1 degree resolution.
- Degrees C or F readout.
- Differential temperature measurement.
- Display hold function.
- Temperature measuring range of -58 to +1999 degrees F.
- Rugged construction.
- Comprehensive range of probes.

For more details, Call or write; 3 Penns Trail, Newtown, PA 18940 (215) 968-7577

Please circle No. 148 on your Reader Service Card

It's safe to feed mastitic milk to calves

The practice of feeding mastitic milk often is questioned because of possible transfer of mastitis pathogens and antibiotic residues to the calf. In most cases, milk from quarters with clinical mastitis contain pathogenic bacteria and/or antibiotics resulting from therapy.

NATIONAL MASTITIS COUNCIL

Research has shown that this waste milk can be fed safely to calves in either the fresh or fermented form. Weight gains were at least equal to feeding normal milk or other liquid feeds. Health disorders, including scours, were not increased when feeding waste milk. Also, feeding waste milk did not increase the incidence of mastitis or blind quarters when the calves eventually freshened.

In a literature review, E.M. Kesler, The Pennsylvania State University, recommended the following precautions when feeding waste milk to calves:

1. Delay feeding waste milk until the second day after birth because of possible permeability of the gut to pathogens.

House calves so that it is impossible for them to suckle each other during waste milk feeding.

 Exercise caution in feeding waste milk to calves intended for meat. Antibiotic residues may remain in the tissues.

If the above precautions are followed, feeding waste milk to calves can be a safe and economical practice.

> 1840 Wilson Blvd. Arlington, VA 22201 703-243-8268

DAIRY AND FOOD SANITATION/ MAY 1988

255

News and Events

Putting Used Oil, Batteries in Trash Illegal

Throwing away used oil or lead-acid motor vehicle batteries is now illegal, according to the Minnesota Pollution Control Agency (MPCA). The disposal prohibition, which includes disposal in landfills, took effect January 1, 1988.

Consumers must now take used oil and batteries to designated locations for recycling. Two 1987 laws require battery retailers to accept waste batteries from customers and oil retailers to either accept used oil or inform customers of a nearby recycling location for it. Individuals who dump batteries or oil are subject to civil or criminal penalties, the MPCA said.

"The goal of these laws is to encourage recycling of valuable reusable materials, rather than burying them in landfills, where they can contaminate ground water," said Richard A. Svanda, Director of the MPCA' Hazardous Waste Division.

Until recently, most of the used oil and batteries in Minnesota were turned in for recycling, the MPCA said. As the markets for recycled used oil and used battery-lead declined, recyclers who had once paid retailers for their oil and batteries began charging those retailers for pick-up. As a result, the MPCA said, many service stations and retail centers which had acted as informal collection centers for these products stopped accepting them. The new recycling and disposal laws attempt to maintain and stimulate the recycling system that had declined because of poor product markets and confusion over some oil and battery handling regulations, according to the MPCA.

Currently, more than 400,000 of the 1 million lead-acid batteries removed from vehicles in Minnesota annually are improperly discarded, releasing approximately 7.6 million pounds of lead and 400,000 gallons of sulfuric acid to the environment, the MPCA said. The acidic liquids at landfills can dissolve lead and allow it to leach into ground water. Exposure to lead in drinking water, soil or air can cause fatigue, high blood pressure and liver disease, and in extreme cases may lead to nerve and brain damage or death, according to the Agency.

Used oil is generated as a result of routine vehicle maintenance and some manufacturing operations. More than 2.3 million gallons of used oil generated in the state annually is disposed of improperly, potentially contaminating Minnesota waters with benzene, chlorinated solvents, lead and other heavy metals. Once into the ground water, even small amounts of used oil can contaminate large quantities of drinking water, the MPCA said.

Many retail outlets sell oil disposal products designed to hold oil in a container of absorbent material for disposal in the trash. Because used oil can no longer be placed in household trash, ordinary disposal after use in intended with these products is now illegal in Minnesota, the MPCA said.

For more information contact Laura Sobalvarro (612) 296-6549.

AOAC to Offer New Short Course on Sampling

The AOAC (Association of Official Analytical Chemists) is introducing its new two-day short course, "Field and Laboratory Sampling of Food, Drugs, and Agricultural Commodities," November 30 and December 1, 1988 in Arlington, Virginia.

In this course on sampling principles, their applications and administration, enrollees will learn how to improve the sampling process and thereby reduce the sampling error impact on the analytical scheme. Whether taken for basic knowledge or as a refresher course, the course will provide invaluable information to those involved in sampling quality assurance, sampling planning, field operations, regulatory affairs, manufacturing, laboratory management, sample analysis, as well as anyone wanting to know the what, how and why of sampling food, drugs, and agricultural commodities.

The course program will cover the following subjects:

- The Reality of Sampling
- · Developing the Sampling Program
- · Sampling Concepts and Statistical Approaches
- · Sampling Equipment and Sampling Safety
- Documenting Sampling Collections
- Sample Preservation, Preparation, and Transport
- Principles of Sampling (Sample Collection and Sampling Schedules)
- Laboratory Sampling and Sample Preparation for Analysis
- · Legal Considerations and Consensus Standards
- Sampling Project Discussions

Frederick M. Garfield, former Assistant Administrator of the U.S. Drug Enforcement Administration, AOAC's Scientific Coordinator, developed this short course. Mr. Garfield also developed and authored the popular AOAC Quality Assurance for Analytical Laboratories Short Course and the AOAC manual, *Quality Assurance Principles for Analytical Laboratories*.

Instructors will be selected from persons who have had extensive experience in sampling and sampling statistics.

This is not a completely new venture for the AOAC. The Association designed and presented a two-day sampling short course, under contract, for Agriculture Canada in March 1986, and a symposium in Scottsdale, Arizona in September, 1986 at the AOAC 100th Annual International Meeting and Exposition. Both programs were well received.

Registration for the course is now open. Course size is limited and on a "first come" basis. To register, first verify space availability by calling or writing AOAC Education Department, 1111 N. 19th St., Suite 210, Arlington, VA 22209, (703) 522-3032; then, to reserve your space, send your name, address and payment to cover applicable registration fee.

Kitchen Gadgets Help Prevent Food Poisoning

While you can spend hundreds of dollars on gourmet cookware, knives, food processors, pasta makers and other devices, the best investment you could make in kitchen equipment should cost under \$25.

That's the price tag food safety expert Marilyn Haggard puts on several simple kitchen tools that can help prevent food-borne illness.

"Most food-borne illness occurs when bacteria grow in inadequately cooled or heated food, or due to cross contamination from raw animal product," says the Texas A&M University Agricultural Extension Service specialist.

She recommends the following kitchen tools to help prevent these problems:

•Acrylic cutting board, about \$5-7, depending on size. Knives can leave gashes in a wooden cutting board and juices from raw meat or poultry can get into those gashes. If you don't deep-clean the board, bacteria remaining in the gashes can spread to other foods.

•Meat thermometer, about \$4. With a meat thermometer, you can make sure that meat and poultry cook all the way through. Beef and pork are generally considered done when the internal temperature reaches 170 degrees F. Poultry is done at 180 degress.

•Refrigerator thermometer, about \$2.50. Use the appliance thermometer to make sure the temperature of your refrigerator is 40 degrees F, or below and that the freezer is zero or below.

•Timer, about \$9. If you don't have a timer on your range, consider buying one. Set the timer for two hours, beginning when perishable food is taken from the stove or refrigerator and ending when the leftovers are stored in the refrigerator or freezer. If perishable food is left on the table or counter after a meal, bacteria will multiply rapidly.

"An investment of a few dollars and some extra care in handling foods can help you avoid the uncomfortable flulike symptoms from food-borne illnesses," remarks the specialist.

For more information, contact: Marilyn Haggard, (409) 845-1735.

Multnomah County Has Big Savings From Field WritR Handheld Computer

Art Bloom, Environmental Health Director for Multnomah County (Portland, OR), has just completed an evaluation of 12 handheld computers his county purchased in 1986, and is reporting an estimated 1987 savings in the food inspections program of \$38,000, or approximately 13 percent. Late in 1986, Art budgeted his 12 tiny Field WritR computers with the expectation that they'd increase inspector productivity. His Health Commission made him prove it, approving the purchase on the condition he would reassign one of his inspection staff members to a new environmental health program they felt was needed.

"It was the Field WritR that was mostly responsible," says Art: "I never anticipated that we'd see such dramatic productivity improvement so soon, even though I was sold on the idea from the start. My department is more caught up on its workload than it has been in years."

The Field WritR is part of an integrated computerized inspection system developed by Oregon Digital System, Inc. of Corvallis, OR (503) 752-0448. The system is being adopted by local governments nationwide. In 1987, Benton County, OR received a National Association of Counties Award for its pioneering work in field testing the handheld computers in restaurant inspections.

Art, at Multnomah County, is happy to discuss his experiences with anyone who calls with questions about his computers. You can reach him at (503) 248-3400.

For more information, contact: Dick Swenson, R.S., Inspections Division Mgr., Oregon Digital System, Inc., (503) 752-0448.

Enercon Industries Adds New Laboratory for Cap Seal Testing

Enercon Industries Corporation has announced the completion of a new fully-equipped induction cap sealing laboratory in its Menomonee Falls, Wisconsin plant.

The 450 square foot cap sealing facility will be used to test customer samples, and determine which equipment is most effective and efficient for a specific cap sealing application. It has the capacity to seal caps ranging from ten to over 120 mm.

Enercon will also utilize the lab for equipment and processing research and development, and testing and evaluating a new cap sealing equipment, induction inner seals, sealing heads and power supplies.

Enercon Industries manufacturers air- and water-cooled induction cap sealers with power supplies from one KW to seven KW for use in dairy, food, beverage, pharmaceutical, chemical and cosmetics applications.

For more information, contact: Dave Markgraf, Enercon Industries Corp., W140 N9572 Fountain Blvd., PO Box 773, Menomonee Falls, WI 53051. (414)255-6070.

Ag Biotech Company Cpens New Research, Production Facility

NOLO Bait does not infect beneficial insects and is safe to birds, humans, livestock, pets and other mammals.

For more information contact: Wayne Tegeler, Evans BioControl, Inc., 895 Interlocken Pkwy, Unit A, Broomfield, CO 80020. (303)460-1780.

Evans BioControl, Inc. (EBI), dedicated to biological technology for the control of insects and other pests, officially opened a new 23,000-square-foot research and production headquarters at the Broomfield, Colorado, Interlocken Business Park on January 13.

During the Grand Opening Ceremony, Governor Roy Romer of Colorado and United Nations Ambassador Nouhoum Samassekou, SE from Mali, Africa, praised EBI for its work in biological engineering to solve pest problems around the world. Ambassador Samassedou noted that biological insecticides are seriously needed in his country in order to preserve a delicate ecosystem.

The Governor also praised the decision of the biotech firm to maintain its headquarters in Colorado. The company was established in Durango in 1979 as the Colorado Insectory, Inc. with two employees.

Evans BioControl now employs a staff of 60 and plans to hire an additional 15 to 20 biologists, entomologists and microbiologists in 1988 to support current business in North America and Africa.

The company is taking aim at the \$5 billion chemical insecticide markets by focusing on the production and application of natural organisms as biological insect control agents.

Evi Schwartz, president and chief executive officer, explains that Evans BioControl is an emerging biotech firm that will be marketing worldwide from its new research and manufacturing headquarters north of Denver.

"We believe that for the long term, biological insecticides will become acceptable to society and will provide the breakthrough for possible head-on competition and replacement of conventional chemical pesticides," Schwartz says.

The first product of Evans BioControl is NOLO (tm) Bait, a biological grasshopper control agent that is specific to grasshoppers and some species of crickets. Introduced in 1984, the insecticide is the only biological product available for control of grasshoppers on rangeland and offers farmers and ranchers a natural alternative to conventional chemistry.

The active ingredient in NOLO (tm) Bait is a live organism, *Nosema locustae*. This naturally-occurring disease in grasshoppers is isolated and applied to wheat bran and spread aerially or by ground-driven applicators. When the wheat bran is eaten by the grasshopper, the organism infects the fat bodies and competes for energy reserves, causing loss of appetite and eventual death. Because of its action and infection of a grasshopper **population**, the product provides long-term control over several seasons, versus conventional chemicals which deliver shorter-term benefits.

16th Edition of Standards Method for the Examination of Dairy Products

Request for Consensus Reviewers of the 16th edition of Standard Methods for the Examination of Dairy Products. The American Public Health Association is now preparing the 16th edition of standard methods for the examination of dairy products as was practices with the 15th edition. The APHA would like to develop a roster of persons from the dairy science field who are willing to serve as consensus reviewers for the chapter manuscripts before they are submitted for publication. The purpose of this is to assure that the methods that are included are realistic and up-todate.

If you would like to serve as a consensus reviewer will you please send your name and address to: Howard L. Bodily, Ph.D., Consultant, APHA, P.O. Box 69, Midway, UT 84049. Please submit your name and address before August 31, 1988.

New Plant Section of IAMFES Dairy Quality and Safety Committee

The Dairy Quality and Safety Committee originated last August when the Farm Methods Committee was disbanded. This was done to allow committee members more freedom to work for resolutions of the problems facing the entire dairy industry.

Last February the farm portion of this group met and was organized.

The first meeting of the plant section will be held on Sunday, July 31, 1988 at 10:45 a.m. at the IAMFES annual meeting. Those indivisuals interested in organizing a group to deal with plant safety and quality problems are invited to attend.

The Dairy Quality and Safety Committee has adopted a mission statement and key activities. These will also be reviewed at that time.

Robert C. Sterrett Named Principal Environmental Engineer For Ashland Chemical Company

Robert C. Sterrett has been named principal environmental engineer for Ashland Chemical Company. The announcement was made by William L. Tordoff, director of engineering.

In his new position, Sterrett will be responsible for developing and managing Ashland Chemical's environmental programs and for ensuring all company locations are in continuing compliance with federal, state and local regulations. He will report to Tordoff and to S.B. Patrick, administrative vice president.

A native of Sebastropol, California, Sterrett joined Ashland Oil, Inc. in 1966 when the company acquired ADM Chemicals. He was named environmental engineer for Ashland Chemical in 1972 and since 1976 has served as manager of the environmental engineering group.

Sterrett is a graduate of the University of California at Berkeley with a bachelor of science degree in chemical engineering.

Ashland Chemical Company, a division of Ashland Oil, Inc., is a leading producer and distributor of chemicals, specialty chemicals and plastics for industry.

Solmar Announces Availability of Report: Enhanced Anaerobic Digestion and Odor Control Through Bioaugmentation

Solmar announced the availability of a recently published seven-page report entitled, "Enhanced Anaerobic Digestion and Odor Control Through Bioaugmentation." The report is a synopsis of a 1987 presentation by R.B. "Jones" Grubbs and Barry Molnaa to the National Conference on Municipal Sewage Treatment Plant Sludge Management.

"Sludge handling and disposal is one of today's most pressing problems for advanced wastewater treatment plants. We at Solmar are dedicated to show how bioaugmentation has proven useful in alleviating many sludgerelated problems," noted Jones Grubbs, president of Solmar.

The paper focuses on anaerobic digestion through bioaugmentation as a solution for sludge treatment. Bioaugmentation in wastewater treatment involves the addition of specific micro-organisms to digest sludge and other waste products. The anaerobic digestion process removes organic wastes and odors while coincidentally producing methane gas as a source of energy. The Grubbs/Molnaa paper discusses several successful applications of bioaugmentation in major pollution control and sanitation facilities throughout the western United States. Problems and solutions are documented with respect to specific details on chemical processes, cost of applications and continuing treatments.

Also included in the paper is a study on the principles of bioaugmentation including waste odor control and the benefits of methane byproducts from anaerobic digestion.

Thirteen sources are cited as research support of the published literature.

For a free copy of "Enhanced Anaerobic Digestion and Odor Control Through Bioaugmentation," call (714)538-0881, or write to Solmar Corporation, 625 West Katella, Suite 5, Orange, CA 92667.

Solmar Corporation offers a complete line of bacterial formulations for the treatment of industrial environmental and organic hazardous wastes. The company's highly trained technical staff has an extensive history of experience in the bioaugmentation field and provides technical support for the use of biological additives.

AIB to Conduct a Food Plant Microbiology Course

The American Institute of Baking announces a BASIC FOOD PLANT MICROBIOLOGY course to be conducted in Manhattan, Kansas, June 13-16. This 4-day course will introduce participants to microbiology laboratory techniques and will provide training as it applies to the modern food processing facility.

"Each year bakers, millers, and food processors face increased responsibilities concerning food product safety," commented William Pursley, director of sanitation education at the Institute. "Because of this, all personnel responsible for sanitation in the food plant must be thoroughly trained in all phases of plant sanitation. Since many governmental and state regulations governing food safety are becoming more stringent, this specialized area in increasingly important everywhere."

BASIC FOOD PLANT MICROBIOLOGY will be conducted by Dr. John J. Iandolo, Professor of Food Microbiology, Kansas State University, and will be assisted by the staff at the Institute.

In addition to learning how to operate the basic laboratory equipment and testing apparatuses, participants will learn how to set up a micro lab, how to conduct micro analysis of raw materials and finished product, and the interpretation of those results.

Write or call the Registrar, American Institute of Baking, 1213 Bakers Way, Manhattan, Kansas 66502, (913)537-4750 or 1-800-633-5137 for more information including registration forms.

DAIRY AND FOOD SANITATION/ MAY 1988 259

Land O'Lakes First in U.S. With New High-Yield Cheddar Cheese Process

Land O'Lakes has announced it will become the first processor in the U.S. to use a new high-yield, ultrafiltration, continuous cheddar cheese process. The new process developed by APV and the dairy research division of CSIRO (Commonwealth Scientific Industry Research Organization) in Australia is called APV SiroCurd. It replaces the traditional cheese vat with a continuous process for the production of cheese curd from concentrated milk.

Purchased thru APV CREPACO, INC. the system will be installed in Land O'Lakes, "We believe this new process will revolutionize cheesemaking in the same way that the continuous churn revolutionized buttermaking back in the 1960's."

The new process offers several significant advantages. The most important is increased yields of cheese from the same amount of milk, resulting from additional milk proteins being retained in the cheese.

A second advantage is precise control of cheese composition. The new process controls the proportions of protein, moisture and fat within the finished cheese within a very narrow range. This will allow Land O'Lakes to offer its customers cheeses tailor-made to their exact requirements.

A third advantage is the increased value of by-product streams. Concentrating milk through ultrafiltration results in permeate, a by-product which can be used to produce lactose and molasses. Another by-product is a very highprotein whey which can be marketed as a food and feed ingredient.

For more information, contact Gordon Lane, Cheese Technologist, Process Engineering Group at APV CRE-PACO INC., 100 South CP Ave, Lake Mills, WI 53551, (414)648-8311.

Radioactivity From Nuclear Power Plants Is an Insignificant Health Hazard

Low-level radiation, such as the radioactivity emitted from nuclear power plants, is an insignificant hazard to human health, according to the report *Health Effects of Low-Level Radiation*, published by the American Council on Science and Health (ACSH), an independent scientific organization.

"In considering the health effects of radiation emitted by nuclear power plants, it is exceedingly important to be quantitative and to keep the risks in perspective by comparing them to other risks that we as a society have chosen to accept," said ACSH Executive Director Dr. Elizabeth M. Whelan.

"The health risks from nuclear power, while highly publicized, are inconsequential when compared to everyday risks such as cigarette smoking, alcohol consumption, driving automobiles, or flying in aircraft," she said. The average dose of radiation received by citizens of Harrisburg, PA in the Three Mile Island accident would be expected to reduce their life expectancy by 1.5 minutes — roughly equal to the loss of life expectancy resulting from crossing 4 streets or riding 4 miles in an automobile, ACSH said.

"The radiation exposures in other widely publicized incidents, such as radioactive material leaking from a tank or a radioactive waste burial ground, have in all cases been even smaller than that at Three Mile Island," said Dr. Bernard Cohen, Professor of Physics at the University of Pittsburgh and Scientific Advisor to ACSH.

"In no case involving the nuclear power industry of a Western country has the radiation exposure to any individual exceeded the amount of radiation exposure that the person accepts unthinkingly each time he or she boards a plane for a transcontinental or transoceanic flight," Dr. Cohen continued.

Nearly all of our exposure to ionizing radiation comes from natural background radiation (81.3%) or radiation used in medical tests (14.4%); less than 0.1% comes from nuclear power sources, the ACSH report states.

"Many people are particularly concerned about the possibility that radiation exposure might cause mutations which would lead to genetic disease in future generations," said ACSH Associate Director Dr. Edward G. Remers. "In actuality, however, the genetic risks associated with lowlevel radiation are exceedingly small. A large nuclear power industry in the U.S., producing 80% or more of total electric power as compared to the 15% currently supplied, would be expected to cause about 40 additional cases of genetic disease per year. This would increase the current incidence rate by 0.04% — 4 in 10,000."

The American Council on Science and Health is an independent, nonprofit consumer education association promoting scientifically balanced evaluations of food, chemicals, the environment, lifestyle factors and health.

To obtain a copy of *Health Effects of Low-Level Radiation*, send a self-addressed, stamped (\$.66 postage), business-size (#10) envelope to Radiaiton Report, ACSH, 47 Maple St., Summit, NJ 07901.

University of Wisconsin-Madison

Food Quality and Energy Usage in Foodservice Systems: Convective Thermal Processing of Turkey Rolls. This publication is the Final Technical Report of the joint project between the North Central (NC-120) Regional Research Committee of the United States Department of Agriculture and the United State Army Natick Research, Development and Engineering Center, Natick, Massachusetts.

Single copies of this report are available without charge from: M. Eileen Mattews, Ph.D., R.D., Dept. of Food Science, Babcock Hall, 1605 Linden Dr., The University of Wisconsin-Madison, Madison, WI 53706.

Consider Ingredients in "Healthy" Snacks

Some of the snack foods found in the health or natural foods sections at the supermarket may be giving you more sugar, sodium or fat than you bargained for, says a Texas Agricultural Extension Service nutritionist.

"Granola bars, dehydrated fruit bars, trail mix and other health snacks can be convenient and nutritious food choices, but also have their drawbacks," says Mary Kinney Sweeten.

Granola bars are a good example. The nutritionist explains that plain granola bars contain grains, such as oats, that add protein and fiber to the diet. With added filings, chocolate pieces or coating and syrup added to enhance flavor and chewiness, however, some snacks are more like candy than granola.

"Dehydrated fruit snacks which come in bars, bits and rolls are convenient lunch-box treats, but don't compare to fresh fruit for nutritional value," she maintains. "The fruit snacks also have added sugars and sweetners."

Sweeten says that microwavable popcorn, like regular popcorn, will vary in fat and sodium according to how much butter and salt is added.

"While consumer control how much salt and butter they add to the popcorn made the conventional way, the microwave product may contain more than they would normally use," she says.

According to the nutritionist, many of the trail mixes and bulk fruit and nut mixes have high nutrient values. But some, such as bulk party mixes, are high in fat, calories and sodium.

"Moderate amounts of almost any snack can fit into a balanced diet," Sweeten says, "but consumers shouldn't assume all foods are healthy because they're advertised that way."

If you're really concerned about nutrition, she advises carefully reading the ingredients list and nutrition information on snack food labels to find out just what you're getting.

Additional information can be obtained from Mary Kinney Sweeten, (409) 845-1735.

HBI Announces Availability of New Supplies Catalog

HBI, Haake Buchler Instruments, Inc., Saddle Brook, NJ has available a new 12-page catalog detailing their full line of chemicals, kits and supplies for electrophoresis applications.

The high purity grade chemicals from HBI, which include everything from Acrylamide to Xyelene Cyanol, are listed alphabetically and by application. A complete range of Ampholytes for isoelectric focusing and kits that have been newly-developed especially for introductory purposes are described in detail. For the blotting of previously separated molecules (for further analysis), HBI offers Transfer Membranes. Transfilm and various gel polymerization accessories are also discussed.

For more information, contact HBI, Haake Buchler Instruments, Inc., 244 Saddle River Road, Saddle Brook, NJ 07662-6001. (201) 843-2320 in New Jersey, 1-800-631-1369 Toll Free. Telex 219730.

New Edition of "Tri-Clover Bevel Seat Fittings" Catalog Now Available From Tri-Clover, Inc.

A new, 24-page edition of the "Tri-Clover Bevel Seat Fittings" catalog of sanitary, leak-tight fittings is now available from Tri-Clover, Inc.

The catalog displays Tri-Clover's full line of sanitary type 304 and 316 stainless steel bevel seat fittings in 1-4" tube OD sizes which include elbows and bends, tees and crosses, adapters, reducers, and manual valves, built in compliance with 3A Sanitary Standards Criteria. The catalog also contains information on all critical dimensions and specifications.

Headquartered in Kenosha, Wisconsin, Tri-Clover, Inc. is a leading manufacturer of sanitary stainless steel valves, pumps and fittings, as well as flow control, batch/ weigh and Clean-In-Place (CIP) systems. Founded in 1919, Tri-Clover, Inc. is now a members of the Alpha-Laval Group, a \$1.5 billion multi-national organization headquartered in Sweden that operates more than 160 companies in 130 countries around the world.

For your free copy of "Tri-Clover Bevel Seat Fittings" Catalog, please write or call Tri-Clover, Inc., 9201 Wilmot Rd., Kenosha, WI 53141. Telephone: 414-694-5511.

EPA Chemical Effects

EPA researchers are attempting to develop a new weightof-evidence (WOE) scheme, with accompanying criteria, which can be used to predict general toxicity risk to humans from subschronicor chronic exposure to chemicals in the environment. The scheme would apply to all effects on the nervous system, developmental or reproductive effects, immunotoxicity, mutagenicity, or carcinogenicity.

For further information, a draft report, *Weight-of-Evidence/Hazard Identification for Noncancer Health Effects* is available in limited supply from EPA, Attn: S.A. Perlin, OPPE, Washington, DC 20460 (202) 382-5869.

New Product News

The products included herein are not necessarily endorsed by Dairy and Food Sanitation.



New Waste Chemicals Handling Concept Slashes Installation Time and Costs

 A unique new approach to chemical liquid waste containment systems now offers a time- and cost-saving alternative to conventional type lining systems.

Pennwalt's new FABRI-KASTTM Systems are engineered, prefabricated trench sections, sumps and manways consisting of precast sections that can be rapidly installed with a minimum of steps.

Factory fabricated from a wide choice of Pennwalt corrosion resistant polymers, FABRI-KAST Systems components combine in one monolithic piece the two functions of conventional concrete substrate structure and chemically-resistant lining.


As a result, FABRI-KAST Systems can be installed in far less time and with less disruption to plant operations than virtually any other trench and sump lining system. Installed cost should also be lower in most cases, when the cost of forming and pouring a supporting concrete substrate is added to the cost of the protective lining system.

FABRI-KAST Systems are designed for open containment and transport of liquid wastes, spillages and recoverable by-product chemicals. They can be used either in new construction or in retrofit installations, replacing applied spray coatings, troweled topping, gunnites, membranes and acid brick—as well as the concrete substrate structure in many cases.

Primary applications are in: chemical processing, food, beverage, pulp and paper, power and related industries.

For more information on FABRI-KAST Systems, contact Donna Caplan, Pennwalt Corp., Corrosion Engineering Dept., Three Parkway, Phildelphia, PA 19102 (215) 587-7614.

> Piease circle No. 272 on your Reader Service Card



Rex Spray Nozzles Described in Bulletin No. 7894

• The complete line of Rex flat spray nozzles is covered in Bulletin No. 7894 (eight pages) issued by Rexnord Inc.

Rex spray nozzles produce a flat, thin blade of water or liquid for the precision washing, cleaning, descaling and cooling of hard and soft materials.

They are used in the steel, food processing, beverage, container, forest products and transportation industries. Typical applications include washing of bulk materials in mining and chemical processing; washing systems for trucks, trains and subway buses; and lubrication systems for general manufacturers.

A selection procedure is included in the brochure. Typical application information for each industry is provided, including nozzle distance from material, type of washwater, operating pressure (PSI) and spray pattern widths.

A complete water discharge table is included, with rates from .9 to 190.4 gallons per minute (GPM) for operating pressures per square inch (PSI) from 15 to 1500.


According to the bulletin, the metal Rex spray nozzles are available in 13 different corrosion proof and standard metals.

The bulletin lists the benefits of Rex spray nozzles, including its non-clogging design, simple one step installation, and its precision pattern which cuts liquid usage by up to 80%. Every nozzle is tested under actual operating conditions before delivery, according to the brochure.

Rex spray nozzles are made in Milwaukee, WI and sold through distributors worldwide. The product operation also makes a complete line of belt conveyor idlers for bulk material handling.

For more information contact: Rexnord, Joe Valitchka, Product Manager, (414) 643-2168.

Please circle No. 273 on your Reader Service Card



New Catalog Features Thermoplastic Controls for Corrosive and Ultra-Pure Liquids

 Plast-O-Matic Valves, Inc., announces publication of its new Digest Catalog 20 with thermoplastic products for controlling corrosive or high purity liquids.

This new two-color catalog illustrates and describes the Plast-O-Matic line of check valves, vacuum breakers, pressure relief valves, pressure regulators, gauge guards, flow and level indicators, basket strainers, metering pumps, air and solenoid shutoff valves, diverter valves, flow control valves, manual, electrically and pneumatically actuated ball valves.

Included are the new Series SCKF & SCKR wafer design swing check valves, and the recently introduced Plast-O-Pure® Connectors for piping systems.

The catalog also explains the patented Fail Dry® safety design feature which provides early warning of a potential problem.

For a copy of Digest Catalog 20, contact Plast-O-Matic Valves, Inc., 430 Route 46, Totowa, New Jersey 07512. (201) 256-3000.

> Please circle No. 274 on your Reader Service Card

Dependable Water Supply in Subzero Weather

A steady supply of livestock water in the coldest weather, as well as running for home use, is maintained with new In-Pipe Heating Cable. Information and specifications for the system which uses a heating cable inside the water pipe, are detailed in this recent brochure. Water pipes protected in this manner do not need to be buried, even in the coldest area. To receive a copy of the literature, write: IPHC, Pyrotenax USA, Inc., 6501 Basile Rowe, East Syracuse, NY 13057.

> Piease circle No. 275 on your Reader Service Card

262



Zantel Instruments Introduces TANK MANAGER 305

 Zantel Instruments proudly announces the release of their new product line - TANK MAN-AGER 305. It is an automatic system for monitoring level, temperature and other characteristics of tank stored liquids.

TANK MANAGER 305 has several features that make it unique. All system data is easy to see on a large display instead of just a number in red lights. Ten minute readings for all sensors are saved for 24 hours. All data is power failure safe. The sensors are very accurate, stable and never require recalibration. The density of the liquid being measured is easily changed with a few keystrokes so level measurement accuracy is better than 1 in 1,000 gallons. As may as 32 Tank Manager 305 controllers can be interconnected on a network and can be monitored or further controlled by any computer.

The system comes with two digital output ports for running low level devices and can have up to three optional relay boards installed. Each relay board has eight double pole double throw FORM C contants to control at least eight devices. Both high and low setpoints can be defined for each sensor. Reaching any setpoint can cause the digital and relay channels to be activated and, with the modem option cause emergency phone numbers to be automatically called.

Zantel Instruments, a partnership between Zantel, Inc., a Louisiana corporation and Caldwell Systems Corporation, a California corporation, was formed specifically to bring state of the art solutions to the liquid storage and processing market. The four top managers of Zantel have over 100 years of experience in engineering management, production and marketing.

Zantel's strategy is to define liquid related industry problems and provide solutions that solve the problems with straight forward, easy to use and economical products. TANK MANAGER 305 is a perfect example. The Foods Division of Zantel is continuing with the stringent testing and introduction of follow on products in the TANK Manager 305 product line. The Petro-Chemical Division of Zantel will soon be announcing its MUST product line. The MUST system will exceed all EPA requirements for the monitoring of underground storage tanks.

For more information, contact: Geoffrey Archibald, Zantel Instruments, 12925 Alcosta Blvd, Suite 8, PO Box 617, San Ramon, CA 94583. 415-866-0899.

Please circle No. 276 on your Reader Service Card

Temperature Alarm System

 Odessa Engineering has introduced a cost effective Temperature Alarming System for Dairy Product Processors, Institutions and Manufacturers. The microcomputer based system monitors temperatures of refrigeration units or incubators containing items that may spoil if critical temperature ranges are not maintained. The temperature sensors may be wired a distance of up to 1500 feet from the central system. The unit contains a battery and charger capable of sustaining system operation for more than 10 hours. For more information contact: Odessa Engineering, PO Box 26537, Austin, TX 78755. (512) 251-5543.

> Please circle No. 277 on your Reader Service Card



Mars Air Doors Provide Complete Protection Against Air Pollution, Dust, Dirt Fumes and Insects

 Using a powerful internal blower, when mounted over all types of doorways, the Mars Air Doors direct a stream of high velocity air downward to the floorline. Mars Air Doors create an invisible barrier to air pollutants, dust, dirt, fumes and insects. They provide significant energy savings as the air curtain destratifies warm ceiling air in winter weather and at the same time prevents heated air from escaping. Also, when installed on the "clean" side of an area, Mars Air Doors simultaneously perform many of the aforementioned functions.

Installation of a Mars Air Door allows personnel and material to pass freely from one area to another with an unobstructed view while desired temperatures are maintained.

Easy-to-install, over 60 heated and unheated models are available. All are designed and engineered to comply with and exceed the highest safety code standards of all recognized testing laboratories. Mars Air Doors comply with USDA regulations and are approved by the National Sanitation Foundation.

For further information, contact Mel Liner, National Sales Manager, Mars Air Doors, 14716 South Broadway, Gardena, CA 90248 (213) 770-1555.

> Please circle No. 278 on your Reader Service Card



3D Instruments, Inc.

 3D Instruments, Inc. of Huntington Beach, California is pleased to announce the simplicity, accuracy and reliability of 3D Instruments' Direct Drive Design precision pressure gauge is now available in stainless steel with sanitary seal connections. No gears or levers, means fewer problems, reduced maintenance and calibration costs.

The one piece design with integral seal will provide long life even with pulsation and vibration and meets 3A sanitary requirements of the Food, Beverage and Pharmaceutical Industries.

For more information, contact: 3D Instruments, Inc., 15542 Chemical Lane, Huntington Beach, CA 92649 (714) 894-5351.

> Please circle No. 279 on your Reader Service Card



Sweet Corn Products Co.

 Sweet corn grown to maturity and processed in Knox County, Nebraska, is the base for a new rodenticide now available from Sweet Corn Products Company. The natural sugars in sweet com greatly enhance bait acceptance, according to corn farmer Ray Lush, president of the new firm. This ends the universal problem of unpalatability in rat and mouse baits. New TRAP-N-A-SAKTM recorded an extremely high acceptability factor in the EPA'S's Efficacy Test. And rats, according to Ray, are extremely finicky eaters!

Active ingredient is Diphacinone. Packaged 50 three-ounce throw packs in heavy plastic pail. For more information: TRAP-N-A-SAK, Box 487, Bloomfield, NE 68718. (402) 373-2460

> Please circle No. 280 on your Reader Service Card

Disposable Devices Facilitate Quality Control Testing

 Millipore Samplers and Swab Test Kits have been designed to facilitate quality control testing in hospital and research laboratories, food and beverage manufacturing facilities, cleanrooms, and other critical locations.

Millipore Samplers, disposable "dip-stick" devices, are instrumental in testing a variety of raw materials, including make-up water and sugars and syrups used in food and beverage manufacturing. The addition of a swab in sterile buffer allows you to use these products together for surface sanitation testing. This will help you to measure the effectiveness of your sanitation efforts and concentrate on areas requiring special attention.

For more information, call Millipore at 800-225-1380 (in Massachusetts, 617-275-9200) or write Millipore Corp., 80 Ashby Rd., Bedford, MA 01730.

> Please circle No. 281 on your Reader Service Card

Helios Research Video Demonstrates Rotary Jet Cleaning Capabilities

• Helios Research Corporation has produced a video to demonstrate the power with which its HelioJET[™] system can drive Gamajet® rotary rank cleaning systems.

Each Helios sales representative has copies of the short three minute video, and the company is scheduling showing in chemical, food and other processing plants in which cleanliness and sanitation are major concerns.

The video dramatically demonstrates the pressure with which the Gamajet operates unrestricted. Instead of being bound by tank walls, the video was made outdoors, in the open, and the jet stream can be seen shooting as high as a giant tree behind the system, and digging a trench into the ground as it rotates toward the camera. The viewer is then asked to imagine this powerful stream impinging on even the toughest to clean materials inside reactor, storage and transportation vessels.

Using a cutaway, the video illustrates how inplant steam and cold water pass through venturitype orifices inside the patented HelioPAC[™] and emerge as high pressure hot water. The Helio-PAC, which has no moving parts, is nearly 100 percent efficient without the need for electric motors, mechanical pumps or conventional heat exchangers.

For information or to schedule a showing of the video, contact Lee Nicodemus, Helios Research Corp., 38 Dakin St., Mumford, NY 14511. (716) 538-6825.



High Temperature, Chemically Resistant Teflon® Sight Gauges Are Ideal for Monitoring Problem Sanitary Applications

 A new translucent white Teflon® sanitary sight gauge from Sani-Tech is ideal for use in monitoring problem applications where extreme heat or cryogenic temperatures, corrosives and abrasives are a factor.

The non-aging, chemically inert, non-stick, dielectric Sani-Tech sight gauges offer stress, crack and shatter proof resistance in a smooth bacteria-free transition section compatible with food, beverage, pharmaceutical, laboratory and medical applications.

Sani-Tech FEP sight gauges meet FDA, USDA, Pharmacopeia XXI Class VI standards.


Sani-tech sight gauges are available with 1/2" to 4" I.D. 316 stainless steel ends in Tri-Clamp®, I-Line® and 150 ANSI flanges in lengths up to 10 feet.

Sani-Tech sight gauges are cleaned by CIP or COP processes and are autoclavable.

For more information, contact Sani-Tech, Box 1010, Andover, NJ 07821 (201) 579-1313.

Please circle No. 282 on your Reader Service Card

This publication is available in microform.



University Microfilms International reproduces this publication in microform: microfiche and 16mm or 35mm film. For information about this publication or any of the more than 13,000 titles we offer, complete and mail the coupon to: University Microfilms International, 300 N. Zeeb Road, Ann Arbor, MI 48106. Call us toll-free for an immediate response: 800-521-3044. Or call collect in Michigan, Alaska and Hawaii; 313-761-4700.

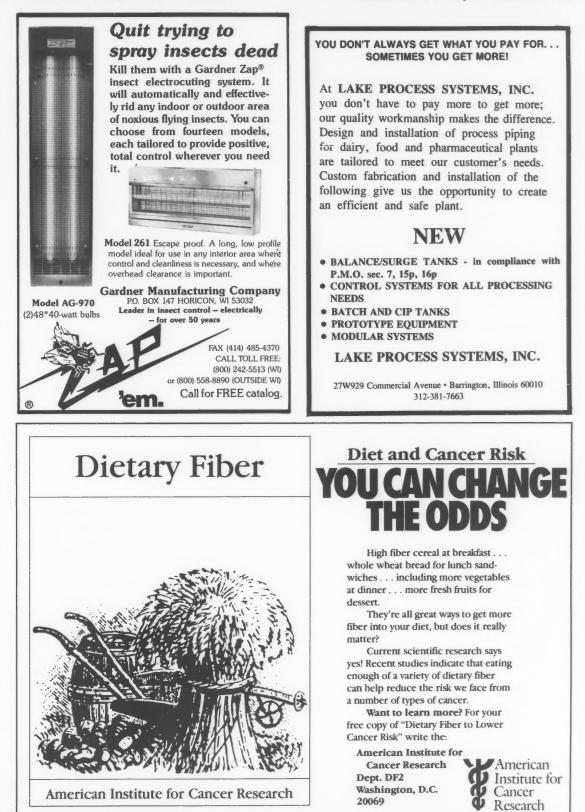
Please send information about these titles:

Name				
Company/Institution				
Address				
Cily				
State	Zip	_		
Phone ()				

Microfilms

University

International



DAIRY AND FOOD SANITATION/ MAY 1988

265

Food and Environmental Hazards to Health

Reduce Your Risk of Lead Poisoning

To reduce the risk of lead poisoning from ceramic dinnerware, experts advise:

•Avoid use of ceramic ware for storing food. Instead, use glass or plastic containers to store foods, especially those foods with a high acid content, such as orange, tomato and other fruit juices, wine, tomato sauces, and vinegar. Acid in the food can increase the amount of lead released into the food.

•Beware of products purchased in other countries. The safety of dinnerware can vary from country to country. If you're unsure about whether products meet safety standards, it may be wise t avoid the purchase - or, don't use them with foods.

•Don't use antiques or collectibles to hold food or beverages. Items bought are garage sales, craft shows, antiques shops, flea markets, rummage sales and other such places, along with family heirlooms, may have been made years before federal standards were imposed. Hence, using such items to hold food or beverages is not generally recommended.

•Be cautious of ceramic items made by amateurs or hobbyists. Glazes that are safe can be obtained by hobbyists, but there's no way of knowing if proper techniques and equipment were used to apply them. The safest course is to use such items for display purposes only.

These tips, say FDA officials, are intended as general guidelines. The fact remains there is no way of knowing for sure whether a piece is safe without having it tested. If you want further assurance, ceramic ware can be tested by a qualified commercial laboratory, though it may be expensive. Consult you local health department or the telephone book for laboratories in your area.

Mystery Poisonings Traced to Lead in Cups, Glasses

Two incidents in recent years-both involving married couples who consumed excessive amounts of lead from products that did not meet federal standards - illustrate some of the potential hazards from ceramic products made with glazes containing lead.

* * * *

In Olympia, Washington, Patricia and James Apperson drank fruit juice, wine, milk and soda from a set of black and gold decorated tumblers and cocktail glasses that Mrs. Apperson had bought for her mother in a Portland, Oregon, department store more than 40 years ago. Widely sold at the time, the glasses, bear the name "Fred Press" on them. When Mrs. Apperson's mother entered a nursing home in early 1986, the couple took the glasses back to Olympia, used them almost daily, and washed them regularly in their dishwasher. Within a few months both were complaining of flu-like symptoms. By August, Mr. Apperson was hospitalized with what his doctors at first thought was a ulcer. He returned home, soon suffered acute abdominal pain, and reentered the hospital, where he was operated on last August 15 for a gangrenous gallbladder. At about the same time, Mrs. Apperson was suffering from severe stomach pains. When blood tests disclosed both were anemic, their doctors ordered new tests.

Blood tests disclosed that Mr. Apperson's lead level was a high as 125 micrograms per deciliter of blood - almost 2 1/ 2 times above what would be considered dangerous to an industrially exposed worker. Anything over 100 micrograms per deciliter is considered a medical emergency. Mrs. Apperson's blood level was 118 micrograms. Mrs. Apperson said his blood lead level was probably much higher at one time, but dropped because of blood transfusions that he received just before his gallbladder was removed.

Finding the contaminating source became the task of a state industrial hygienist. He checked the Apperson's home for lead paint, their tap water for lead from lead solder in the pipes, and their kitchen utensils. When he noticed that the black and gold glasses had a chalky appearance, he rubbed his finger along the inside. There was a distinct gray smudge. It was determined that frequent use of the glasses and regular cleaning with dishwasher detergents had accelerated the release of lead from the old glasses.

Although his wife is almost fully recovered, Mr. Apperson says he continues to suffer from fatigue, headaches, a skin condition, and other effects. He remains under a doctor's care.

* * * *

Donald M. Wallace and his wife France used their terra cotta mugs almost daily. The Seattle couple each drank eight to ten cups of coffee a day, and after almost three years, it almost killed them. Both were consuming lead that was leaching in excessive amounts from the poorly made cups that they had purchased in Italy in 1977. The Wallaces grew sicker and sicker, and their doctors were unable to correctly diagnose their illness.

Mr. Wallace lost 35 pounds, had trouble sleeping, became increasingly irritable and impatient, and had sharp pains in his wrists. He underwent two operations for carpal tunnel syndrome, a painful wrist disorder that he, in fact, didn't have. Mrs. Wallace's doctors at first thought she had the flu, then said it was porphyria, a rare, incurable metabolic disorder. Her body ached, and she was dehydrated and anemic. Her condition was worsening, and her doctors feared she would die.

Mr. Wallace, though ailing, desperately searched through medical books and journals and discovered that most lead poisoning victims were anemic and that its victims had symptoms similar to those of porphyria. He insisted on tests to measure blood lead levels, although his doctors were con't. on p. 267

Letter to the Editor

Dear Editor:

We were pleased to see our article entitled "Safety Considerations for New Generation Refrigerated Foods" in the January issue of *Dairy and Food Sanitation*. We were very disappointed, however, to see that the committee member's names and affiliations were omitted. We feel that these names strengthen the credibility of the paper and the the individuals of this group deserve credit for the time and effort expended in developing this document. We hope you can acknowledge this group by printing a note in an upcoming issue listing the group's members along with the name of the article.

Thank you for your consideration in this matter.

Sincerely, Jenny Scott Manager, Microbiology Division National Food Processors Assoc.

Safety Considerations for New Generation Refrigerated Foods

Refrigerated Foods and Microbiological Criteria Committee of the National Food Processors Association

Comittee members or alternates contributing to this paper: Richard V. Lechowich (Chairman), General Foods Corporation (currently with ABC Research); V. N. Scott (Cosecretary), National Food Processors Association; Dane Bernard (Co-secretary), National Food Processors Association; Daniel G. Brown, Geo. A Hormel & Co.; Gene Clyde, Westreco, Inc.; Donald A. Corlett, Del Monte USA; Forrest Dryden, Geo. A Hormel Co.; John Y. Humber, Kraft, Inc.; Lloyd R. Hontz, National Food Processors Association; J. E. Kennedy, Jr., American Home Foods; Lloyd Moberg, General Mills, Inc.; Robert Otto, Heinz, USA; Les Smoot, Ralston Purina; William Sperber, The Pillsbury Company; William Sveum, the Dial Corporation; George Tharrington, Beatrice/ Hunt-Wesson; Don Zink, The Campbell Soup Company.

Food & Environmental

Con'l. from p. 266

skeptical. But Mr. Wallace persisted, the test were done, and they confirmed that he and his wife were victims of acute lead poisoning.

Later, on his own, Wallace, a retired Air Force lieutenant colonel, had numerous household items tested, including the coffee mugs. "They were the one common item that Fran and I used regularly, but not our son Todd (whose blood tested normal)," Wallace said. The mugs were releasing 400 times more lead than FDA permitted. Since his and his wife's recovery, Wallace, now an industrial hygienist, has used his

Dear Editor:

An article appearing in the *New England Journal of Medicine*, October 24, 1985, p. 1092 is of particular interest. The doctors publishing that letter disagree with your report that *Toxoplasma gondii* is destroyed at 158 degrees F. It reports that an internal temperature of 176 degrees F is required for Twenty (20) minutes to destory *Toxoplasma gondii*.

This report indicates that its not possible for one to eliminate *Toxoplasma gondii* by the normal cooking process. It's not *undercooking*, its the presence of the organism and the temperatures that are either not reached at all or not maintained long enough that cause illness.

Since an estimated six (6) percent of all hamburger may be contaminated by pork during grinding, many people who eat cooked *EVEN WELL DONE*, ground beef may also risk picking the *T. gondii* infection.

LAW OFFICES OF RAYMOND A. NOVELL

SINCERELY, RAYMOND A. NOVELL

(Anyone interested in copy of the article in its entirety from the New England Journal of Medicine, please write IAMFES, PO Box 701, Ames, IA 50010 or call (515) 232-6688 - 800-525-5223 (outside of Iowa).)

own money to buy and test a wide assortment of ceramic food ware. Products in violation were reported to FDA, resulting in major recalls of pottery from Spain and Italy by two large distributors in 1986.

Although their blood lead levels have since stabilized, Wallace and his wife are still concerned over possible longterm effects from the "burden of lead" that remains in their bodies. After it is consumed, lead moves out of the blood and can settle in the bones and organs for as long as 30 years. FDA Consumer July-August 1987.

DAIRY AND FOOD SANITATION/ MAY 1988 267

Affiliate Newsletter

GAFES Holds 2nd Annual Meeting

On February 19, 1988, the Georgia Association of Food and Environmental Sanitarians held their 2nd annual meeting at the Russell Research Center in Athens, Georgia. The theme to this meeting was "Current Sanitation Problems In The Foodservice Industry." Approximately 50 persons attended including a number of food and microbiology students from the Unviversity of Georgia.

The meeting featured several speakers from a variety of foodservice industries who discussed various problems which are unique to their respective industries. During the business meeting, the following officers were elected:

President - Dr. John Green, USDA, Athens

Vice-President - Dr. Robert E. Brackett, University of Georgia

Secretary - Steven P. Petrides, DeKalb County Health Department, Clarkston

Treasurer - James C. Camp, Food Food Technology, Douglasville

The GAFES organization looks forward to its 'sophomore' year of existence. With continued fine leadership and participation, the successfull first year shall serve as a model for many great years to come.



<u>Changing of the Guard.</u> Stan Skelskie (left), outgoing president of GAFES congratulates Dr. John Green (right), the 1988 President-Elect.



David Hitson of Southern Ice Cream Specialties speaks on sanitation problems in the dairy industry during the 2nd GAFES annual meeting.

Affiliate Calendar

1988

May 26, CONNECTICUT ASSOCIATION OF DAIRY AND FOOD SANITARIANS, INC. will hold it's annual meeting. For additional information, contact: Dr. Lester Hankin, The Conn. Agric. Exper. Station, PO Box 1106, New Haven, CT 06504, (203) 789-7219.

June 6-8, TEXAS ASSOCIATON OF MILK, FOOD & ENVIRON-MENTAL SANTARIANS ANNUAL MEETING will be held at the Howard Johnson Plaza-South, Austin, TX. For more information, contact: Janie Park, TAMFES, PO Box 2363, Cedar Park, TX 78613-2363, (512) 458-7281.

September 26-28, INDIANA ENVIRONMENTAL HEALTH ASSO-CIATION, INC., annual fall meeting will be held at the Hilton in Fort Wayne, IN. The contact person is Rosemarie Hansell, Marion Co. Health Dept., 222 East Ohio St., Indianapolis, IN 46204, (317) 633-9682.

September 27-29, NEW YORK STATE ASSOCIATION OF MILK AND FOOD SANTARIANS annual meeting will be held at Sheraton Inn-Binghamton at Sarbro Square, One Sarbro Square, Binghamton, NY. For more information, contact: Paul Dersam, 27 Sullivan Rd, Alden, NY 14004, (716)937-3432.

September 29-30, SOUTH DAKOTA STATE DAIRY ASSOCIA-TION will hold it annual convention at the Holiday Inn, Brookings, SD. For additional information, contact: Shirley W. Seas, Dairy Science Dept., SD State University, Brookings, SD 57007, (605)688-5480.

October 18-19, CALIFORNIA ASSOCIATION OF DAIRY AND MILK SANITARIANS CONFERENCE, to be held at the Concord Hilton Hotel, Concord, CA. For more information, contact: Jack Coppes, Executive Secretary, PO Box 9234, Whittier, CA 90608, (213) 699-4313.



Dr. John Green fields questions from the audience during the 'panel discussion' segment of the GAFES annual meeting.

Synopsis of Papers for the 75th Annual Meeting

The Significance of Aerial Microbiota on the Quality of Dairy Products, Katalin Rossmoore, Paul Johnson, Cheryl Kovach, Diversey Wyandotte Corporation, 1532 Biddle Avenue, Wyandotte, Michigan 48192.

Air sampling was carried out with Centrifugal Air Sampler at an air intake of 40L/min. Selective media were used for the enumeration of airborne bacteria and fungi. Samples were taken at several locations in dairy plants (loading docks, pre and post pasteurization areas, including fillers, drains, Samples were taken before and after CIP procedures, and environmental surface sanitizing. Dominant isolates were identified. Pseudomonas, Serratia, Klebsiella, Sarcina, Micrococcus, Staphylococcus, Fusarium, Aspergillus, Rhisopus, Penicillium, Chladosporium, Candida, Kluyveromyces, Rhodotorula. Saccharomyces were the most frequently isolated species. The level of contamination varied between 10-15,000 CFU/M3 air. The highest was found near air movement sites, fillers, fans, blowers, drains, reclaim rooms and staging area. Fungi contamination of dairy products (cheese) could be related to air contamination, psychrotrophic gram negatives and psychrotrophic gram positives were related to pasteurized milk spoilage.

Survival and Growth of Aeromonas hydrophila, Vibrio parahaemolyticus, and Staphylococcus aureus on Cooked Mince and Surimis Made from Atlantic Pollock, Steven G. Ingham* and Norman N. Potter, Department of Food Science, Stocking Hall, Cornell University, Ithaca, New York 14850.

The present study was undertaken to determine if compositional differences in mince, salt-added surimi, and low-salt surimi prepared from Atlantic pollock affected the growth of Aeromonas hydrophila, Vibrio parahaemolyticus, and Staphylococcus aureus on these products in the cooked state. Samples were steamed, cooled, and inoculated. Samples inoculated with A. hydrophila were stored at 5, 13, and 25°C; all others were stored at 5 and 25°C. A. hydrophila grew well on the mince and low-salt surimi but not on the salt-added surimi at all three temperatures. V. parahaemolyticus counts decreased slightly on all three products during storage at 5°C. At 25°C V. parahaemolyticus counts initially decreased on all three products but then rose at least 10²MPN/g on the mince and salt-added surimi. Counts on the low-salt surimi rose < 10¹. S. aureus counts did not increase on any of the products stored at 5°C. During storage at 25°C. S. aureus counts were always slightly higher on the surimis than on the mince, with highest counts on the low-salt surimi. Compositional differences had a major effect upon the growth of A. hydrophila on mince, salt-added surimi, and low salt surimi. Effects upon the growth of V. parahaemolyticus and S. aureus were slight.

HACCP Analysis of Convenience Store Operations: Microbial Evaluation of Roast Beef Sandwiches, *Nancy L. Burch - Central Michigan University, 200 C Wightman Hall, Mt. Pleasant, MI 48853; Carol A. Sawyer, PhD - Michigan State University.

Processing of roast beef sandwiches was evaluated for potential microbial hazards in nine convenience stores (c-stores) in the Landsing, Michigan area. Evaluation consisted of a modified Hazard Analysis Critical Control Point (HACCP) approach in which processing methods in six c-stores were observed. Time-temperature relationships during sandwich production were recorded at six cstores. Sandiwch samples were obtained immediately after production at six c-stores and three days later from all nine c-stores for microbiological analysis. The mean log of colony forming units (CFU)/g for Total Plate Counts in roast beef immediately following processing was 6.04 and after 3 days of refrigeration (1 to 5°C) in the store, was 8.39. Presumptive counts for S. aureus were isolated in 61% of the samples but never exceeded 4 as the mean log of CFU/ g. Methods to optimize microbiological quality of roast beef sandwiches were identified as time-temperature control and personnel training.

Biomonitoring of Waste Effluents - An Overview For Environmental Sanitarians, Homer C. Emery, R. S., Ph.D. - Box 1832, Frederick, MD 21701, U.S. Army Biomedical Research and Development Laboratory, Fort Detrick, Frederick, MD 21701-5010

Test methods for monitoring the quality of wastewater effluents have drastically changed in the last twenty-five years. During the early 70's the major focus of testing and monitoring of waste effluents from municipal pollution control facilities was on oxygen demand and eutrophying characteristics. As new and increased numbers of chemical substances have been identified in wastewaters increased emphasis has been placed on biological monitoring for evaluating toxic effects.

In 1984, the Environmental Protection Agency issued a national policy calling for the biological monitoring of wastewater effluents to assess toxic effects on aquatic organisms. As more state water authorities adopt EPA recommendations for effluent toxicity testing, local sanitarians will need to have a greater knowledge of techniques and terminology related to biomonitoring. This presentation will provide an overview of the terminology and techniques currently used in biomonitoring. In addition aquatic toxicology research activities that may have future applications in biomonitoring will be presented.

IAMFES Affiliate Officers

ALBERTA ASSOCIATION OF MILK, FOOD
AND ENVIRONMENTAL SANITARIANS
Pres., James Steele Edmonton
Past Pres., Stan Schurman Sherwood Park
Pres. Elect, Ron Pillidge Stony Plain Sec'y., Dan Campbell Edmonton
Treas., Tom Lampman
Directors:
Karem Emde Edmonton
Jim Eisen Edmonton
Kevin McLeod Vegreville Mall sll correspondence to:
Dan Campbell
Quality Control Supervisor
Lucerne Food Limited
11135 - 151 Street
Edmonton, Alberta, Canada 403-451-0817
CALIFORNIA ASSOCIATION OF DAIRY AND MILK SANITARIANS
Pres., Austin Olinger, Mulligan Sales Inc., 2525
Wildrose Ln., Upland, CA 91786
1st Vice Pres., Willard L. Howder Martinez 2nd Vice Pres., Ralph Smith Tulare
Recording Sec'y., Joe Miranda . Los Angeles
Sec'y. Treas., Richard Harrell Los Angeles
Past Pres., Bill Bordessa Merced
Mall sll correspondence to: Richard C. Harrell
CADMS Executive Sec.
1554 West 120th St.
Los Angeles, CA 90047
213-757-9719
CONNECTICUT ASSOCIATION OF DAIRY &
FOOD SANITARIANS, INC.
Pres., Edward Ronan West Haven
Past Pres., Nicholas Marcelletti Hartford
Vice Pres., Dr. Ben Cosenza Sec'y., Donald Shields
Treas., William Peckham
Board of Governors:
Dr. Benjamin Cosenza Dr. Jesse Tucker
George Norman Philip Vozzola
William Geenty Lucy Bassett
Dr. Lester Hankin Henry Fournier David Herrington J. Frank Martin
David Herrington J. Frank Martin C. Rodney Banks John Karolus
Paul Danilowicz
MsII correspondence to:
Dr. Lester Hankin
The Conn. Agric. Exper. Sta. PO Box 1106
New Haven, CT 06504
203-789-7219
FLORIDA ASSOCIATION OF MILK, FOOD AND
ENVIRONMENTAL SANITARIANS, INC.
Pres., Dr. Oliver W. Kaufmann Bradenton
Past Pres., R. F. Jolley Bradenton
Pres. Elect, Ron H. Schmidt Gainesville Sec'y. Treas., Franklin Barber New Smyrna
Board:
Jeanie Cromartie
Marian Ryan
Deborah Portuese
Kenneth Crothers Kevin Quinn
Mail all correspondence to:
Dr. Frank Barber
20 Stymie Ln. New Smyrna, FL 32069
904-428-1628
270

GEORGIA ASSOCIATION OF FOOD AND ENVIRONMENTAL SANITARIANS

Pres., Dr. John Green	Athens
Vice Pres., Dr. Robert	Brackett Experiment
Past Pres., Stan Stels	kie Atlanta
Sec'y., Steven P. Petri	des Clarkston
Treas., James C. Cam	p Douglasville

Mail all correspondence to:

Steven P. Petrides

3651 Market St.

Clarkston, GA 30021 404 202 1070

IDAHO ENVIRONMENTAL HEALTH ASSOCIATION							
	Nancy ID 8370	Bowser,	1455	North	Orchard,		
Pres. Sec'y.	Elect, B Treas., .	rian Dixor Jaren Tolm condence	nan	St	. Anthony		

Jaren Tolman

Rt. 3, Box 293 Burley, ID 83318 208-678-1218

ILLINOIS MILK, FOOD AND ENVIRONMENTAL SANITARIANS

Pres., Robert Crombie, The Crombie Co., 521 Cowles Ave., Joliet, IL 60435 Past Pres., Ken Anderson Northfield Pres. Elect, Joe Byrnes Glenview 1st Vice Pres., Phil Hermsen .. Schaumbrug 2nd Vice Pres., Terry Mitchell Oakbrook Sec'y. Treas., Clem Honer Glen Ellyn Mail sil correspondence to: Clem J. Honer 1 S. 760 Kenilworth Ave. Glen Ellyn, IL 60137 312-693-3200 INDIANA ENVIRONMENTAL HEALTH **ASSOCIATION INC.** Pres., Gary Rogers Indianapolis Pres. Elect, Rosemarie Hansell .. Indianapolis Vice Pres., Larry Beddow Terre Haute Treasurer, LeRoy Crees Terre Haute Secretary, Margaret Voyles Indianapolis Past Pres., Dave Holder Elberfeld Mail all correspondence to: Indiana Environmental Health Assoc. Attn: Tammy Barrett Indiana State Board of Health 1330 W. Michigan Street Indianapolis, IN 46206 317-633-0173 IOWA ASSOCIATION OF MILK, FOOD AND ENVIRONMENTAL SANITARIANS, INC. Pres., John Hill Zearing Pres. Elect, Jim Murphy West Union 1st Vice Pres., Roger Lenius Waverly 2nd Vice Pres., Gary Schall Sec'y. Treas., Dale R. Cooper ... Manchester

Past Pres., Wilbur Nelson Independence

KANSAS ASSOCIATION OF SANITARIANS

Pres., Mary May Topeka

Past Pres., Loren Brock Mission

Mail all correspondence to:

Manchester, IA 52057 319-927-3212

Dale Cooper Box 69

1st Vice Pres., Clarence Daggett Eldorado 2nd Vice Pres., Nancy Short Sec'y. Treas., John M. Davis Wichita Mail sil correspondence to: John M. Davis Wichita - Sedgewick Co. Dept. of Comm. Health 1900 E. 9th Wichita, KS 67214 316-268-8351 KENTUCKY ASSOCIATION OF MILK, FOOD & ENVIRONMENTAL SANITARIANS, INC. Directors: Region I Max Weaver Wiliam Montgomery Kenny Yeager Joseph Schureck

Pres., Dale Marcum	Richmond
Pres. Elect, Porter Bailey	Rockfield
Vice Pres., Edsel Moore .	Frankfort
Sec'y., Gary Coleman	Pikeville
Treas., Brenda Ward	Frankfort

Region II Region III Ross Stratton Region IV D. S. Hughes Region V David Atkinson William Murphy Brenda Ward Region VI Berford Turner Region VII Gary Coleman Mail all correspondence to:

Brenda Ward 275 E. Main St. Frankfort, KY 40601 502-564-4856

MICHIGAN ENVIRONMENTAL HEALTH ASSOCIATION					
Pres., Jim Draze Pres. Elect, John Gohlke Sec'y., Joseph Hibberd Treas., Debra VandeBunte Past Pres., Guy Estep	Lansing Lansing Holland				
Directors: David Gregg Roger Stroh Herb Zinser	Michelle Parker Patrick Donovan Ronald Holben				
MsII sII correspondence to: Joseph Hibberd Michigan Dept. of Public Health P.O. Box 30035 Lansing, MI 48909					
MINNESOTA SANIT ASSOCIATION					
Pres., Steve Watrin, Land C	Lakes, Rt. 2, Box				

F	res., Steve Watrin, Land O'Lakes, Rt. 2, Box
2	29, Mora, MN 55051
F	Past Pres., William Coleman St. Paul
۱	/Ice Pres., Michael Krim St. Paul
	Sec'y. Treas., Roy Ginn St. Paul
	Asil sil correspondence to:
F	Roy Ginn
۵	Dairy Quality Inst.
2	353 N. Rice St., Suite 110
5	St. Paul, MN 55113
e	12-484-7269

MISSISSIPPI ASSOCIATION OF SANITARIANS, INC.

Pres., Don Stewart Tupelo Pres. Elect, Homer Smith Jackson 1st Vice Pres., Ralph Turnbo Sec'y., Greg Geno Treas., Paul Rankin

Mall all correspondence to:

Greg Geno Prentiss Co. Health Dept. P.O. Box 386 Booneville, MS 38829

MISSOURI MILK, FCOD AND ENVIRONMEN-TAL HEALTH ASSOCIATION

Pres., Doug Dodson St. Louis Pres. Elect, Grace Steinke Sunset Hills Vice Pres., Greg Fast Jefferson City Treas., John G. Norris Jefferson City

Mall all correspondence to: John Norris Division Health Box 570 Jefferson City, MO 65101 314-751-3696

NEW YORK STATE ASSOCIATION OF MILK AND FOOD SANITARIANS

Pres., Robert J. Gales, NYS Dept. of Ag & Mkts, Box 641, Hancock, NY 13783 Pres. Elect, John A. Baxter Canajoharie Past Pres., Gaylord B. Smith ... Schenectady Cornell Coord., David Bandler Ithaca

Mail all correspondence to: Paul Dersam 27 Sullivan Rd. Alden, NY 14004 716-937-3432

NORTH DAKOTA ENVIRONMENTAL HEALTH ASSOCIATION

Pres., Donna Beeker, 1st District Health Unit, Minot, ND 58701 1st Vice Pres., Allan Sayler Bismarck

2nd Vice Pres., Dan Mattern Bismarck Past Pres., Robert Hennes Bismarck Secy., Peri Dura, State Dept. of Health & Consolidated Labs, 1220 Missouri Ave., P.O. Box 5520, Bismarck, ND 58502-5520

Mail all correspondence to:

Peri Dura State Dept. of Health & Consolidated Labs 1220 Missouri Ave. P.O. Box 5520 Bismarck, ND 58502-5520 701-224-2382

OHIO ASSOCIATION OF MILK, FOOD AND ENVIRONMENTAL SANITARIANS

Pres., Hermine Willey Vice Pres., Dr. Robt. Strong Cincinnati Past Pres., Harold F. Stone Kent Sec'y. Tress., Donald L. Barrett. Reynoldsburg Intl. Advisor, Harry Haverland Cincinnati

Mail all correspondence to:

Donald L. Barrett 6727 Deepwood Ct. Reynoldsburg, OH 43068 614-222-6195

ONTARIO FOOD PROTECTION ASSOCIATION Pres., I. R. Patel Teeswater Vice Pres., Jack Willekes Mississauga Sec'y. Treas., Jerry Schramek Cambridge Past Pres., J. D. Cunningham Guelph Directors M. Brodsky Toronto J. Roth Niagra Falls B. Tiffin Waterloo P. Kwan Toronto R. Brown Harriston S. Bryks Rexdale Mail all correspondence to: Jerry Schramek Economics Laboratories 29 McKenzie St. Cambridge, Ontario N1R 4C9 Bus: (519) 824-4120 (3817) Res: (519) 824-1177 OREGON ASSOCIATION OF MILK, FOOD AND ENVIRONMENTAL SANITARIANS, INC. Pres., Al T. Rydmarck, 1165 North Locust, Canby, OB 97013 Vice Pres., Robert Williams Salem Sec'y Treas., Floyd W. Bodyfelt Corvallis Directors: Ron McKay Salem Robert Gerding Philomath Mail all correspondence to: Floyd Bodyfelt Wiegand Hall 240 Oregon State University Corvallis, OR 97331 503-754-3463 PENNSYLVANIA ASSOCIATION OF DAIRY SANITARIANS AND DAIRY LABORATORY ANALYSTS Pres., Gerald Shick Pres. Elect, Linda Knotwell Vice Pres., Lew Terrill

Vice Pres., Lew Terrill Sec'y., Audrey Throne Treas., Marie Goff

Assoc. Advisors: Stephen Spencer Sidney Barnard George W. Fouse

Mail all correspondence to: Audrey Hostetter Throne Hershey Choc. Co. 19 E. Chocolate Ave. Hershey, PA 17033

717-534-4031

SOUTH DAKOTA ENVIRONMENTAL HEALTH ASSOCIATION

Pres., Richard McEntaffer Pierre Pres. Elect, Elser Rye Aberdeen Sec'y. Treas., Dave Mickolas Pierre Past Pres., Morris Forsting Sioux Falls

Mail all correspondence to:

Dave Mickolos S.D. State Dept. of Health 523 E. Capitol Pierre, S.D. 57501 605-773-3141

TENNESSEE ASSOCIATION OF MILK, WATER AND FOOD PROTECTION

Pres., David Mayfield Pres. Elect, Charlotte Thornton Vice Pres., David Moss Sec'y. Treas., Dennis Lampley Archives, Ruth Fuqua Board Member at Large, Gill Murray

 Mail all correspondence to:

 Dennis Lampley
 Box 468-B

 Rt. #1
 Bon Aqua, TN 37025

TEXAS ASSOCIATION OF MILK, FOOD AND ENVIRONMENTAL PROTECTION

Pres., Wendell Littlefield Vice Pres., Ray McCoy Sec'y., Janie Park Past Pres., James Roberson

Mail all correspondence to: Janie Park IAMFES P.O. Box 2363 Cedar Park, TX 78613-2363 512-458-7281

VIRGINIA ASSOCIATION OF SANITARIANS AND DAIRY FIELDMEN

Pres., Charles Maddox 1st Vice Pres., James Stump 2nd Vice Pres., James Tate Sec'y. Treas., W. J. Farley Past Pres., Donna Izac

Mail all correspondence to: Haney Hodges 1328 Biscayne Rd., NW Roanoke, VA 24019 703-362-8877

> WASHINGTON MILK SANITARIANS ASSOCIATION

Pres., Walt Mackin	Seattle
Pres. Elect, Bert Giberson	Seattle
Sec'v. Treas., Llovd Luedecke	Pullman

Mail all correspondence to:

Lloyd Luedecke NW 312 True St. Pullman, WA 99163 509-335-4016

WISCONSIN ASSOCIATION OF MILK AND FOOD SANITARIANS

Mail all correspondence to:

Neil M. Vassau PO Box 7883 Madison, WI 53707 608-267-3504

> WYOMING PUBLIC HEALTH SANITARIANS ASSOCIATION

Pres., Tyrone Welty, 1200 E. 3rd, Casper, WY 82604

Pres. Elect, Sandra Paimer	Cheyenne
Sec'y., Linda Stratton	Cheyenne
Treas., Abe Knapp	Casper
Past Pres., Gary Hickman	Cheyenne
Mail all correspondence to:	

Linda Stratton 2219 Carey Ave. Cheyenne, WY 82002

New Members

Arizona Woodrow Monte Arizona State Univ. Tempe

Celia L. Stoltz Frito Lay, Inc. Casa Grande

California Angeline Benjamin Pasta & Cheese, Inc. Montebello

Mike Bernier Haagen Dazs Tulare

Paul Blakey Lawrys Foods Covina

Sandy Brocker Quality Assurance Lab Los Angeles

Larrfy McCutcheon Tri Valley Growers Madera

Art Ottolini Royal Jersey, Inc. El Sobrante

Baird Rumiano Rumiano Cheese Crescent City

Donald Sakiyama QA Systems Hayward

Nick Sibilio San Fernando Creamery San Bernadino **D.R. Sortor** Pavels Yogurt Co. Oakland

Danny J. Tyndell Haagen Dazs Tulare

Florida Jim Diamatis Orange Park

Peter Hibbard General Mills Restaurants St. Petersburg

Georgia Ramona Battle Arby's Atlanta

Joan Kasprzycki-Strauss Serv-A-Portion Douglasville

Virginia O'Teary Georgia State Univ. Roswell

Nathan L. Stephens Gold Kist, Inc. Atlanta

Illinois

Max Brunell Kolb-Lena Cheese Co. Lena

Andy J. Matesi J.W. Allen & Co. Wheeling

Richard Rakowski Special Dairy Products Co. Chicago

Indiana

Fred Fox Banquet Milk Co., Inc. Indianapolis

Kenneth Leep Pleasant View Dairy Coop Highland

Paul Pabla Schenkels Dairy Huntington

Thomas Schmidt Miles, Inc. Elkhart

Iowa

Chuck Allen Prairie Farms Dairy, Inc. Des Moines

Kansas

Lisa F. Davis Pizza Hut, Inc. Wichita

Marla Webster Pottawatomie County Westmoreland

Kentucky

Mejie Renaud Chi-Chi's, Inc. Louisville

Emily Russell Winchester Farms Dairy Winchester

Theo. B. Terry III Lincoln Trail District Hlth Dept. Sonora

Michigan

Tom Carpenter Michigan Milk Producers Assoc. Constantine

Joseph D. Preece Diversey Corp. Grosse Ile

Minnesota Karen M. Chaussee Univ. of Minnesota Circle Pines

David Hettinga Land O'Lakes, Inc. Minneapolis

Tom Smith Sandoz Nutrition Minneapolis

Phillip E. Wyld Marigold Foods Farmington

New Jersey Paul Brindisi Welsh Farms Long Valley

Cleland Cochrane Welsh Farms Long Valley

Jerry C. Odenwelder Oakite Products, Inc. Berkely Heights

Nancy Rogers Rutgers Univ. Rivervale

New Mexico Joe Winkler Gallup *New York* Joe Dansky Yofarm Corp. Mount Vernon

John R. Mesmer, Jr. Mesmer Dairy Grand Island

Varick Stringham, Jr. North Atlantic Equipment Sales Wappingers Falls

Cary P. Tremble Crowley Foods, Inc. Binghamtom

Philip S. Wolff Cornell University Ithaca

North Carolina Lawrence Ferguson Pet Dairy Spartanburg

Thomas R. Ward Union Co. Hlth Dept. Monroe

North Dakota Allen McKay Lake Region Dist. Hlth Devils Lake

Ohio Ibraheem Alsheddy Columbus

Tom Kilchenman Go-Jo Industries, Inc. Cuyahoga Falls

Dave Peters Land O'Lakes, Inc. Kent Dawn Pustay West Chester

C. Sherman Toledo Hlth Dept. Lab Toledo

Lenny Smith Meadow Gold Dairy, Inc. New Bremen

John Vakaleris Nu Tek Foods, Inc. Wapakoneto

Oregon

Andy Gianopoulos Larsen Creamery, Inc. Oregon City

Melanie D. Kispert Sunshine Dairy Portland

Pennsylvania Marie H. Goff Johnstown

Dennis P. Kavanagh DER (CEC) Reading

Daniel E. Lafontaine Defense Personnel Support Ctr Philadelphia

Larry Maggio M. Maggio Co. Philadelphia

Jeff Maiatico Farmers Cheese, Inc. New Willmington

Dennis Shea WAWA Dairy Wawa

273

Nancy J. Worley Hershey Foods Corp. Hershey

South Dakota Glenn Adler Sioux Falls Hlth Dept. Sioux Falls

Tennessee

Matt Brothers The Pillsburg Co. Murfreesboro

Charlie Hilton Malone & Hyde, Inc. Nashville

Dennis Lampley Bon Aqua

Robert L. Ricker Pet, Inc. Greeneville

Texas

Frank Chase Texas A&M Creamery College Station

Sid Gaddis American Home Foods Fort Worth

Regina E. Tihfon Dean Foods Co. El Paso

Wisconsin

Arle Doell Krohn Dairy Products, Inc. Luxemburg

Gary Hopp Zim's Dairy Products Monroe Steve Schumann Hawthorne Mellody, Inc. Whitewater

Sylvan Sundby Beatrice Foods Menomonie

Wyoming Norasak Kalchayanand Univ. of Wyoming Laramie

Canada Richard Holley John Labatt Ltd. London, Ontario **Denmark Torben Lyster-Clausen** The Borden Co. A/S Esbjerg N

Italy

Eugenio Parente IMTAF, Univ. Basilicata Potenza

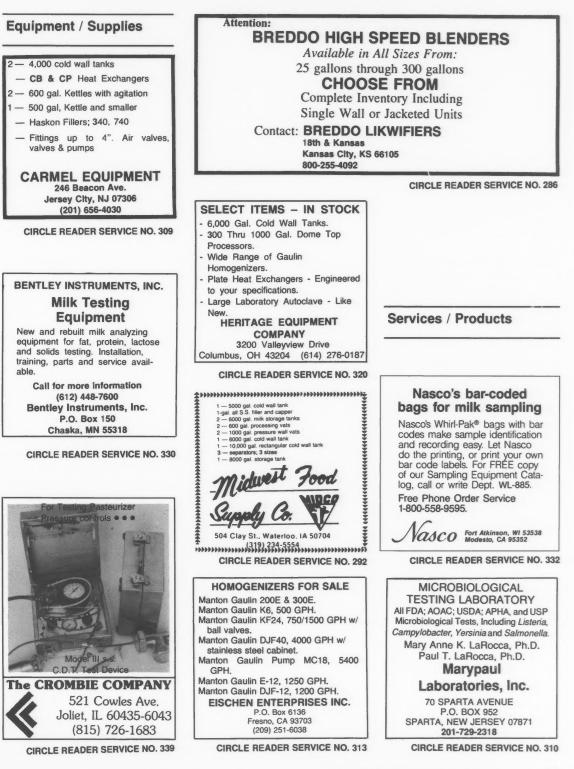
Spain

I. Perales Direccion De Salud De Vizlaya Bilbao, Vizcaya



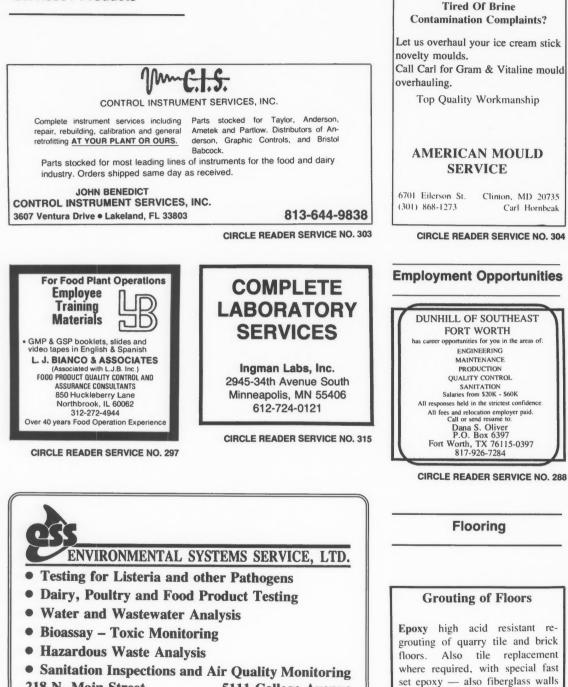
Please circle No. 189 on your Reader Service Card

Business Exchange



275

Services / Products



218 N. Main Street **5111 College Avenue** Culpeper, VA 22701 College Park, MD 20740

301-779-0606

CIRCLE READER SERVICE NO. 349

CIRCLE READER SERVICE NO. 294

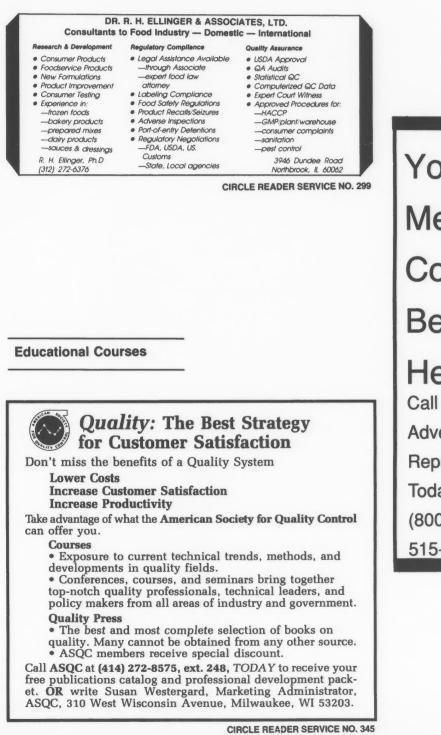
M&W Protective Coating Co.

912 Nunn Ave. • Rice Lake, WI 54868 Ph. (715) 234-7894

and floors installed.

703-825-6660

Consulting Services



Your Message Could Be Here Call an Advertising Sales Representative Today! (800) 525-5223 515-232-6699 81

IAMFES Manuals

IAMFES MANUALS

- * Procedures to Investigate Foodborne Illness New 4th Edition
- * Procedures to Investigate Waterborne Illness

* Procedures to Investigate Arthropod-Borne and Rodent-Borne Illness

These three excellent manuals are based on epidemiologic principles and investigative techniques that have been found effective in determining causal factors of disease outbreaks. Single copies are available for \$3.50 ea.; 25-99 copies \$3.25 ea.; and 100

or more copies are 2.75 ea.

Call 800-525-5223 or 515-232-6699, ask for Scott.

International Association of Milk, Food and Environmental Sanitarians Inc.

P.O. Box 701 - 502 E. Lincoln Way - Ames, Iowa 50010 - (515) 232-6699 - 1-800-525-5223 (outside Iowa)

CIRCLE READER SERVICE NO. 359

3-A SANITARY STANDARDS The Complete Dairy Sanitary Standards Booklet is available from the IAMFES Office, P.O. Box 701, Ames, IA 50010. 515-232-6699 3-A DAIRY SANITARY STANDARDS \$33 3-A DAIRY AND EGG SANITARY STANDARDS \$48 3-A EGG STANDARDS \$28 5-year updates on the above \$34 All prices include postage. Payment must accompany order. Master Card and Visa accepted. *Call 800-525-5223 or 515-232-6699, ask for Scott.*

CIRCLE READER SERVICE NO. 358

USE THE READER SERVICE CARD

The Reader Service Card is for you. Use it to get more information about the products and services advertised in this issue.

IAMFES

Business Exchange Ad

Send your business card, camera-ready copy, or we will type-set it for you:

(Please Print) _

Ad will run on a 3-column page (minimum Ad is 1 column by 2 inches) in *Dairy and Food Sanitation* Rates: \$20 per column inch,

Boxed or Display Ads only

Examples of Sizes:

1 Column x 2 inches	2 Columns x 2 inches
(\$40)	(\$80)
1 Column x	1. Number of insertions (circle) 1 2 3 6 12 (run 6x and get the 7th one free) 2. Size of Ad
3 inches	City State Zip Phone Number
	Mail Copy to: Dairy and Food Sanitation Business Exchange P.O. Box 701 Ames, IA 50010 515/232-6699 DAIRY AND FOOD SANITATION/ MAY 1988 279

JFP Abstracts

Abstracts of papers in the May Journal of Food Protection

To receive the Journal of Food Protection in its entirety each month call 1-800-525-5223, ext. A or 515-232-6699, ext. A in Iowa.

Effect of Carbon Dioxide and Oxygen Enriched Atmospheres on the Shelf-Life of Refrigerated Pork Packed in Plastic Bags, Miguel A. Asensio, Juan A. Ordoñez and Bernabe Sanz, Departamento de Higiene y Tecnologia des los Alimentos, Facultad de Veterinaria, Universidad Complutense, 28040 -Madrid, Spain

J. Food Prot. 51:356-360

Changes in bacterial numbers, metmyoglobin percentage and 2-thiobarbituric acid number during the chill storage of pork longissimus dorsi packed with air. carbon dioxide, carbon dioxide and oxygen or vacuum-packed in plastic bags of high (polyethylene) and low (Cryovac BB-1) permeability to gases were studied. The fast increase of viable counts in polyethylene bags showed that plastic films of high permeability are not suitable to extend the shelf-life of meat using modified atmospheres. In Cryovac bags both carbon dioxide-enriched atmospheres and vacuum-packaging inhibited aerobic organisms, keeping the bacterial flora (mainly lactobacilli and Brochothrix thermosphacta) below the level of 108/cm² for about 3 weeks. Metmyoglobin formation was not affected by 20% carbon dioxide, whilst 80% oxygen significantly decreased its rate. Metmyoglobin accumulation in vacuum-packed samples was even slower than in the oxygen-enriched atmosphere, but meat color was less attractive in the former than in the latter. Lipid oxidation was not the limiting factor of shelf-life in either of these two atmospheres. Off-odors appeared in both at approximately 20-22 d of storage.

Effect of Temperature, Water Activity and Other Toxigenic Mold Species on Growth of Aspergillus flavus and Aflatoxin Production on Corn, Pinto Beans and Soybeans, Mary W. Trucksess, Leonard Stoloff and Philip B. Mislivec, Divisions of Contaminants Chemistry and Microbiology, Food and Drug Administration, Washington, DC 20204

J. Food Prot. 51:361-363

Portions of com, a commodity in which aflatoxin is frequently found, were held at 16, 26 and 32°C after the moisture contents were adjusted to achieve water activities (a_w) ranging from too low to ample for support of mold growth. Suspensions of mold spores from toxigenic cultures of *Aspergillus flavus*, *A. ochraceus*, *Penicillium citrinum*, *P. cyclopium* and *P. urticae* were added to the test portions, either as *A. flavus* alone, as *A. flavus* with one of the other molds or as a mixture of all 5 species. Additional water was used to obtain the proper moisture levels. A temperature of 16°C was generally too low for aflatoxin production by either the added or native strains of *A. flavus*, although the mold was able to grow at 16°C at a_w values as low as 0.80, 0.77 and 0.85 on corn, soybeans and pinto beans, respectively. Aflatoxin production was essentially the same at 26 and 32° C with limiting a_w values in the range of 0.85-0.89. Limiting a_w values for mold growth at 26 and 32°C were 0.73, 0.69 and 0.75 for com, soybeans and pinto beans, respectively. This study provided no evidence that substrate suitability at limiting temperatures and a_w levels is a factor in the observed difference in the risk of aflatoxin contamination for these commodities. The study did indicate that the associated mold flora, when the seed is exposed to mold invasion, is a risk determinant.

Assessment of the Cleanability of Air-Actuated Butterfly Valves, J. L. Karpinsky and R. L. Bradley, Jr., Department of Food Science, University of Wisconsin, Madison, Wisconsin 53706 J. Food Prot. 51:364-368

Six common and commercially available 5.1-cm (2 in.) airoperated butterfly valves were fitted to a type 304 stainless steal manifold and circulation system. The system was microprocessor-controlled to simulate 3, 6 and 12 months of wear during typical processing and CIP procedures in a dairy-type application. Raw milk with added *Bacillus stearothermophilus* spores was diluted with water and was used as the circulation liquid. After a trial period, valves were carefully disassembled and tested microbiologically. Based on results a determination of cleanability was made. None of the valves proved to be totally cleanable without maintenance within 1 year of simulated operation. In fact, all but one valve failed within 6 months.

Inspection Systems and Mechanical Removal Systems for Bone and Cartilage Particles in Ground Beef Patties, B. W. Berry and E. C. Green, Meat Science Research Laboratory, Agricultural Research Services, USDA, Beltsville, Maryland 20705 and Food Quality Assurance Branch, MRDD, AMS, USDA, Washington, D.C.

J. Food Prot. 51:369-372

Ground beef patties were processed from boneless beef which was subjected to two different inspection systems for bone and cartilage defects. One system permitted a higher ("high") level of defects (USDA Food Safety and Inspection Service, Meat and Poultry Inspection Requirements), while the other system (USDA PP-B-2120 Federal Purchasing Specification) permitted only a lower ("low") level of defects. Before formation into patties, the ground beef was subjected to three processing systems for defect removal (none, Weiler Bone Collector System, Speco Spiral Groove Plate System). A sensory approach (teeth and tongue) for detecting defects with cooked patty samples revealed more bone and cartilage defects in the "high" than the "low" formulation regardless of defect removal system. While the defect removal systems reduced the levels of detected defects in the "high" formulation, neither system produced patties with defect levels achieved through inspection procedures required to produce "low" levels of these defects. However, it appears that much of the bone remaining as a defect in boneless beef is reduced in size during grinding so as to be undetectable by sensory approaches.

Critical Control Points of Street-Vented Foods in the Dominican Republic, Frank L. Bryan, Silvia C. Michane, Persia Alvarez, and Aurelio Paniagua, Food Protection, Pan American Health Organization, Pan American Zoonoses Center (CEPANZO), Casilla 3092, 1000 Correo Central, Buenos Aires, Argentina J. Food Prot. 51:373-383

Hazard analyses were conducted at four street-vending stands in the Dominican Republic. Temperatures of foods were measured during cooking, display (holding), and reheating (when done). Samples were taken at each step of the operation and at 5 to 6-h intervals during display. Foods usually attained temperatures that exceeded 90°C at the geometric center during cooking and reheating. At three of the stands, foods (e.g., fish, chickens, pork pieces) were fried and held until sold. Leftovers were held overnight at ambient temperatures in the home of the vendor or in a locked compartment of the stand. They were usually reheated early in the morning and displayed until sold. During the interval of holding, aerobic mesophilic counts progressively increased with time from about 10³ after cooking to between 10⁵ to 10⁹/g. The higher counts were usually associated with holding overnight. Escherichia coli (in water, milk and cheese samples), Bacillus cereus (in bean and rice samples), and Clostridium perfringens (in meat, chicken and bean samples) were isolated, but usually in numbers less than 103/g. At the other stand, foods (e.g. beans, rice, meat and chicken) were cooked just before serving as complete meals. There were no leftovers. This operation was less hazardous, although there were many sanitary deficiencies. Recommendations for prevention and control of microbial hazards (mainly reducing holding time, periodic reheating and requesting reheating just before purchasing) are given. The need and suggestions for implementing educational activities to alert and inform those concerned about hazards and preventive measures are presented.

Incidence of Fecal Coliforms and Serovars of Enteropathogenic *Escherichia Coli* in Naturally Contaminated Cheese, F. M. Abbar, Department of Biology, College of Science, University of Mosul, Mosul, Iraz

J. Food Prot. 51:384-385

A survey of 60 cheese samples from three different manufacturers and marketed in Mosul were analyzed during the summer of 1987 for fecal coliform counts and also for the presence of enteropathogenic *Escherichia coli*. Among these samples there was a wide variations in counts, which ranged from <10 to 26000/ g while the average ranged from 500 to 14000/g. Only 43 *E. coli* isolates were recovered from the cheese. Four of them agglutinated with antisera used to screen for classical enteropathogenic serotypes.

Properties of Labneh-Like Product Manufactured Using Enterococcus Starter Cultures as Novel Dairy Fermentation Bacteria, Y. A. El-Samragy, E. O. Fayed, A. A. Aly and A. E. A. Hagrass, Food Science Department, Faculty of Agriculture, Ain Shams University, Shobra El-Khima, Cairo, Egypt

J. Food Prot. 51:386-390

The traditional yogurt starter, i.e. Staphylococcus thermophilus and Lactobacillus bulgaricus, has always been used to bring about the lactic acid fermentation during manufacture of concentrated yogurt known in Egypt as "Labneh". Different combinations of some strains of Enterococcus faecalis, isolated from Laban Rayeb (a type of fermented milk), in combination with a certain strain of Lactobacillus bulgaricus were used to produce a Labneh-like product. Chemical, microbiological and organoleptic properties of the Labneh-like product were assessed and compared to the characteristics of Labneh processed traditionally by two different dairy plants in Egypt. All treatments showed similar changes during storage at 5 ± 1°C for 28 d. Total solids, fat, titratable acidity and pH values coincided with those of Labneh. Some components increased until the seventh day, i.e. acetaldehyde and diacetyl, while other features, such as the ratio of soluble nitrogen/total nitrogen and tyrosine, increased until the fourteenth day of storage. Thereafter, no marked variations occurred. However, a decrease in tryptophan content of all products occurred during the storage period. Total viable count and count of lactic acid bacteria of Labneh-like product as well as Labneh increased until the end of the second week of storage and then decreased. Coliforms, yeasts and molds and psychrotrophic bacteria were detected in some fresh and stored samples. The starter culture which consisted of 1.5% Enterococcus faecalis 19 and 1.5% Enterococcus faecalis 22 was used successfully to manufacture a Labneh-like product with high acceptability when fresh or refrigerated at $5 \pm 1^{\circ}$ C.

Improved Selective Procedure for Detection of Salmonellae from Poultry and Sausage Products, J. S. Bailey, J. Y. Chiu, N. A. Cox, and R. W. Johnston, USDA, ARS, RRC, P.O. Box 5677, Athens, Georgia 30613; USDA-FSIS-Science, Western Labroatory, P.O. Box 4008, Alameda, California 94501 and USDA-FSIS-Science, Microbiology Division, 300 12th Street, SW, Washington, DC 20250

J. Food Prot. 51:391-396

The efficacy of lactose preenrichment and various selective enrichment and differential plating media were evaluated to determine the optimal procedure for detecting salmonellae from fresh chicken or frozen turkey, pork sausage, and cured chicken. Salmonellae were most frequently recovered from fresh poultry or pork sausage when samples were preenriched in lactose broth incubated at 35°C, selectively enriched in TT broth at 43°C, and streaked onto a new differential plating medium, modified lysine iron agar (MLIA/ USDA). Enrichment of cured chicken in selenite brilliant green broth incubated at 43°C was more productive than in TT incubated at 43°C. When poultry and sausage samples were first preenriched at 35°C, selectively enriched at 43°C, and then streaked onto MLIA/USDA greater than 75% of all CFUs on the MLIA/USDA plates were typical of salmonellae. Different procedures are recommended for maximal recovery of salmonellae from fresh, frozen or cured poultry products.

Microbiological Quality of Fresh and Frozen Breakfast-Type Sausages Sold in Canada, J. M. Barber, S. A. Malcolm, K. F. Weiss and M. A. Johnston, Health and Welfare Canada, Health Protection Branch, Bureau of Microbial Hazards, Tunney's Pasture, Ottawa, Ontario K1A 0L2, Canada

J. Food Prot. 51:397-401

A national survey was conducted to determine the overall microbiological quality of fresh and frozen breakfast-type sausages manufactured in Canada. Fresh (61 lots; 55 producers) and frozen (62 lots; 35 producers) were analyzed for aerobic colony counts (ACCs), coliforms, Escherichia coli, Staphylococcus aureus and Salmonella. There was wide variation in aerobic colony count values, but most were in the range of 10⁴ to 10⁷ CFU/g. Detectable levels of E. coli and S. aureus were found in at least onethird of all fresh and frozen sausages. In addition, Salmonella was detected in 14.8% of lots of fresh sausages and 6.5% of lots of frozen sausages. Frozen sausages generally had lower microbial loads than fresh ones. Although no standards or guidelines for breakfast-type sausages are available from the International Commission on Microbiological Specifications for Foods (ICMSF), guidelines published in the literature were applied to ACCs, coliforms and S. aureus for both fresh and frozen sausages.

Evaluation of the β-Glucuronidase Substrate 5-Bromo-4-Chloro-3-Indolyl-β-D-Glucuronide (X-GLUC) in a 24-Hour Direct Plating Method for *Escherichia coli*, Elon W. Frampton, Lawrence Restaino and Nancy Blaszko, Department of Biological Sciences, Northern Illinois University, DeKalb, Illinois 60115 *J. Food Prot.* 51:402-404

A 24-h direct plating method for *Escherichia coli* using Peptone-Tergitol agar was used to compare the effectiveness of the chromogenic substrate 5-bromo-4-chloro-3-indolyl- β -D-glucuronide (X-GLUC) with the fluorogenic substrate 4-methylumbelliferyl- β -D-glucuronide (MUG) for β -glucuronidase activity. Values obtained for enumeration of two strains of *E. coli* recovered from artificially inoculated raw minced chicken (i.e., plating efficiencies on the inoculum, cells per g, and recovery percentages related to those on Plate Count Agar) indicate that X-GLUC at 50 μ g/ml was as effective as MUG in an agar medium. Unlike MUG, X-GLUC does not require ultraviolet light illumination, and the color reaction produced remains localized in the positive colonies.

Comparison of Sampling Methods and Implications for Bacterial Decontamination of Poultry Carcasses by Rinsing, H. S. Lillard, United States Department of Agriculture, Agricultural Research Service, Richard B. Russell Agricultural Research Center, P.O. Box 5677, Athens, Georgia 30613

J. Food Prot. 51:405-408

This study showed that the whole carcass rinse and the stomaching or blending of excised skin techniques for sampling broilers, as commonly used, result in the isolation of comparable numbers of aerobes and *Enterobacteriaceae*. However, these data also show that all three methods recover only a very small percentage of the total bacteria present on broiler carcasses. Large numbers of bacteria were still recovered from the fortieth rinse of a single carcass, indicating that increased rinsing after bacteria become firmly attached to the carcass will only result in a slight reduction of the total bacterial load present, and will not result in a meaningful improvement in bacterial quality of the carcass.

Recovery of *Salmonella* from Fluid Milk, Clyde R. Wilson, Wallace H. Andrews, Paul L. Poelma and Verneal R. Bruce, Division of Microbiology, Food and Drug Administration, Washington, D.C. 20204

J. Food Prot. 51:409-411

DAIRY AND FOOD SANITATION/ MAY 1988

Methodology was developed for isolation of Salmonella from skim milk, 2% fat milk, whole milk and buttermilk. Lactose broth, lactose broth plus brilliant green dye, buffered peptone water and each milk type plus brilliant green dye were evaluated as preenrichment broths. Incubation temperatures of 35 and 43°C were compared for use at the preenrichment stage. The recovery of Salmonella was determined after selective enrichment in selenite cystine, tetrathionate and Rappaport-Vassiliadis broths. Results indicated that fluid milk should be examined for Salmonella by being preenriched in lactose broth, subcultured to selenite cystine and tetrathionate broths and streaked to selective agars, with 35°C as the incubation temperature throughout the analysis.

Hazard Analyses of Foods Prepared by Inhabitants Near Lake Titcac in the Peruvian Sierra, Frank L. Bryan, Silvia Michanie, Magda Moscoso Vizcarra, Obdulia Navarros S., Dora Taboada, Nelly Mendoza Fernández, Elena Guerra Requejo and Blanca Perez Muñoz, Veterinary Public Health Program, Pan American, Zoonoses Center (CEPANZO), Pan American Health Organization, Casilla Correo 3092 (1000) Buenos Aires, Argentina

J. Food Prot. 51:412-418

Hazard analyses of food preparation practices were conducted in two households in an Andean Indian Pueblo near Puno, Peru and in a house on the outskirts of this city. These analyses consisted of watching all steps of preparation, recording temperatures throughout all these steps, and collecting samples of food and testing them for common foodborne pathogens and indicator organisms. Only cereal-potato soup (a very popular and inexpensive food in the region), kidney stew, and parched cereal were prepared during the survey. The soups boiled during cooking and most of them were eaten during the first serving. Vegetative forms of pathogenic bacteria would have been killed during cooking, but heat-resistant spores would have survived. Leftovers in the pueblo homes, when there were any, remained without heat on the clay stoves on which they had been cooked until eaten or reheated. In the other household, cooked foods were moved from the stove to an earthen floor and kept there until reheating. Under this condition, cooling was more rapid than when left on stoves. The interval of time that cooked foods were between 49°C (120°F) and 21°C (70°F) during holding was less than 4 h, thereby limiting spore germination and bacterial multiplication. In the only household in which foods were reheated, they boiled. Critical control points for food preparation in homes are cooking, holding between cooking and serving, and reheating.

Proposed Theoretical Water Activity Values at Various Temperatures for Selected Solutions to be Used as Reference Sources in the Range of Microbial Growth, Silvia L. Resnik and Jorge Chirife, Departamento de Industrias, Facultad de Ciencias Exactas y Naturales, Universidad de Buenos Aires, Ciudad Universitaria, 1428 Buenos Aires, Republic of Argentina

J. Food Prot. 51:419-423

This paper compiles recent data on the theoretical prediction of the water activity (a_w) of selected saturated salt solutions, unsaturated NaCl and LiCl solutions, and H₂SO₄ solutions. These results are presented in tabular form in such a way that they can be safely used as reference sources for a_w determination in the range of microbial growth (i.e. about 0.57-0.97) and at different temperatures.

IAMFES

MEETING REGISTRATION FORM 75th IAMFES Annual Conference

July 31 - August 4, 1988 **Hyatt Regency Westshore** Tampa, Florida

QUESTIONS: Call 800-525-5223 or 515-232-6699

NOTE: PRICES LISTED ARE FOR MAIL REGISTRATION **POSTMARKED BY JUNE 15, 1988.**

REGISTRATION AND FUNCTIONS AFTER JUNE 15 ARE \$5.00 HIGHER FOR EACH REGISTRATION AND EACH FUNCTION

NAME				CC				
AD	DRESS	3		Cl	TY	0	STATE/PROVI	NCE
CC	UNTR	1		ZI	P	JO	B TITLE	
OF	FICE F	CE PHONE #		IF	STUDENT	, COLLEGE O	R UNIV	
CC	MPAN	ONS (spouse/childre	n)					
IAM	FES MEI	ECK where applicable MBER R MEMBER ONLY	30	UDENT or 50 Year Me FILIATE DELEG	mber	PAS	CUTIVE BOARD	
	Pr	PR ices after June 15 are	e \$5.00 high marked aft		gistration a st include l	higher prices.	n. Registrations	
			IAMFES MEMBER	(not company representative)		NON-MEMBER	*Registration & AMFES Membersh for 1989	HIP BEST
SECTION 1	Date 7-31	Registration Early Bird Reception	S45	□\$15	□\$10	□\$75	☐\$83 □FREE	_
	8-1	Gasparilla Celebration					FREE	Children 12 & under No S13.50 each
	8-3	Banquet & Reception	\$23	\$23	\$23	\$23	\$23	Children 12 & under No [\$11.50 each
8	1	Choose the events yo				Fo		ge How Many
LION	1	Tampa by the Bay Tour		Non. 8-1	\$25.00	\$12.50 (12 and un		Children Adult
	-	dventure at Busch Garder	is V	Ved. 8-3	\$25.00	\$ 4.00 (2 and und	er)	Children Adult
SEC ⁻	Disney World Package			hurs. 8-4 Fri. 8-5		ASE CHECK IF INTERESTED D YOU'LL BE CONTACTED.		

Adventure at Busch Gardens Wed. 8-3 \$25.00 \$ 4.00 (2 and under) Children Adult PLEASE CHECK IF INTERESTED **Disney World Package** Thurs. 8-4 Fri. 8-5 AND YOU'LL BE CONTACTED.

Make Checks Payable to: IAMFES 1988 Meeting Fund U.S. FUNDS ONLY	
--	--

Mail by June 15, 1988 to:	
James L. Strange	
FL Dept. of Agr. & Cons. Serv	
3125 Conner Blvd.	
Tallahassee, FL 32399-1650	
Phone:904-487-1480	

	2 \$

283

IAMFES

Special Events Program

TAMPA BY THE BAY TOURAugust 1, Monday9:30 a.m. • 3:30 p.m.

A guided bus tour of historical Tampa, FL. Visit the University of Tampa campus including the lovely H. B. Plant Museum which was once the lavish Tampa Bay Hotel built in 1890. Shop at Hyde Park in the restored area, drive along Bayshore Blvd. where some of Tampa's finest old mansions are located. Lunch at the Colannade Restaurant over-looking the water. Browse the marketplace at Harbour Island and finally visit Ybor City, Tampa's famous Latin quarter. Here you visit historic Ybor Square located in a cigar factory built in 1886. There will be ample time for shopping in the quaint shops and you will view cigars being handrolled. Cost: Adults \$25.00; Children (12 and under) \$12.50.

A DAY OF ADVENTURE AT BUSCH GARDENS August 3, Wednesday 9:30 a.m. - 4:30 p.m.

Spend the day at Busch Gardens, The Dark Continent. Visit the fourth largest zoo in the United States, the amusement park, nature shows, and all Busch Gardens has to offer. Including Lunch at the park. Cost: Adults \$25.00; Children (2 and under) \$4.00.

DISNEY WORLD PACKAGES August 4 & 5, Thursday and Friday

For those interested, 2 or 3 day post-meeting Disney World packages will be arranged by Around the Town Travel Agency, Tampa, FL. Typical packages will include transportation, park admission, and lodging at special rates. Arrangements must be confirmed no later than June 30, 1988.

SOCIAL EVENTS THROUGHOUT THE MEETING

Cheese & Wine Reception with Exhibits, Sunday Evening Gasparilla Festival, Monday Evening Awards Banquet & Reception, Wednesday Evening



Hotel Reservations



75th Annual Meeting July 31 - August 4, 1988 Hyatt Regency Westshore 6200 Courtney Campbell Causeway Tampa, FL 33607



The Florida Association of Milk, Food and Environmental Sanitarians (FAMFES) will be hosting the 75th IAMFES Meeting, July 31 - August 4, 1988. They cordially invite you to participate in the educational sessions as well as in social functions and special events with old or new colleagues and friends, view the table top exhibits, and enjoy Florida hospitality at the Hyatt Regency Westshore, uniquely located in a 35 acre nature preserve on beautiful Tampa Bay.

MAIL THIS FORM DIRECTLY TO:

HYATT REGENCY WESTSHORE IAMFES MEETING 6200 Courtney Campbell Causeway Tampa, FL 33607

QUESTIONS? CALL THE HYATT REGENCY WESTSHORE AT: 813-874-1234

ADDRESS		
		_ CITY
STATE/PROVINCE	COUNTRY	ZIP
OFFICE PHONE NUMBER		
SHARING ROOM WITH		NUMBER OF PERSONS
ARRIVAL		DEPARTURE
Accomodations will be confirmed only with reservations. You will be charged for the first	a check for the first night's de t night if your reservation is no	eposit, or use your credit card to guarantee your t cancelled prior to 6 p.m. CREDIT CARD
CARD HOLDERS SIGNATURE		
SPECIAL ROOM RATES for	this convention are \$65 plus t	tax up to 4 persons in a room.
Recreational Vehicle Ow	ners: Clearwater Travel Park 2946 Gulf to Bay Blvd. Clearwater, FL 813-791-0550 (just across the CCC bridge)	

Calendar

1988

May 19, EPA INORGANIC LABORA-TORY DATA QA/QC VALIDATION (80), will be held in Pittsburgh, PA. For more information, contact: Barbara, Professional Analytical & Consulting Services, Inc., (412) 262-4222.

May 19-20, ANALYTICAL & ENVIRON-MENTAL TRAINING COURSES will be held in Pittsburgh, PA. The course title is Mass Spectrometry for Managers (05). For more information, contact: Barbara at Professional Analytical and Consulting Services, Inc., 409 Meade Drive, Coraopolis, PA 15108, (412) 262-4222.

May 19-20, SCALE-UP IN THE FOOD PROCESSING INDUSTRY, will be held in Chicago. For additional information, contact: The Center for Professional Advancement, PO Box H, New Brunswick, NY 08816, (201) 613-4500.

May 22-24, GEORGIA DAIRY PROD-UCTS ASSOCIATION ANNUAL CONVEN-TION, to be held at Callaway Gardens, Pine Mountain, GA. For more information, contact: Pat Hamlin, P.O. Box 801, Macon, GA 31208.

May 26, CONNECTICUT ASSOCIA-TION OF DAIRY AND FOOD SANITAR-IANS ANNUAL MEETING. For more information contact: Lester Hankin, The Conn. Agric. Exper. Sta., PO Box 1106, New Haven, CT 06504, (203) 789-7129.

May 29-June 2. INTERNATIONAL CON-FERENCE ON MASTITIS will be held in St. Georgen/Langsee, Carinthia, Austria. For infornation, contact: Prof. Dr. E. Glawischnig, International Conference on Mastitis, 11. Medizinische Universitatsklinik for Klauentiere, der Veterinarmedizinischen Universitat in Wien, Linke Bahngasse 11, A-1030 Vienne, Austria, 0222/73 55 81 ext. 500, 501.

June I, BASICS OF TOXICOLOGY, will be held in Pittsburgh, PA. Offered by the Professional Analytical & Consulting Services, Inc. For more information, contact: Barbara, Professional Analytical & Consulting Services, Inc., 409 Meade Dr., Coraopolis, PA 15108, (412) 262-4222.

June 1-3, RESPIRATORY PROTECTION, will be held in New Jersey. The short course is sponsored by the The Center for Professional Advancement, PO Box H, East Brunswick, NJ 08816, (201) 613-4500.

June 1-6, ENVIRONMENTAL SHORT COURSES: Toxicology for Engineers & Managers, EPA Environmental Analytical Chemistry, Environmental Laboratory QA/QC Data Validation to be held in Pittsburgh, PA. For more information, contact: Barbara Nowicki, Course Coordinator, Professional Analytical & Consulting Services, Inc., 409 Meade Dr., Corapolis, PA, (412) 262-4222.

June 2-3, BASICS OF INFRARED SPEC-TROMETRY & SPECTRAL INTERPRETA-TION will be conducted by the Professioal Analytical & Consulting Services in Pittsburgh. For more information, contact: Barbara, Professional Analytical and Consulting Services, Inc., 409 Meade Dr., Coraopolis, PA 15108, (412) 262-4222.

286

June 6-8, TEXAS ASSOCIATION OF MILK, FOOD & ENVIRONMENTAL SANI-TARIANS ANNUAL MEETING to be held at the Howard Johnson Plaza-South, Austin, TX. For more information, contact: Janie Park, TAMFES, PO Box 2363, Cedar Park, TX 78613-2363, (512) 458-7281.

June 6-9 EPA ENVIRONMENTAL ANA-LYTICAL CHEMISTRY (130), will be offered by the Professional Analytical & Consulting Services, Inc., in Pittsburgh, PA. For more information, contact: Barbara, Professional Analytical & Consulting Services, Inc., 409 Meade Dr., Coraopolis, PA 15108, (412) 262-4222.

June 6-9, EVALUATION AND CONTROL OF PROCESS HAZARDS, will be held in New Jersey. For additional information, contact: The Center for Professional Advancement, POBox H, East Brunswick, NJ 08816, (201) 613-4500.

June 7-9, ACQUATIC TOXICITY RE-DUCTION IN INDUSTRIAL, sponsored by the The Center for Professional Advancement will be held in New Jersey. For additional information, contact: The Center for Professional Advancement, PO Box H, East Brunswick, NJ 08816, (201)613-4500.

June 20, TESTING IN THE FOOD INDUS-TRY, will be held at the Omni Royal Orleans, New Orleans, LA. Contact: Robert S. First, Inc., 707 Westchester Av., White Plains, NY 10604, (914) 949-42548.

July 2-7, WORLD ASSOCIATION OF VETERINARY FOOD HYGIENISTS Xth IN-TERNATIONAL SYMPOSIUM IN STOCK-HOLM, is sponsored by the World Health Organization and International Union of Food Science and Technology. For more information, contact: W.A.V.F.H., K. G. Linderholm, Box 22067, S- 104 22 Stockholm, Sweden.

July 8-15 RAPID METHODS AND AUTO-MATION IN MICROBIOLOGY will be held at Kansas State University. The workshop is certified by American Society for Microbiology for Continuing Education Credits. Contact Dr. Daniel Y.C. Fung, Call Hall, Kansas State University, Manhattan, KS 66506, (913) 532-5654.

July II-I3, AMERICAN INSTITUTE OF BAKING IN MANHATTAN has scheduled an updated seminar entitled "Dietary Fiber" in Manhattan, Kansas. For more information write to the Registrar, American Institute of Baking, 1213 Bakers Way, Manhattan, KS 66502, (800) 633-5137

July 12-14, BASIC PASTEURIZATION COURSE, sponsored by the Texas Association of Milk, Food and Environmental Sanitarians will be held at the Seven Oaks Hotel, 1400 Austin Hwy, San Antonio. For additional information, contact: Janie Park, TAMFES, PO Box 2363, Cedar Park, TX 78641-2363, (512) 458-7281.

July 31-August 4, IAMFES 75th ANNUAL MEETING, to be held at the Hyatt Regency Westshore, Tampa, FL. For more information, contact Kathy R. Hathaway, IAMFES, Inc., PO Box 701, Ames, IA 50010. (800) 525-5223, in Iowa (515) 232-6699.

August I-5, BIOTECHNOLOGY: MICRO-BIAL PRINCIPLES AND PROCESSES FOR FUELS, CHEMICALS AND BIOLOGICALS, sponsored by the Massachusetts Institute of Technology, Cambridge, MA. For further information, contact: Director of Summer Session, MIT, Room E19-356, Cambridge, MA 02139.

August 7-12, 1988 ANNUAL MEETING OF THE SOCIETY FOR INDUSTRIAL MICRO-BIOLOGY, to be held at the Hyatt Regency, Chicago, IL. For more information, contact: Mrs. Ann Kulback, SIM, PO Box 12534, Arlington, VA.

September 7-8, ANNUAL CONFERENCE OF THE NORTH CENTRAL CHEESE IN-DUSTRIES ASSOCIATION, South Dakota State University, Brookings, SD. For further information, contact: E. A. Zottola, Sec-Treas., NCCIA, PO Box 8113, St. Paul, MN 55108.

September II-13, NATIONAL DAIRY COUNCIL OF CANADA ANNUAL CON-VENTION, to be held at the Winnipeg Convention Centre, Winnipeg, Manitoba. For more information, contact: Pat MacKenzie, 141 Laurier Avenue West, Ottawa, Ontario, Canada K1P-5J3.

September 11-14, SOUTHERN ASSOCIA-TION OF DAIRY FOOD MANUFACTUR-ERS, INC. 74TH ANNUAL CONVENTION, to be held at the Boca Raton Hotel & Club, Boca Raton, FL. For more information, contact: John E. Johnson, P.O. Box 1050, Raleigh, NC 27605. September 13-15, SPECIAL PROBLEMS IN MILK PLANTS COURSE, sponsored by the Texas Asssociation of Milk, Food and Environmental Santarians. To be held at the Howard Johnson Plaza So., 1H 35 at Woodward, Austin. For more information, contact: Janie Park, TAMFES, PO Box 2363, Cedar Park, TX 78641-2363, (512) 458-7281.

September 14-16, AACC - SENSORY EVALUATION OF FOOD, held in St. Paul, Minnesota. For information, contact: AACC Short Course Program, 3340 Pilot Knob Rd, St. Paul, MN 55121, (612) 454-7250.

September 15-16, WISCONSIN LABORA-TORY ASSOCIATION ANNUAL EDUCA-TION CONFERENCE, will be held at the Paper Valley Hotel and Conference Center, Appleton, Wisconson. Contact: Gary Jansen, Pabst Brewing Co., Box 706, Milwaukee, W1 53201, (414) 223-3574.

September 21-22, UNITED DAIRY INDUS-TRY ASSOCIATION ANNUAL MEETING, to be held at the Hyatt Regency Minneapolis, Minneapolis, MN. Formore information, contact: Edward A. Peterson, 6300 N. River Road, Rosemont, IL 60018.

September 26-28, INDIANA ENVIORN-MENTAL HEALTH ASSOCIATON, INC. Annual Fall Meeting to be held at the Hilton Inn in Fort Wayne, IN. For information, contact: Rosemarie Hansell, Marion Co. Health Dept., 222 East Ohio St., Indianapolis, IN 46204, (317) 633-9682.

September 27-29, NEW YORK STATE AS-SOCIATION OF MILK AND FOOD SANI-TARIANS, to hold annual meeting at the Sheraton Inn-Binghamton, Sarbro Square, One Sarbro Square, Binghamton, NY 13901. For more information, contact: Paul Dersam, 27 Sullivan Rd, Alden, NY 14004, (716) 937-3432.

September 29-30, SOUTH DAKOTA

STATE DAIRY ASSOCIATION, will hold it's annual convention at the Holiday lnn, Brookings, SD. For more information, contact: Shirley W. Seas, Dairy Science Dept., SD State Univ., Brookings, SD 57007, (605) 688-5480.

October 3-5, CONFERENCE ON LIS-TERIA MONOCYTOGENES, will be held in Rohnert Park, California. It is sponsored by The Society for Industrial Microbiology. Additional information can be obtained from: Mrs. Ann Kulback, SIM, PO Box 12534, Arlington, VA 22209, (703) 941-5373.

October 8-9, MICROWAVE PROCESSING OFFOOD, sponsored by AACC to be held in San Deigo, CA. Information can be obtained by contacting: AACC Short Course Program, 3340 Pilot Knob Road, St. Paul, MN 55121, (612) 454-7250.

October 9-13, AACC ANNUAL MEETING, to be held at the Hotel InterContinental San Diego, in San Diego, California. For more information, contact: Raymond J. Tarleton, American Assoc. of Cereal Chemists, 3340 Pilot Knob Road, St. Paul, MN 55121, (612) 454-7250.

October 15-19, MILK INDUSTRY FOUN-DATION & INTERNATIONAL ICE CREAM ASSOCIATION ANNUAL CONVENTION & SHOW, to be held at Marriott's Orlando World Center, Orlando, FL. For more information, contact: John F. Speer, Jr., 888 16th Street, NW, Washington, DC 20006. October 18-19, CALIFORNIA ASSOCIA-TION OF DAIRY AND MILK SANITARI-ANS CONFERENCE, to be held at the Concord Hilton Hotel, Concord, CAI. Fore more information, contact: Jack Coppes, Executive Secretary, PO Box 9234, Whittier, CA 90608, (213) 699-4313.

October 3I-November 2, FOOD PROCESS-ING WASTE CONFERENCE, will be held at the Pierremont Plaza Hotel, Atlanta, Georgia. The conference is sponsored by the Environment, Health and Safety Division, Georgia Tech Research Institute. Additional information can be obtained from Edd Valentine or Chuck Ross, Georgia Tech Research Institute, Economic Development Laboratory, Environmental, Health, and Safety Division, Atlanta, GA 30332, (404) 894-3412.

November, GUM CHEMISTRY AND TECHNOLOGY, will be held in Chicago, Illinois. For information, contact: AACC Short Course Program, 3340 Pilot Knob Rd., St. Paul, MN 55121, (612) 454-7250.

November I-3, BASIC PASTEURIZATION COURSE, to be held at the Viscount-Travel Lodge, 1818 Southwest Freeway, Houston will be sponsored by the Texas Association of Milk, Food and Environmental Santarians. For more information, contact: Janie Park, TAMFES, PO Box 2363, Cedar Park, TX 78641-2363, (512) 458-7281. November 28-December I, NATIONAL MILK PRODUCERS FEDERATION AN-NUAL MEETING, to be held at the Hilton, Anaheim, CA. For more information, contact: James C. Barr, 1840 Wilson Blvd., Arlington, VA 22201.

November 30-December I, FIELD AND LABORATORY SAMPLING OF FOOD, DRUGS, AND AGRICULTURAL COM-MODITIES, to be held in Arlington, VA. Course size is limited and on a "first come" basis. To register, first verify space availibility by calling or writing AOAC Education Dept., 1111 N. 19th St., Suite 210, Arlington, VA 22209, (703) 522-3032.

November 30 - December I, FIELD AND LABORATORY SAMPLING OF FOOD, DRUGS AND AGRICULTURAL COM-MODITIES, to be held in Arlington, VA. Sponsored by AOAC. For information, contact: AOAC Education Dept., 1111 N. 19th St., Suite 210, Arlington, VA 22209, (703) 522-3032.

December 8-9, STARCH: STRUCTURE, PROPERTIES AND FOOD USES, sponsored by AACC to be held in Chicago, IL. Information can be obtained by contacting: AACC Short Course Program, 3340 Pilot Knob Rd., St. Paul, MN 55121, (612) 454-7250.

Ideal for Sanitary Transport Tank Unloading.

Eliminate Contamination from Dust, Insects and Foreign Matter . . . with Tanker Manhole Completely Open.

Takes only seconds to attach.

- Portable and lightweight (14 lbs.).
- Fits manholes up to 19" in diameter.
- Spun cover protects filter pad against damage and moisture when in use.

tero

- Single unit can be moved from tanker to tanker without loss of time.
- Provides protection against hazard of internal vacuum while unloading.
- Sanitary stainless steel construction, #4 finish.

Write for free literature and prices

2

aa

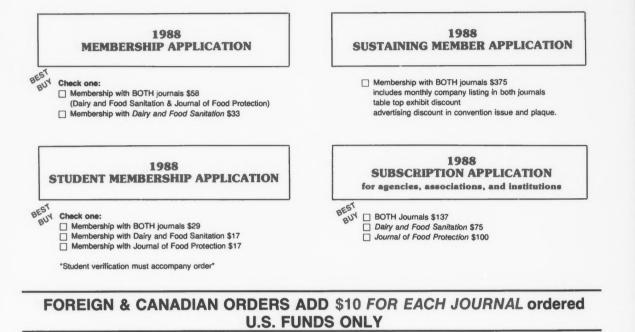


WALKER STAINLESS EQUIPMENT CO. INC. New Lisbon, Wisconsin 53950 • (608) 562-3151

Please circle No. 227 on your Reader Service Card

International Association of Milk, Food & Environmental Sanitarians, Inc.

All memberships and subscriptions are on a calendar year. Back issues are supplied for memberships and subscriptions received after the 1st of the year.



3-A Sanitary Standards	"Procedures" Booklets										
3-A Sanitary Standards () Complete set 3-A Dairy Stds	Procedures to Investigate Waterborne Illnessea	a \$3.50									
() Complete set 3-A Dairy & Egg Stds ea \$48 () 3-A Egg Stds	Procedures to Investigate Foodborne Illness - new 4th Edition ea \$3.50										
Five-Year Service on 3-A Sanitary Standards	Procedures to Investigate Arthropod-borne and Rodent-borne Illness ea \$3.50										
() 3-A Dairy & Egg Stds Five years \$34	Multiple copies available at reduced price. Prices include postage.										
Please fill out completely											
Name	Company Name										
Name	Company NameZip										
Name	State/ProvinceCountryZip										
Name Address City											
Name	State/ProvinceCountryZip										

Bill me (memberships only)

Please check here if you would like information

on joining your state/province association.

Please circle No. 360 on your Reader Service Card 288 DAIRY AND FOOD SANITATION/ MAY 1988

800-525-5223

515-232-6699

IAMFES

DFS a 5/87 0

Reader requests for information are sent to the appropriate company. Follow-up on reader requests are the responsibility of the company advertising.

International Association of Milk, Food and Environmental Sanitarians Inc.

To receive information on membership with IAMFES Circle 360 on this card The Advertisements included herein are not necessarily endorsed by the International Association of Milk, Food and Environmental Sanitarians, Inc.

Name	Title
Company	
Address	
City	
Country	Zip
Phone Number	

Ple	ase	send	inf	orm	ation	on	item	s c	ircled	be	low:	Dea	dline	60	days	fro	m	issue	date	
101	114	127	140	153	166	179	192	205	218	231	244	257	270	283	296	309	322	335	348	
102	115	128	141	154	167	180	193	206	219	232	245	258	271	284	297	310	323	336	349	
103	116	129	142	155	168	181	194	207	220	233	246	259	272	285	298	311	324	337	350	
104	117	130	143	156	169	182	195	208	221	234	247	260	273	286	299	312	325	338	351	
105	118	131	144	157	170	183	196	209	222	235	248	261	274	287	300	313	326	339	352	
106	119	132	145	158	171	184	197	210	223	236	249	262	275	288	301	314	327	340	353	
107	120	133	146	159	172	185	198	211	224	237	250	263	276	289	302	315	328	341	354	
108	121	134	147	160	173	186	199	212	225	238	251	264	277	290	303	316	329	342	355	
109	122	135	148	161	174	187	200	213	226	239	252	265	278	291	304	317	330	343	356	
110	123	136	149	162	175	188	201	214	227	240	253	266	279	292	305	318	331	344	357	
111	124	137	150	163	176	189	202	215	228	241	254	267	280	293	306	319	332	345	358	
112	125	138	151	164	177	190	203	216	229	242	255	268	281	294	307	320	333	346	359	
113	126	139	152	165	178	191	204	217	230	243	256	269	282	295	308	321	334	347	360	

Place Stamp Here

IAMFES

P.O. Box 701 502 E. Lincoln Way Ames, Iowa 50010



WE MADE BBL DCM ONE BETTER

BBL® brand media have long been recognized for high quality, product variety, special formulations and convenient packaging.

Now that we've joined forces with another leading media manufacturer we can respond to your specific needs better than ever before.

Call us or your local distributor today to discuss your dehydrated culture media needs.

WE DO IT ONE BETTER.



BBL is a trademark of Becton Dickinson and Company © 1988 Becton Dickinson and Company Becton Dickinson Microbiology Systems* Cockeysville, Maryland 21030 800-638-8663

*Formerly identified as BBL Microbiology Systems

If you're not running a Charm, you're running a risk.

You're looking at a partial list of the antibiotics you can catch with the Charm test. You are also looking at a partial list of antibiotics other tests can't detect. So if you want to take a chance on somebody else's test, good luck.

But if you want to be sure, be sure you run a Charm.

Gentamicin

Tobramycin

36 FRANKLIN STREET, MALDEN, MA 02148 TEL. (617) 322-1523

Partial list of antibiotics detectable with: CHARM TEST CHARM TEST II CHARM FIELD TEST BETA-LACTAMS (P) • • Penicillin BT ● ● ■ Penicillin G. (benzylpenicillin) (benzathine) (potassium) (procaine) (sodium) (benethamine) (calcium) Penicillin O Penicillin S Penicillin N ● ◆ ■ Methicillin • • INafcillin Ticarcillin ♦ ■ Penicillin V. (benzathine) (hydrabamine) (potassium) ● ◆ ■ Oxacillin ♦ ■ Cloxacillin (benzathine) ♦ ■ Dicloxacillin Flucloxacillin Ampicillin (trihydrate) Amoxicillin (trihydrate) Piperacillin • • Hetacillin ● ◆ ■ Carbenicillin Cephalothin (Cephaloglycin) • • E Cephapirin • • Cephapirin Benzathine, ● ◆ ■ Cephradine ● ◆ ■ Cephacetrile

• • Cephaloridine ● ◆ ■ Cefazolin Cefoxitin ● ◆ ■ Cefaclor ● ◆ ■ Cefadroxil ● ◆ ■ Cefamandole • • E Cefatrizine ● ◆ ■ Cefazedone ● ♦ ■ Cafmenoxime ● ◆ ■ Cefmetazole ● ◆ ■ Cefonicid ● ♦ ■ Cefoperazone • • E Ceforanide ● ◆ ■ Cefotaxime ● ◆ ■ Cefotetan • • E Cefotiam ● ◆ ■ Cefroxadine • • Cefsulodin ● ♦ ■ Ceftazidime ● ◆ ■ Ceftezole ● ◆ ■ Ceftizoxime ● ◆ ■ Ceftriaxone ● ◆ ■ Cephalosporin C Cephamycin A Cephamycin B • • Cephamycin C Cephapirin Sodium ● ♦ ■ Cephradine **TETRACYCLINES (T)** Tetracycline Choritetracycline Oxytetracycline Demeclocycline Methacycline Doxycycline Minocycline AMINOGLYCOSIDES (ST) Dihydrostreptomycin Streptomycin sulfate Neomycin Kanamycin Amikacin

• • Cephalexin

MACROLIDES (E) Troleandomycin Erythromycin **Erythromycin Stearate** Erythromycin Estolate Erythromycin Gluceptate Erythromycin Lactobionate **Erythromycin Phosphate** Spiramycin Erythromycin Thiocynate Oleandomycin Tylosin ♦ ■ Lincomycin ♦ ■ Clindamycin SULFONAMIDES(SM) Sulfamethazine Sulfadimethoxine ◆ ■ Sulfabromomethazine Sulfadimthoxine Sulfamethoxypyridazine Hydrochlorothiazide Chlorothiazide Furosemide Trichloromethiazide Dexamethasone Sulfasuxidine Dapsone P-Áminosalicyclic acid Trisulfapyrimidine Sulfamethoxazole Phthalylsulfathiazole ◆ ■ Sulfachloropyidizine ♦ ■ Sulfanitran Sulfaquinoxaline Sulfathiazole Sulfomyxin Thiabendaxole NOVOBIOCIN (N)

● ◆ ■ CHLORAMPHENICOL (C)

